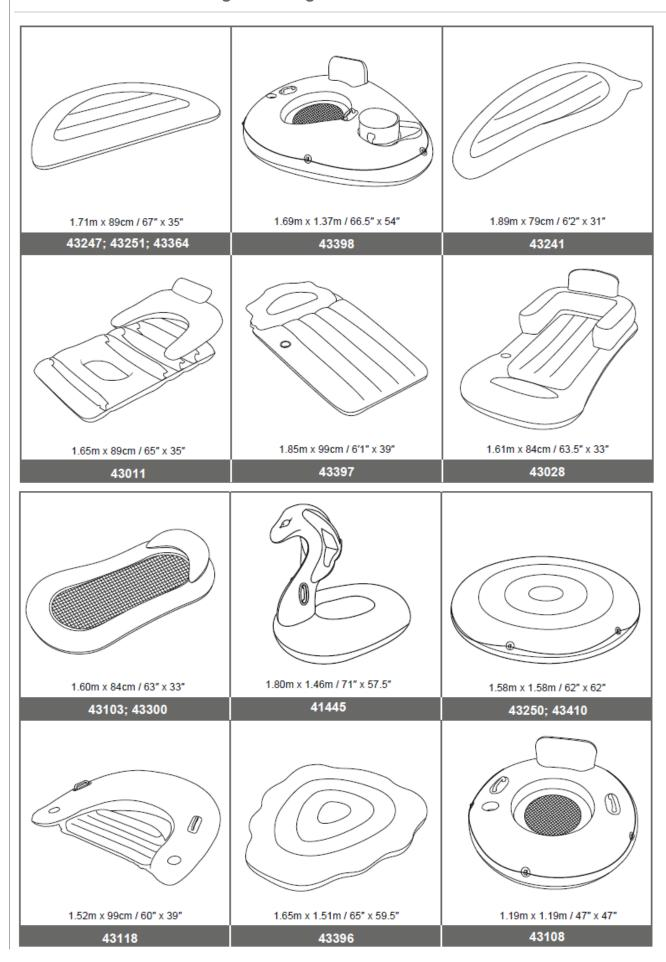
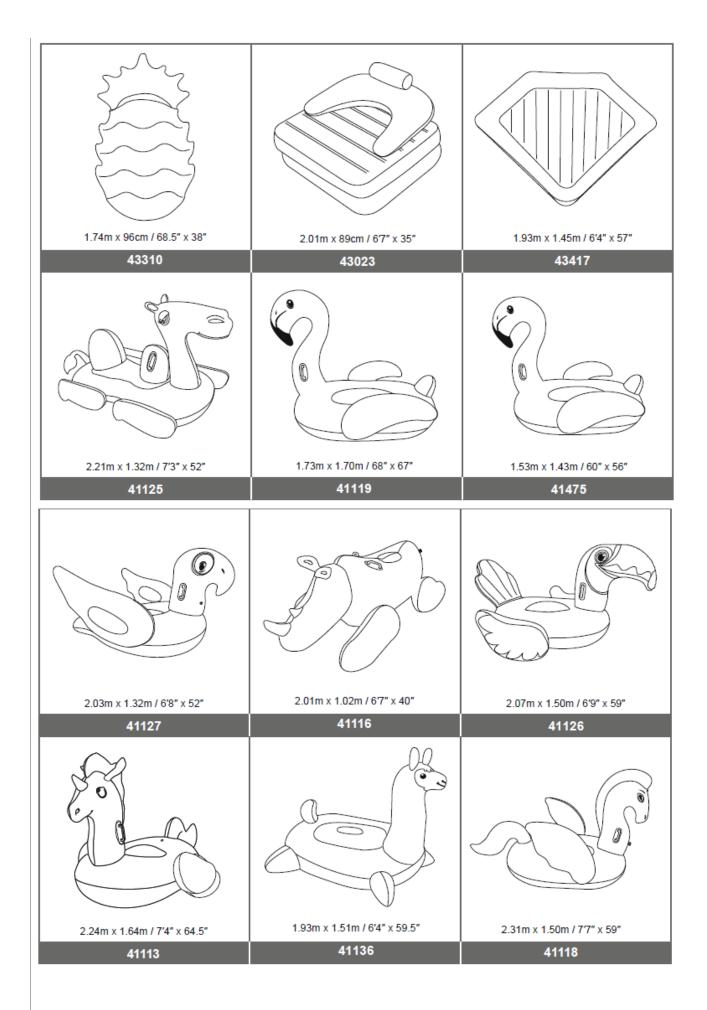
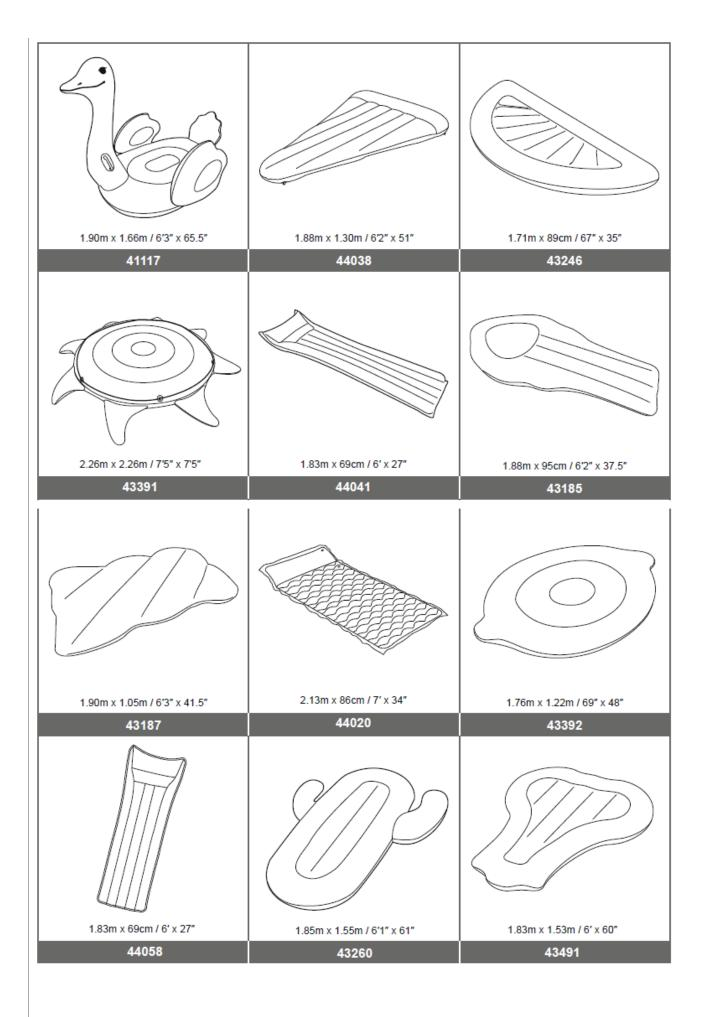
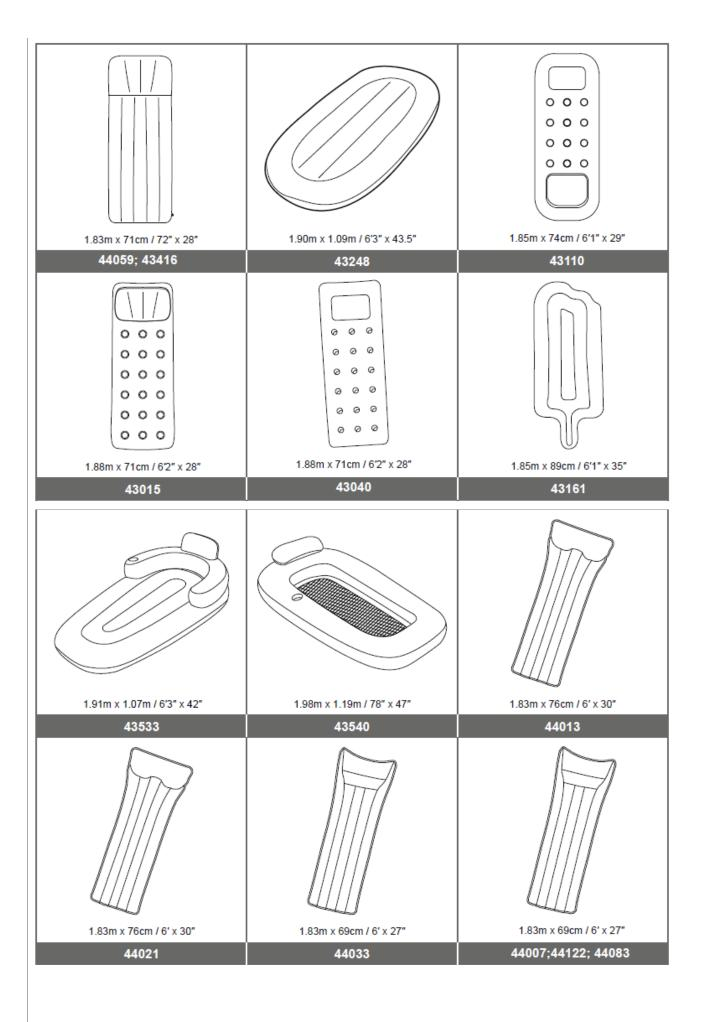
2023M-00297

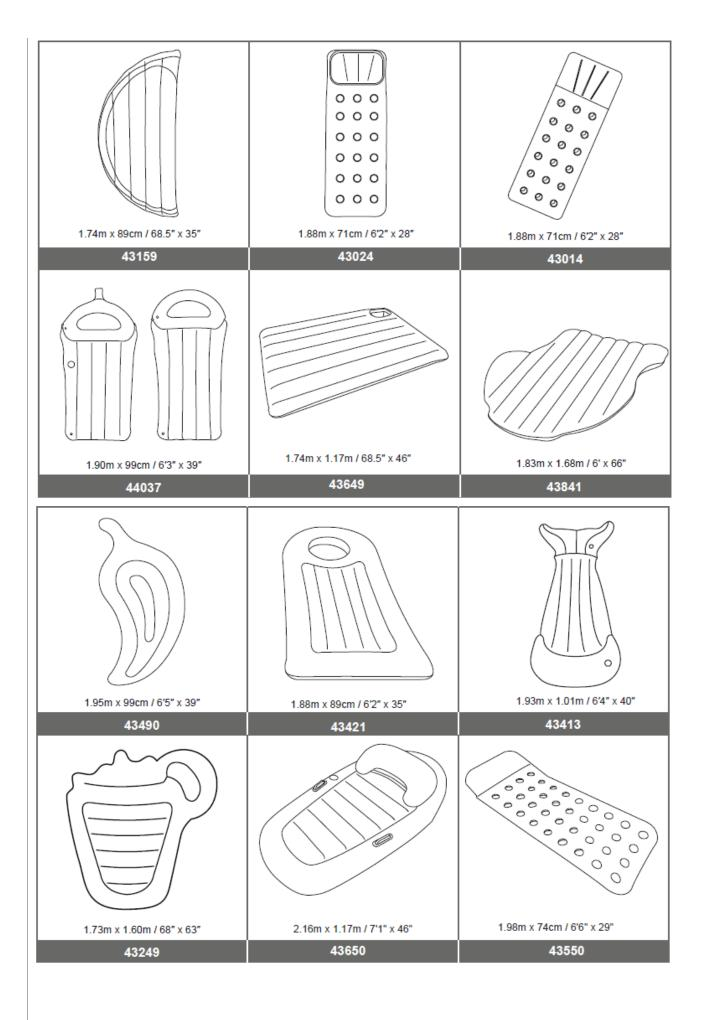
Single Floating Mat / Tube / Ride-On Manual

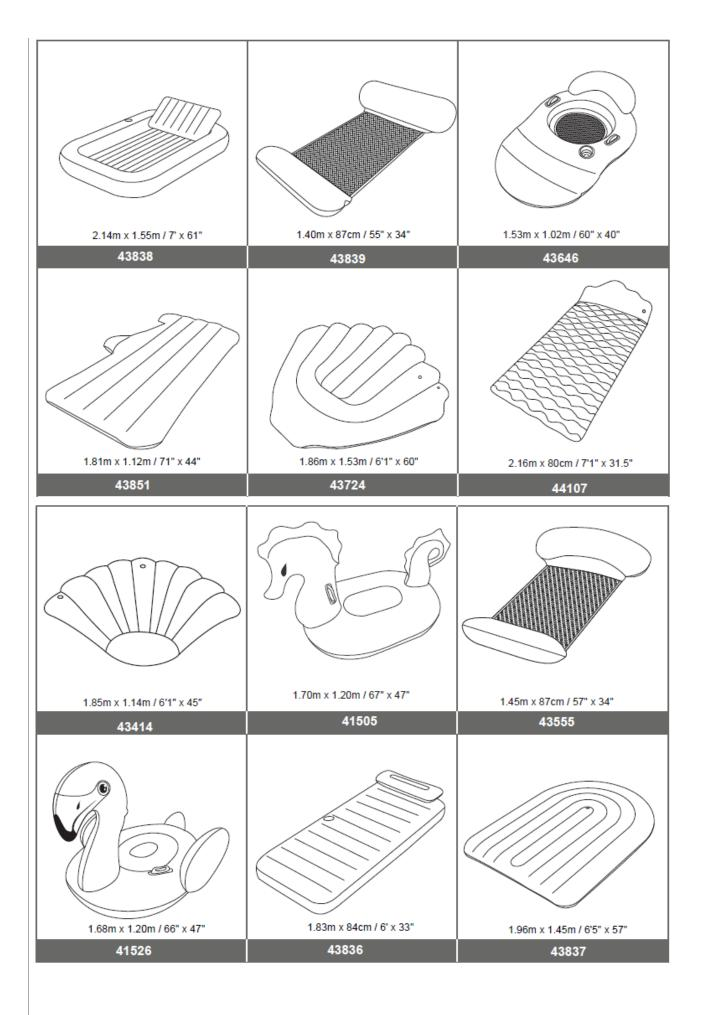


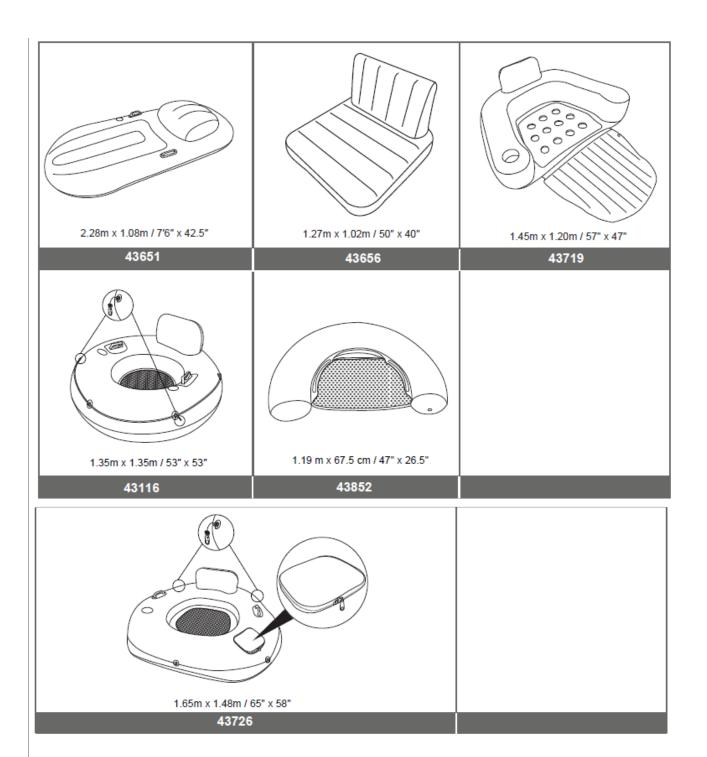




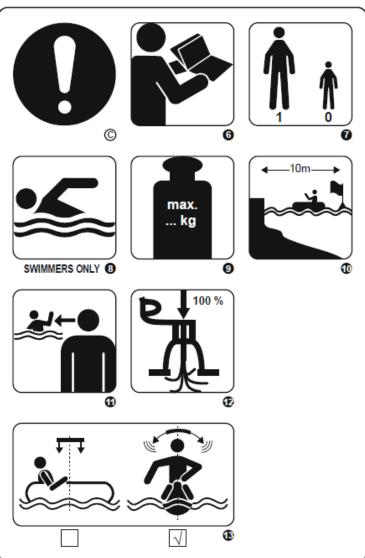












- A. WARNING
- B. PROHIBITION
- C. MANDATORY
- 1. NO PROTECTION AGAINST DROWNING
- 2. DESIGN WORKING PRESSURE: 0.03 BAR
- 3. DO NOT USE IN OFFSHORE WIND
- 4. DO NOT USE IN OFFSHORE CURRENT
- 5. NOT FOR CHILDREN 14 YEARS OF AGE AND BELOW, APPLY ONLY TO CHILDREN ABOVE 14 YEARS OF AGE
- 6. READ INSTRUCTIONS FIRST
- 7. NUMBER OF USERS, 1 ADULT
- 8. SWIMMERS ONLY
- 9. MAXIMUM LOAD CAPACITY ... KG
- 10. SAFE DISTANCE TO SHORE 10M
- 11. ALWAYS SUPERVISE CHILDREN IN WATER
- 12. FULLY INFLATE ALL AIR CHAMBERS
- 13. **DEVICE REQUIRES BALANCING**

For detailed information please refer to the following table:

								Symbol No.								
Item No.	A B C	1	2	3	4	5	6	7	8	9	10	11	12	13		

4354	$\sqrt{}$	$\sqrt{}$	√	√	√	√	√	$\sqrt{}$	√	90	√	√	√	
0;														
4339														
8;														
4349														
1;														
4408														
3;														
4301														
1;														
4112														
6;														
4113														
6;														
4147														
5;														
4311														
8;														
4341														
3;														
4341														
4;														
4364														
6;														
4365														
1;														
4365														
6;														
4324														
1;														
4324														
7;														
4325														
1;														
4336														
4;														
4339														
7;														
4325														
0;														
4330														
0;														
4339														
6;														
4144														
5;														
4341														
7;														
4112														
5;														
41116														
;														
4112														
7;														
41118														
;														
41119														
;														
41117														

. ,								
4403								
8;								
4324								
6;								
4318								
5;								
4318								
7;								
4339								
2;								
4339								
1;								
4404								
1;								
4324								
8;								
4364								
9;								
4324								
9;								
4326								
0;								
4405								
8;								
4405								
9;								
4341								
6;								
4311								
0;								
4315								
9;								
4403								
7;								
4365								
0;								
4331								
0;								
4342								
1;								
4349								
0;								
4302								
4;								
4341								
0;								
4301								
4;								
4302								
3;								
4355								
5;								
4302								
8;								
4304								
0;								
4310								
3;								
-,								
			•	-	-		-	10 / 13

7; 4401 3; 4403 3; 4301 5														
4371 9; 4355 0; 4402 1; 4410 7; 4150 5; 4152 6; 4385 1; 4402 0; 4353 3; 41113 ; 4383 6; 4316 1; 4383 7; 4383 9; 4310 8; 4372 4; 4385 2	1	V	V	V	~	V	V	V	V	100	1	1	V	V
4311 6	V	√	V	√	V	V	V	V	V	150	1	V	V	V
4372 6	V	V	V	V	√	V	V	V	V	225	V	√	V	V

MARNING

Non-compliance with these operating instructions may expose you to serious danger.

• ATTENTION! NO PROTECTION AGAINST DROWNING!

- SWIMMERS ONLY!
- Evenly distribute loads when use the product. Tipping and drowning may occur with uneven distribution of loads.

TECHNICAL SAFETY INSTRUCTIONS

Read the manual and follow the instructions. For your own safety, always heed the advice and warnings in these instructions.

Only use the product in the places and conditions for which it is intended.

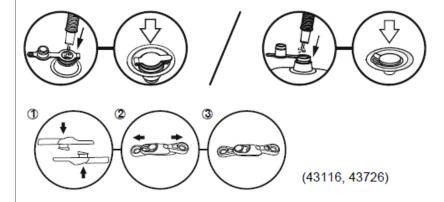
- · Passenger numbers and load weight shall by no means exceed passenger number and maximum weight capacity in the specifications.
- This product should not be used as life saving device.
- · Before every use, carefully inspect all product components, to ensure everything is in good condition and tightly secured.
- · Be careful when landing on the ground. Sharp or rough objects (such as rocks, cement, shells, glass, etc.) may puncture the product.

NOTE: Drawing for illustration purposes only. May not reflect actual product. Not to scale.

INFLATION AND ASSEMBLY

- Before using the product, carefully check if there are any leaks or broken parts. Open valve and inflate with the air pump (not include) to design working pressure on the product.
- · Fill the air chambers until most of the wrinkles are gone and it feels firm to touch but NOT hard.
- Do not over-inflate the product. Do not use an air compressor or high-pressure pump.
- . Under and over-inflation of the product will result in safety hazards. It is better to check the pressure of the product each time before using.
- Be sure to close and press in the safety valves after inflation.
 - NOTE: Never stand on or rest objects on the product during inflation. Always check product for leaks before use.
- Thread the rope through the grommets around the outside of the island one by one. (Only for product with rope)

NOTE: Tighten rope for a tight fit around product or loosely tie for loose fit for flexible grip.



DEFLATION

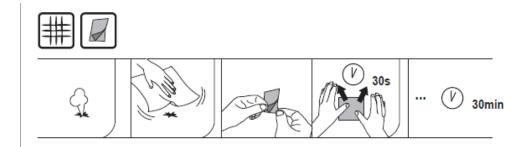






MAINTENANCE AND STORAGE

- 1. After use, use a damp cloth to gently clean all surfaces.
 - NOTE: Never use solvents or other chemicals that may damage the product.
- 2. Store in a dry place, with a temperature higher than 15°C/59°F, out of reach of children.



Please use this float by placing the side marked with a printed warning up, while facing the other side toward the water.