SPECIFICATION SHEET



SCETADW

EL. HEIGHT ADJUSTABLE SYSTEM FOR WALL MOUNTING

Factory:

Conen Produkte GmbH & Co. KG Conenstr. 4 54497 Morbach-Gonzerath Germany

International sales department:

 Mr. Luc van der Sterren

 Office:
 +49 65 33 75 311

 Cell:
 +31 612 495 098

 Email:
 Luc@conenmounts.com

 Mr. Arnaud Gielen

 Office:
 +49 6533 75 310

 Cell:
 +49 172 655 84 61

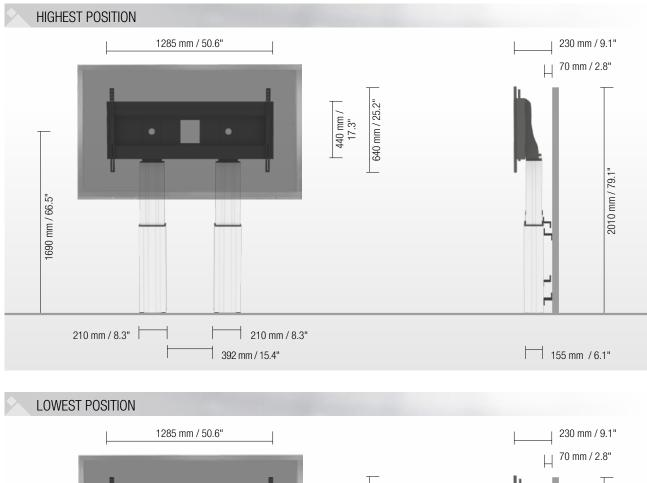
 Email:
 Arnaud@conenmounts.com

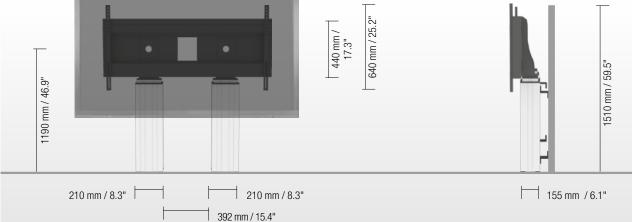


CONEN is not responsible for printing errors. CONEN reserves the right to change or modify pricing and products specifications with or without prior notification. Illustrations may not be exactly as shown. No part may be reproduced by any means without prior authorization of Conen. All rights reserved. 2017°

PRRODUCT FEATURES

- 2 electrical height adjustable columns, natural anodized
- 500 mm / 19.7" height adjustment
- System suitable for wall mounting on massive walls, wall clearance by default 70 mm / 2.8", 4 leveling feet
- XL-display mount for use with 70" 120" display
- VESA 300 x 200 up to 1200 x 600
- Maximum load approximately 250 kg / 551.2 lbs
- Incl. wall brackets (70 mm / 2.8")





CONEN is not responsible for printing errors. CONEN reserves the right to change or modify pricing and products specifications with or without prior notification. Illustrations may not be exactly as shown. No part may be reproduced by any means without prior authorization of Conen. All rights reserved. 2017°

DETAIL VIEWS



Pull & release locking brackets for easier mounting of display

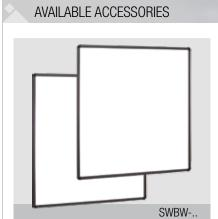




Leveling feet



Wired remote control



2 whiteboard side wings



Side shelf



Lockable mini PC bracket



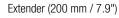
Video conference camera top shelf



Foot remote control



Display securing padlock



CCE-EXT20

SIZE INDEX & PACKING UNITS

SIZE INDEX									
Middle of display: 1190 – 1690 mm / 46.9 – 66.5*					E		G		
Department		indergarten		Primary school		Adults Secondary school			
0.11									
Silhouette	A	В		U	E		G		
Age (years)	2-3	3 – 4	4 – 7	6 – 11	11 – 14	13 – 16	from 16		
Body size (mm / ")	930 – 980 37 – 38.6	1080 – 1210 42.5 – 47.6	1190 – 1420 46.9 – 56	1330 – 1590 52.4 – 62.6	1460 – 1765 57.5 – 69.5	1590 – 1880 62.6 – 74	1740 – 2070 68.5 – 81.5		
Color									

PACKING UNITS

ltem no.	Description	Packing dimensions (mm / ")	Net weight (kg / lbs)	Gross weight (kg / lbs)
CCE70-WD	2 x electrical height adjustable column, 500 mm / 19.7" height adjustment, L = 900 mm / 35.4"	2 x 1180 x 270 x 200 / 46.5 x 10.6 x 7.9	2 x 21 / 46.3	2 x 23,1 / 50.9
AFSCETAND	XL-display mount	1295 x 160 x 450 / 51 x 6.3 x 17.7	15 / 33.1	18 / 39.7
Total weight		57 / 125.7	64,2 / 141.5	

CONEN is not responsible for printing errors. CONEN reserves the right to change or modify pricing and products specifications with or without prior notification. Illustrations may not be exactly as shown. No part may be reproduced by any means without prior authorization of Conen. All rights reserved. 2017°