
HP ProDesk 600 G4 Desktop Mini Business PC



- 1. USB 3.1 Gen 2 Type-C[™] port (10 Gbits/s data speed)
- 2. USB 3.1 Gen 2 port (10 Gbits/s data speed)
- 3. USB 3.1 Gen 1 fast charging port (5 Gbits/s data speed)
- 4. Headphone Jack

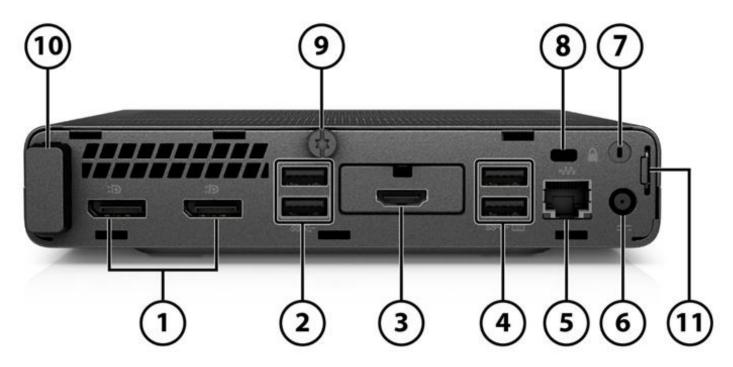
- 5. Universal Audio Jack with CTIA headset support
- 6. Hard drive activity light
- 7. Dual-state power button

Not Shown

(3) M.2 (1 as M.2 2230 socket for WLAN/BT and 2 as M.2 2280/2230 socket for storage)

(1) 2.5" internal storage drive bay

HP ProDesk 600 G4 Desktop Mini Business PC

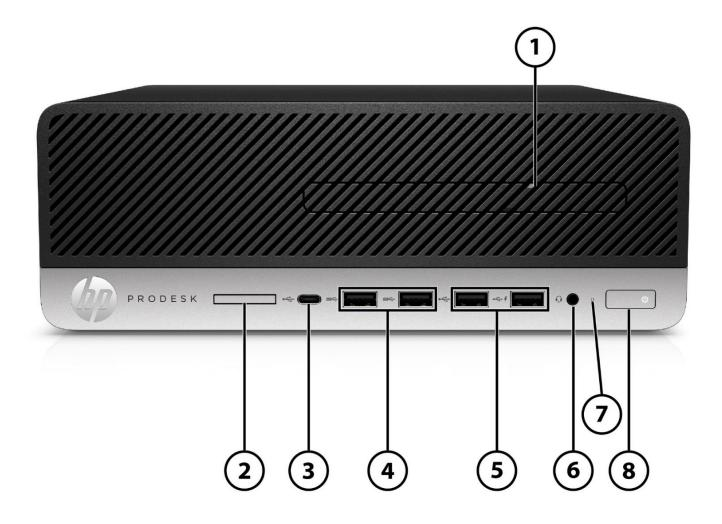


- 1. (2) Dual-Mode DisplayPort™ 1.2 (DP++)
- 2. (2) USB 3.1 Gen 2 port (10 Gbits/s data speed)
- 3. Configurable I/O Port (Choice of DisplayPort™ 1.2, HDMI™ 2.0, VGA, USB Type-C™ with Display Output or Serial)
- 4. (2) USB 3.1 Gen 1 port (5 Gbits/s data speed) (Supporting wake from 10. S4/S5 with keyboard/mouse connected and enabled in BIOS)
- 5. RJ45 network connector
- 6. Power connector

- 7. External WLAN antenna opening¹
- 8. Cable lock slot
- 9. Cover release thumbscrew
 - Internal WLAN antenna cover
- 11. Padlock loop

1. Must be configured at time of purchase

HP ProDesk 600 G4 Small Form Factor Business PC



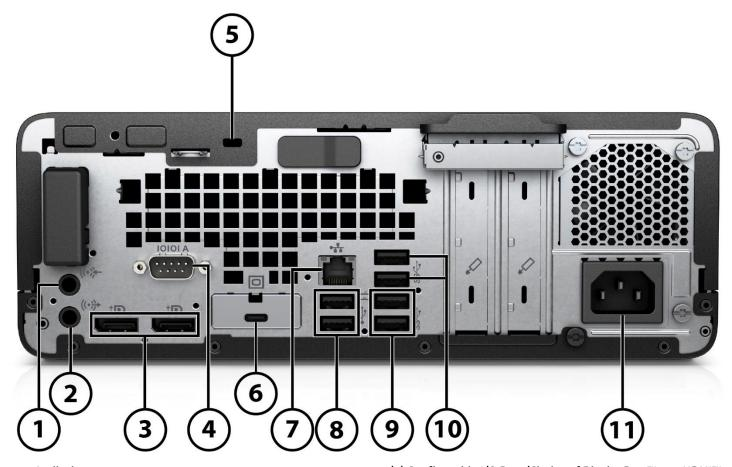
- 1. Slim optical drive (optional)
- 2. SD card 4.0 reader (optional)
- 3. (1) USB 3.1 Gen 2 Type-C[™] port (10 Gbits/s data speed)
- 4. (2) USB 3.1 Gen 2 port (10 Gbits/s data speed)
- 5. (1) USB 2.0 port and (1) USB 2.0 port (supports fast charging)

Not Shown

- (1) PCI Express x16
- (1) PCI Express x4
- (2) M.2 (1 as M.2 2230 socket for WLAN/BT and 1 as M.2 2280/2230 socket for storage)

- 6. Universal Audio Jack with CTIA headset support
- 7. Hard drive activity light
- 8. Dual-state power button

HP ProDesk 600 G4 Small Form Factor Business PC



- 1. Audio-in connector
- 2. Audio-out connector
- 3. (2) Dual-Mode DisplayPort™ 1.2 (DP++)
- 4. (1) Serial port (optional)
- 5. Cable lock slot

Not Shown

Port

Optional PS/2 & serial port card (connected with PCA via flyer cable)

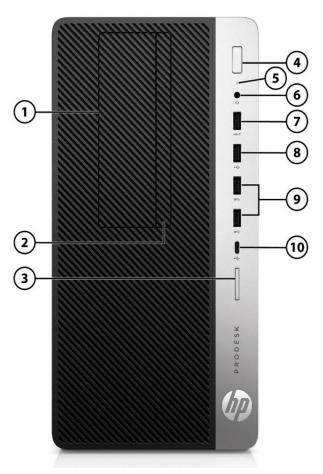
- 6. (1) Configurable I/O Port (Choice of DisplayPort™ 1.2, HDMI™ 2.0, VGA, USB Type-C™ with Display Output)
- 7. RJ-45 (network) jack
- 8. (2) USB2.0 ports supporting wakening from S4/S5 with keyboard/mouse connected)
- 9. (2) USB 3.1 Gen 2 port (10 Gbits/s data speed)
- 10. (2) USB 3.1 Gen 1 port (5 Gbits/s data speed)
- 11. Power cord connector

Bay

- (1) 9.5mm internal optical drive bay
- (1) 3.5" internal storage drive bay or (2) 2.5" internal storage drive bays



HP ProDesk 600 G4 Microtower Business PC



- 1. 5.25-inch drive bay (behind bezel)
- 2. Slim optical drive (optional)
- 3. SD card 4.0 reader (optional)
- 4. Dual-state power button
- 5. Hard drive activity light
- 6. Universal Audio Jack with CTIA headset support


Not Shown

- (2) PCI Express x16 (one wired as an x4)
- (2) PCI Express x11
- (2) M.2 (1 as M.2 2230 socket for WLAN/BT and 1 as M.2 2280/2230 socket for storage)
- 1. On certain models, it would be (1) PCI Express x1 and (1) PCI x1

- 7. (1) USB 2.0 port (supports fast charging)
- 8. (1) USB 2.0 port
- 9. (2) USB 3.1 Gen 2 port (10 Gbits/s data speed)
- 10. (1) USB 3.1 Gen 2 Type-C[™] port (10 Gbits/s data speed)

Standard Features and Configurable Components (availability may vary by country)

HP ProDesk 600 G4 Microtower Business PC



- 1. Audio-out connector
- 2. (2) Dual-Mode DisplayPort™ 1.2 (DP++)
- 3. (1) Configurable I/O Port (Choice of DisplayPort™ 1.2, HDMI™ 2.0, VGA, USB Type-C™ with Display Output)
- 4. (2) USB2.0 ports
- 5. (2) USB 3.1 Gen 2 port (10 Gbits/s data speed

Not Shown

Port

Optional PS/2 & serial port card (connected with PCA via flyer cable)

- 6. (2) USB 3.1 Gen 1 port (5 Gbits/s data speed, and supporting wakening from S4/S5 with keyboard/mouse connected)
- 7. Cable lock slot
- 8. RJ-45 (network) jack
- 9. (1) Serial port (optional)
- 10. Power cord connector
- 11z. Audio-in connector

Bay

- (1) 5.25" internal half-height drive bay or (2) 2.5" internal storage drive bays
- (1) 3.5" internal storage drive bay
- (1) 9.5mm internal optical drive bay

Standard Features and Configurable Components (availability may vary by country)

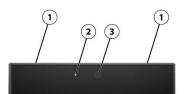
HP ProOne 600 G4 21.5" All-in-One Business PC (Touch & Non-Touch)



Pull-up webcam (optional) 1.

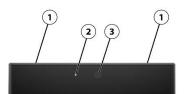
Speakers (optional) 2.

HD webcam (optional)



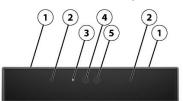
- 1. **Dual microphones**
- 2. Webcam light
- HD webcam 3.

FHD webcam (optional)



- **Dual microphones**
- 2. Webcam light
- FHD webcam 3.

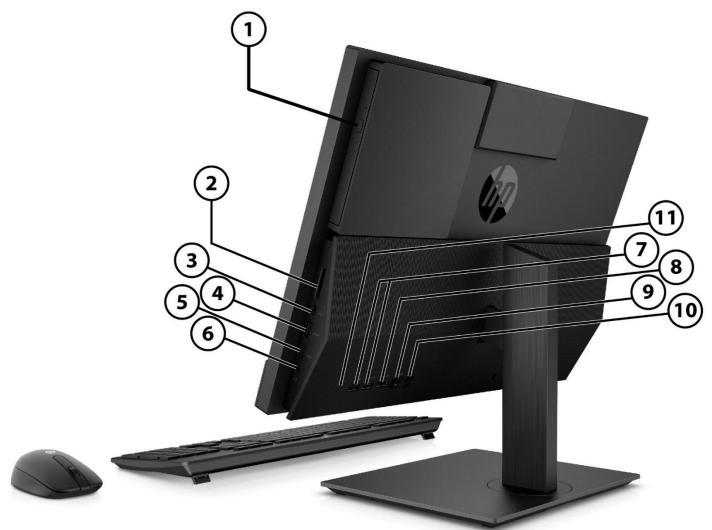
FHD webcam with Infrared (IR) sensors (optional)



- **Dual microphones**
- IR light
- Webcam light 3.
- 4. IR webcam
- FHD webcam 5.

Standard Features and Configurable Components (availability may vary by country)

HP ProOne 600 G4 21.5" All-in-One Business PC (Touch & Non-Touch)



- 1. Optical disc drive (optional)
- 2. SD media card reader
- 3. USB 2.0 Type-C[™] port¹
- 4. USB 3.1 Gen 1 charging port (5 Gbits/s data speed)¹
- 5. USB 3.1 Gen 1 port (5 Gbits/s data speed)¹
- 6. Universal Audio Jack with CTIA headset support

- 7. (2) USB 3.1 Gen 1 port (5 Gbits/s data speed)
- 8. Dual-Mode DisplayPort™ 1.2 (DP++)
- 9. RJ45 network connector
- 10. Power connector
- 11. Configurable I/O Port (Choice of DisplayPort™ 1.2, HDMI™ 2.0 or Serial)

1. Upgradeable to USB 3.1 Gen 2 port (10 Gbits/s data speed) if configured with additional video port and/or Intel® vPro™

Standard Features and Configurable Components (availability may vary by country)

AT A GLANCE

- Choice of four form factors: Microtower, Small Form Factor, Desktop Mini, and All-in-One
- HP developed and engineered UEFI BIOS supporting security, manageability and software image stability
- Latest Intel® 300 Series chipsets supporting latest Intel® 8 Generation Core™ processors¹, featuring integrated Intel® UHD Graphics and optional Intel® vPro™ Technology (vPro™ is optional and requires factory configuration, available with Core i5 and Core i7 processors only)⁴
- Processor support up to 65W for MT/SFF/AiO and up to 35W for Desktop Mini
- Intel® Optane memory available as optional feature
- Choice of Windows 10 Professional, Windows 10 Home, and FreeDOS 2.0
- Integrated 10/100/1000 Ethernet Controller, with optional 802.11ac Wi-Fi and/or Bluetooth® 5.0
- Up to 64 GB of DDR4 Synchronous Dynamic Random Access Memory (SDRAM) on MT and SFF, and up to 32 GB on DM and AiO
- Support for up to three video outputs via two standard video connectors and an optional third video port connector which provides the following choices: DisplayPort™ 1.2, HDMI™ 2.0, VGA, or USB Type-C™ with Display Output on MT/SFF/DM
- Multiple data drives setup in a RAID array is optional and requires product to be configured with vPro™ at purchase on MT/SFF/DM
- Optional Serial port available on all form factors
- Optimized chassis design for SFF enabling dual 2.5" internal storage drives
- Configurable 400W PSU with VR ready² discrete graphics on MT
- New stylish micro-edge display bezel on All-in-One
- Trusted Platform Module (TPM) 2.0³
- HP SureStart Gen4
- HP BIOSphere Gen4
- HP Client Security Manager Gen4
- HP Sure Click
- HP Manageability Integration Kit Gen2
- HP Image Assistant Gen3
- HP Support Assistant
- High efficiency energy saving power supply
- ENERGY STAR® certified. EPEAT® Gold registered where applicable/supported. Registration may vary by country. See http://www.epeat.net for registration status by country. Search keyword generator on HP's 3rd party option store for solar generator accessories at http://www.hp.com/go/options
- Optimized for Skype® for Business for All-in-One
- PC chassis and all internal components and modules are manufactured with low halogen content⁴
- Low halogen⁴
- Dust filter available for MT/SFF/DM
- Protected by HP Services, including limited warranties up to 3-3-3 (terms and conditions vary by country; certain restrictions and exclusions apply); Care Packs available with up to 5 years Next Business Day Onsite Hardware Support
- 1. Multi core is designed to improve performance of certain software products. Not all customers or software applications will necessarily benefit from use of this technology. Performance and clock frequency will vary depending on application workload and your hardware and software configurations. Intel's numbering, branding and/or naming is not a measurement of higher performance
- 2. VR-ready as optional feature, requires specific configuration for support
- 3. In some scenarios, machines pre-configured with Windows OS might ship with TPM turned off
- 4 External power supplies, power cords, cables and peripherals are not low halogen. Service parts obtained after purchase may not be low halogen.
- 5. Some functionality of vPro technology, such as Intel Active management technology and Intel Virtualization technology, requires additional 3rd party software in order to run. Availability of future "virtual appliances" applications for Intel vPro technology is dependent on 3rd party software providers. Compatibility of this generation of Intel vPro technology-based hardware with with future "virtual appliances" is yet to be determined.

NOTE: See important legal disclosures for all listed specs in their respective features sections.



Standard Features and Configurable Components (availability may vary by country)

PRODUCT NAME

HP ProDesk 600 G4 Desktop Mini Business PC HP ProDesk 600 G4 Small Form Factor Business PC HP ProDesk 600 G4 Microtower Business PC HP ProOne 600 G4 21.5-inch All-in-One Business PC

OPERATING SYSTEM

Preinstalled Windows® 10 Pro 64¹

Windows® 10 Pro 64 (National Academic License)1,2

Windows® 10 Home 641

Windows® 10 Home Single Language 641

FreeDos 2.0

- 1. Not all features are available in all editions or versions of Windows. Systems may require upgraded and/or separately purchased hardware, drivers, software or BIOS update to take full advantage of Windows functionality. Windows 10 is automatically updated, which is always enabled. ISP fees may apply and additional requirements may apply over time for updates. See http://www.windows.com/.
- 2. Some devices for academic use will automatically be updated to Windows 10 Pro Education with the Windows 10 Anniversary Update. Features vary; see https://aka.ms/ProEducation for Windows 10 Pro Education feature information.

NOTE: Your product does not support Windows 8 or Windows 7. In accordance with Microsoft's support policy, HP does not support the Windows® 8 or Windows 7 operating system on products configured with Intel and AMD 7th generation and forward processors or provide any Windows® 8 or Windows 7 drivers on http://www.support.hp.com

CHIPSET

	<u>DM</u>	<u>SFF</u>	<u>MT</u>	<u>AiO</u>
Intel® Q370	Х	Х	X	X



Standard Features and Configurable Components (availability may vary by country)

PROCESSORS

Intel® 8th Generation Core™ Processors	<u>DM</u>	<u>SFF</u>	<u>MT</u>	<u>AiO</u>
Intel® Core™ i7 8700 Processor ^{1,} 65W 3.2 GHz base frequency Up to 4.6 GHz max. turbo frequency with Intel® Turbo Boost		х	Х	х
Technology³ 12 MB cache, 6 cores, 12 threads Intel® UHD Graphics 630 Supports DDR4 memory up to 2666 MT/s data rate Supports Intel® vPro™ Technology and Intel® Stable Image Platform Program (SIPP)⁴				
Intel® Core™ i7+ 8700 Processor (Core i7 and Intel® Optane™)¹.² 65W 3.2 GHz base frequency Up to 4.6 GHz max. turbo frequency with Intel® Turbo Boost Technology³ 12 MB cache, 6 cores, 12 threads Intel® UHD Graphics 630 Supports DDR4 memory up to 2666 MT/s data rateSupports Intel® vPro™ Technology and Intel® Stable Image Platform Program (SIPP)⁴		х	х	X
Intel® Core™ i7 8700T Processor¹ 35W 2.4 GHz base frequency Up to 4.0 GHz max. turbo frequency with Intel® Turbo Boost Technology³ 12 MB cache, 6 cores, 12 threads Intel® UHD Graphics 630 Supports DDR4 memory up to 2666 MT/s data rate Supports Intel® vPro™ Technology and Intel® Stable Image Platform Program (SIPP)⁴	X			X
Intel® Core™ i7+ 8700T Processor (Core i7 and Intel® Optane™)¹.² 35W 2.4 GHz base frequency Up to 4.0 GHz max. turbo frequency with Intel® Turbo Boost Technology³ 12 MB cache, 6 cores, 12 threads Intel® UHD Graphics 630 Supports DDR4 memory up to 2666 MT/s data rate Supports Intel® vPro™ Technology and Intel® Stable Image Platform Program (SIPP) ⁴	X			X
Intel® Core™ i5 8600 Processor¹ 65W 3.1 GHz base frequency Up to 4.3 GHz max. turbo frequency with Intel® Turbo Boost Technology³ 9 MB cache, 6 cores, 6 threads Intel® UHD Graphics 630 Supports DDR4 memory up to 2666 MT/s data rate Supports Intel® vPro™ Technology and Intel® Stable Image Platform Program (SIPP) ⁴		X	X	X



	<u>DM</u>	<u>SFF</u>	<u>MT</u>	<u>AiO</u>
Intel® Core™ i5+ 8600 Processor (Core i5 and Intel® Optane™)¹,² 65W 3.1 GHz base frequency Up to 4.3 GHz max. turbo frequency with Intel® Turbo Boost Technology³ 9 MB cache, 6 cores, 6 threads Intel® UHD Graphics 630 Supports DDR4 memory up to 2666 MT/s data rate Supports Intel® vPro™ Technology and Intel® Stable Image Platform Program (SIPP)⁴		Х	X	X
Intel® Core™ i5 8600T Processor¹ 35W 2.3 GHz base frequency Up to 3.7 GHz max. turbo frequency with Intel® Turbo Boost Technology³ 9 MB cache, 6 cores, 6 threads Intel® UHD Graphics 630 Supports DDR4 memory up to 2666 MT/s data rate Supports Intel® vPro™ Technology and Intel® Stable Image Platform Program (SIPP) ⁴	Х			X
Intel® Core™ i5+ 8600T Processor (Core i5 and Intel® Optane™)¹,² 35W 2.3 GHz base frequency Up to 3.7 GHz max. turbo frequency with Intel® Turbo Boost Technology³ 9 MB cache, 6 cores, 6 threads Intel® UHD Graphics 630 Supports DDR4 memory up to 2666 MT/s data rate Supports Intel® vPro™ Technology and Intel® Stable Image Platform Program (SIPP)⁴	X			X
Intel® Core™ i5 8500 Processor¹ 65W 3.0 GHz base frequency Up to 4.1 GHz max. turbo frequency with Intel® Turbo Boost Technology³ 9 MB cache, 6 cores, 6 threads Intel® UHD Graphics 630 Supports DDR4 memory up to 2666 MT/s data rate Supports Intel® vPro™ Technology and Intel® Stable Image Platform Program (SIPP) ⁴		Х	X	X
Intel® Core™ i5+ 8500 Processor (Core i5 and Intel® Optane™)¹,² 65W 3.0 GHz base frequency Up to 4.1 GHz max. turbo frequency with Intel® Turbo Boost Technology³ 9 MB cache, 6 cores, 6 threads Intel® UHD Graphics 630 Supports DDR4 memory up to 2666 MT/s data rate Supports Intel® vPro™ Technology and Intel® Stable Image Platform Program (SIPP)⁴		Х	X	X



	<u>DM</u>	<u>SFF</u>	<u>MT</u>	<u>AiO</u>
Intel® Core™ i5 8500T Processor¹ 35W 2.1 GHz base frequency Up to 3.5 GHz max. turbo frequency with Intel® Turbo Boost Technology³ 9 MB cache, 6 cores, 6 threads Intel® UHD Graphics 630 Supports DDR4 memory up to 2666 MT/s data rate Supports Intel® vPro™ Technology and Intel® Stable Image Platform Program (SIPP)⁴	Х			X
Intel® Core™ i5+ 8500T Processor (Core i5 and Intel® Optane™)¹,² 35W 2.1 GHz base frequency Up to 3.5 GHz max. turbo frequency with Intel® Turbo Boost Technology³ 9 MB cache, 6 cores, 6 threads Intel® UHD Graphics 630 Supports DDR4 memory up to 2666 MT/s data rate Supports Intel® vPro™ Technology and Intel® Stable Image Platform Program (SIPP) ⁴	Х			X
Intel® Core™ i3 8300 Processor 62W 3.7 GHz base frequency 8 MB cache, 4 cores, 4 threads Intel® UHD Graphics 630 Supports DDR4 memory up to 2400 MT/s data rate		X	Х	Х
Intel® Core™ i3 8300T Processor 35W 3.2 GHz base frequency 8 MB cache, 4 cores, 4 threads Intel® UHD Graphics 630 Supports DDR4 memory up to 2400 MT/s data rate	Х			X
Intel® Core™ i3 8100 Processor 65W 3.6 GHz base frequency 6 MB cache, 4 cores, 4 threads Intel® UHD Graphics 630 Supports DDR4 memory up to 2400 MT/s data rate		X	X	X
Intel® Core™ i3 8100T Processor 35W 3.1 GHz base frequency 6 MB cache, 4 cores, 4 threads Intel® UHD Graphics 630 Supports DDR4 memory up to 2400 MT/s data rate	Х			X

Intel® 8th Generation Pentium® Processors	<u>DM</u>	<u>SFF</u>	<u>MT</u>	<u>AiO</u>
Intel® Pentium® Gold G5600 Processor 54W 3.9 GHz base frequency 4 MB cache, 2 cores, 4 threads Intel® UHD Graphics 630 Supports DDR4 memory up to 2400 MT/s data rate		X	X	X
Intel® Pentium® Gold G5500 Processor 54W 3.8 GHz base frequency 4 MB cache, 2 cores, 4 threads Intel® UHD Graphics 630 Supports DDR4 memory up to 2400 MT/s data rate		х	X	X
Intel® Pentium® Gold G5500T Processor 35W 3.2 GHz base frequency 4 MB cache, 2 cores, 4 threads Intel® UHD Graphics 630 Supports DDR4 memory up to 2400 MT/s data rate	Х			X
Intel® Pentium® Gold G5400 Processor 54W 3.7 GHz base frequency 4 MB cache, 2 cores, 4 threads Intel® UHD Graphics 610 Supports DDR4 memory up to 2400 MT/s data rate		Х	X	X
Intel® Pentium® Gold G5400T Processor 35W 3.1 GHz base frequency 4 MB cache, 2 cores, 4 threads Intel® UHD Graphics 610 Supports DDR4 memory up to 2400 MT/s data rate	Х			X



Standard Features and Configurable Components (availability may vary by country)

Intel® 8th Generation Celeron™ Processors	<u>DM</u>	<u>SFF</u>	<u>MT</u>	<u>AiO</u>
Intel® Celeron® G4900 Processor 54W 3.1 GHz base frequency 2 MB cache, 2 cores, 2 threads Intel® UHD Graphics 610 Supports DDR4 memory up to 2400 MT/s data rate		х	х	х
Intel® Celeron® G4900T Processor 35W 2.9 GHz base frequency 2 MB cache, 2 cores, 2 threads Intel® UHD Graphics 610 Supports DDR4 memory up to 2400 MT/s data rate	Х			X

^{1:} Multi-core is designed to improve performance of certain software products. Not all customers or software applications will necessarily benefit from use of this technology. Performance and clock frequency will vary depending on application workload and your hardware and software configurations. Intel's numbering, branding and/or naming is not a measurement of higher performance.

NOTE: S-Processor 6+2 DDR4 2666 MT/s 2 DPC UDIMM is supported when channel is populated with the same UDIMM part number



^{2.} Intel® Optane™ memory system acceleration does not replace or increase the DRAM in your system and requires configuration with an optional Intel® Core™ i(5 or 7)+ processor.

^{3.} Intel® Turbo Boost technology requires a PC with a processor with Intel Turbo Boost capability. Intel Turbo Boost performance varies depending on hardware, software and overall system configuration. See www.intel.com/technology/turboboost for more information.

^{4.} Some functionality of vPro technology, such as Intel Active management technology and Intel Virtualization technology, requires additional 3rd party software in order to run. Availability of future "virtual appliances" applications for Intel vPro technology is dependent on 3rd party software providers. Compatibility with future "virtual appliances" is yet to be determined

Standard Features and Configurable Components (availability may vary by country)

GRAPHICS

Integrated Graphics	<u>DM</u>	<u>SFF</u>	<u>MT</u>	<u>AiO</u>
Intel® UHD Graphics 630 (integrated on 8th gen Core i7/i5/i3 processors and Pentium® Gold G5600, G5500, G5500T)	X	X	X	X
Intel® UHD Graphics 610 (integrated on Pentium® Gold G5400, G5400T, Celeron® G4900, G4900T)	х	х	х	х

Optional Discrete Graphics Solutions	<u>DM</u>	<u>SFF</u>	<u>MT</u>	<u>AiO</u>
AMD® Radeon™ RX550 4GB FH 2DP+HDMI			X ¹	
AMD® Radeon™ RX580 4GB FH 3DP+HDMI			X ¹	
AMD® Radeon™ R7 430 2GB DP+VGA		X	X ¹	
AMD® Radeon™ R7 430 2GB 2DP		X	X ¹	
AMD® Radeon™ 530 with 2GB GDDR5				X
NVIDIA® GeForce® GTX1060 3GB FH DVI-D+HDMI+3DP			X ¹	
AMD® Radeon™ 530 with 2GB GDDR5 must be configured at purchase				

Adapters and Cables	<u>DM</u>	<u>SFF</u>	<u>MT</u>	<u>AiO</u>
HP DisplayPort™ Cable	X	X	X	Х
HP DisplayPort™ to DVI-D Adapter	X	X	Х	X
HP DisplayPort™ to HDMI True 4K Adapter	X	X	Х	X
HP DisplayPort™ to VGA Adapter	X	X	Х	X
HP USB-C™ to USB 3.0	X	X	X	X
HP USB to Serial Port Adapter	X	X	Х	X
HP Type-C to DisplayPort Adapter		Х	X	

^{1.} The MT can support a single graphics card up to 75W. When configured with dual graphics cards support is limited to 35W for each.

STORAGE

3.5 inch SATA Hard Disk Drives (HDD)	<u>DM</u>	<u>SFF</u>	<u>MT</u>	<u>AiO</u>
500 GB 7200RPM 3.5in SATA HDD		Х	X	
1 TB 7200RPM 3.5in SATA HDD		Х	X	
2 TB 7200RPM 3.5in SATA HDD		X	Х	
2 Finch CATA Hand Diele Duives (UDD)	DM	CFF	MT	A:O
2.5 inch SATA Hard Disk Drives (HDD)	<u>DM</u>	<u>SFF</u>	<u>MT</u>	<u>AiO</u>
500 GB 7200RPM 2.5in SATA HDD	Х	X	X	X

יווכוו או זא זא וומוע טוא טוועכי (ווטט)	<u> </u>	<u> </u>	<u> </u>	AIU
500 GB 7200RPM 2.5in SATA HDD	X	Х	X	X
1 TB 7200RPM 2.5in SATA HDD	X	X	X	X
2 TB 5400RPM 2.5in SATA HDD	X	X	X	X
500 GB 7200RPM 2.5in Self Encrypted OPAL2 SATA HDD	Х	Х	X	X
500 GB 7200RPM 2.5in Self Encrypted Federal Information Processing Standard SATA HDD	X	Х	Х	Х



Standard Features and Configurable Components (availability may vary by country)

2.5 inch SATA Solid State Hybrid Drives (SSHD)	<u>DM</u>	<u>SFF</u>	<u>MT</u>	<u>AiO</u>
500 GB 5400RPM 2.5in SATA SSHD	X	X	Х	X
1 TB 5400RPM 2.5in SATA SSHD	X	X	Х	X
2 TB 5400RPM 2.5in SATA SSHD	X		Х	X
2.5 inch Solid State Drives (SSD)	<u>DM</u>	<u>SFF</u>	<u>MT</u>	<u>AiO</u>
256 GB 2.5in SATA Three Layer Cell SSD	X	X	Х	X
512 GB 2.5in SATA Three Layer Cell SSD	X	X	Х	X
256 GB 2.5in SATA Self Encrypted OPAL2 Three Layer Cell SSD	X	X	Х	X
512 GB 2.5in SATA Self Encrypted OPAL2 Three Layer Cell SSD	X	X	Х	X
256 GB 2.5in SATA Self Encrypted Federal Information Processing Standard SSD	Х	Х	Х	Х
512 GB 2.5in SATA Self Encrypted Federal Information Processing Standard SSD	Х	Х	Х	Х
M.2 PCIe NMVe Solid State Drives (SSD)	<u>DM</u>	<u>SFF</u>	<u>MT</u>	<u>AiO</u>
128GB M.2 2280 PCIe NVMe SSD	X	Х	X	X
256GB M.2 2280 PCIe NVMe SSD	X	Х	X	X
512GB M.2 2280 PCIe NVMe SSD	X	Х	X	Х
128GB M.2 2280 PCIe NVMe Three Layer Cell SSD	X	Х	X	Х
256GB M.2 2280 PCIe NVMe Three Layer Cell SSD	X	Х	X	Х
512GB M.2 2280 PCIe NVMe Three Layer Cell SSD	X	Х	Х	Х
1TB M.2 2280 PCIe NVMe Three Layer Cell SSD		Х	Х	Х
256GB M.2 2280 PCIe NVMe Self Encrypted OPAL2 Three Layer Cell SSD	X	Х	Х	X
512GB M.2 2280 PCIe NVMe Self Encrypted OPAL2 Three Layer Cell SSD	X	X	Х	X
Optical Disc Drives	<u>DM</u>	<u>SFF</u>	<u>MT</u>	<u>AiO</u>
HP 9.5mm Slim DVD-ROM Drive ¹	<u></u>	<u> </u>	<u></u> Х	<u>с</u> Х
HP 9.5mm Slim DVD Writer Drive ²		X	X	X
HP 9.5mm Slim Blu-Ray Writer Drive ³		X	X	X
	J[]		JL	<u> </u>

^{1.} HD-DVD disks cannot be played on this drive. No support for DVD-RAM. Actual speeds may vary. Don't copy copyright-protected materials. Double Layer discs can store more data than single layer discs. Discs burned with this drive may not be compatible with many existing single-layer DVD drives and players.

^{3.} With Blu-Ray, certain disc, digital connection, compatibility and/or performance issues may arise, and do not constitute defects in the product. Flawless playback on all systems is not guaranteed. In order for some Blu-ray titles to play, they may require a DVI or HDMI digital connection and your display may require HDCP support. HD-DVD movies cannot be played on this Desktop PC.

Media Card Reader	<u>DM</u>	<u>SFF</u>	<u>MT</u>	<u>AiO</u>
SD 4.0 with 5-in-1 Interface (Supports SD, SDXC, SDHC, UHS-I, UHS-II)		Х	Х	
SD 3.0 with 4-in-1 Interface (Supports SD, SDXC, SDHC, UHS-I)				X

NOTE: For hard drives and solid state drives, GB = 1 billion bytes. TB = 1 trillion bytes. Actual formatted capacity is less. Up to 36 GB (for Windows 10) of system disk is reserved for the system recovery software.



^{2.} Don't copy copyright-protected materials.

Standard Features and Configurable Components (availability may vary by country)

MEMORY

	<u>DM</u>	<u>SFF</u>	<u>MT</u>	<u>AiO</u>
DDR4-2666 (Transfer rates up to 2666 MT/s), 32 GB, 2 SODIMM	Х			Х
DDR4-2666 (Transfer rates up to 2666 MT/s), 64 GB, 4 DIMM		Х	X	

mory Configuration				
4 GB (4 GB x 1)	X	Х	X	Х
8 GB (4 GB x 2)	X	X	X	Х
8 GB (8 GB x 1)	X	Х	X	X
16 GB (8 GB x 2)	X	Х	Х	Х
16 GB (16 GB x 1)	X	X	X	X
32 GB (16 GB x 2)	X	Х	X	Х
32 GB (8 GB x 4)		X	X	
64 GB (16 GB x 4)		Х	Х	

NOTE: For systems configured with more than 3 GB of memory and a 32-bit operating system, all memory may not be available due to system resource requirements. Addressing memory above 4 GB requires a 64-bit operating system.

Memory modules support data transfer rates up to 2666 MT/s; actual data rate is determined by the system's configured processor and memory configuration. See processor specifications for supported memory data rate.

NOTE: All memory slots are customer accessible / upgradeable.

NOTE: S-Processor 6+2 DDR4 2666 MT/s 2 DPC UDIMM is supported when channel is populated with the same UDIMM part number.

NETWORKING/COMMUNICATIONS¹

Ethernet (RJ-45)		<u>SFF</u>	<u>MT</u>	<u>AiO</u>
Intel® I219-LM Gigabit Network Connection (standard)	X	X	X	X
Intel® I210-T1 PCIe x1 Gigabit Network Interface Card (optional)		X	X	
Wireless ¹				
Intel® 9560 802.11ac 2x2 with Bluetooth® M.2 Combo Card vPro™	X	X	X	X
Intel® 9560 802.11ac 2x2 with Bluetooth® M.2 Combo Card non-vPro™	X	X	X	X
Realtek RTL8822BE 802.11ac 2x2 with Bluetooth® M.2 Combo Card	X	X	X	X
Realtek RTL8821CE 802.11ac 1x1 with Bluetooth® M.2 Combo Card		X	X	X

^{1.} Wireless access point and Internet service required and not included. Availability of public wireless access points limited. The specifications for the 802.11ac WLAN are draft specifications and are not final. If the final specifications differ from the draft specifications, it may affect the ability of the notebook to communicate with other 802.11ac WLAN devices



Standard Features and Configurable Components (availability may vary by country)

KEYBOARDS AND POINTING DEVICES

rboards		<u>SFF</u>	<u>MT</u>	<u>AiO</u>
HP PS/2 Business Slim Standalone Wired Keyboard		X	X	
HP USB Business Slim Standalone Wired Keyboard	Х	X	X	X
HP USB Business Slim Wired SmartCard CCID Keyboard	Х	X	X	X
HP USB & PS/2 Washable Standalone Wired Keyboard	Х	X	X	X
HP Premium Standalone Wireless Keyboard		X	X	
HP Collaboration Wireless Keyboard	Х	Х	Х	X
HP USB Collaboration Wired Keyboard	Х	X	X	X
HP USB Conferencing Wired Keyboard	Х	X	Х	Х
HP USB Wired Keyboard	Х	X	Х	Х
Standalone Wired Keyboard Value		X	Х	Х

eyboard & Mouse Combo	<u>DM</u>	<u>SFF</u>	<u>MT</u>	<u>AiO</u>
HP Premium Wireless Keyboard and Mouse		X	Х	X
HP Premium USB Wired Keyboard and Mouse		X	X	
HP Business Slim Wireless Keyboard and Mouse		X	X	X
HP USB Keyboard and Mouse Healthcare Edition		X	Х	X
HP USB Keyboard and Mouse Wired Value				X
HP USB PS/2 Washable Keyboard and Mouse Wired		X	Х	

se	<u>DM</u>	<u>SFF</u>	<u>MT</u>	<u>AiO</u>
HP USB Universal Wired Mouse	Х			Х
HP PS/2 Mouse		Х	X	
HP USB Optical Mouse	Х	Х	Х	Х
HP USB Hardened Mouse	Х	Х	X	Х
HP USB 1000dpi Laser Mouse	Х	Х	X	Х
HP USB & PS/2 Washable Wired Mouse Standalone	Х	Х	X	Х
HP USB Premium Wired Mouse	Х	Х	Х	

NOTE: Availability may vary by country

Standard Features and Configurable Components (availability may vary by country)

SECURITY

	<u>DM</u>	<u>SFF</u>	<u>MT</u>	<u>AiO</u>
Trusted Platform Module (TPM) 2.0 (Infineon SLB9670). Common Criteria EAL4+ Certified. Downgradeable to TPM 1.2. Convertible to FIPS 140-2 Certified mode.	X	X	Х	X
Solenoid Lock & Intrusion Sensor			X	
Intrusion Sensor (Optional)		X		X
Intrusion Sensor for DM (integrated in the PCA, can be enabled/disabled through BIOS)	X			
Support for chassis cable lock devices	X	X	X	X
Support for chassis padlocks devices	X	X	X	
Support for table lock				X
SATA port disablement (via BIOS)	X	X	X	X
Serial, USB enable / disable (via BIOS)	X	X	X	X
Intel® Identify Protection Technology (IPT) ¹		X	X	Х
Removable media write/boot control	X	X	X	Х
Power-on password (via BIOS)	X	X	X	Х
Setup password (via BIOS)		X	Х	Х

^{1.} Models configured with Intel® Core™ processors have the ability to utilize advanced security protection for online transactions. IPT, used in conjunction with participating web sites, provides double identity authentication by adding a hardware component in addition to the usual user name and password. IPT is initialized through an HP Client Security module

PORTS

Internal Slots and Ports	<u>DM</u>	<u>SFF</u>	<u>MT</u>	<u>AiO</u>
M.2 PCIe	(1) M.2 PCIe x1 2230 (for WLAN) (2) M.2 PCIe x4	(1) M.2 PCIe x1 2230 (for WLAN) (1) M.2 PCIe x4	(1) M.2 PCIe x1 2230 (for WLAN) (1) M.2 PCIe x4	(1) M.2 PCIe x1 2230 (for WLAN) (1) M.2 PCIe x4
	2280/2230 Combo (for storage)			
PCI Express v3.0 x1			21	
PCI Express v3.0 x4		1		
PCI Express v3.0 x16 (wired as x4)			1	
PCI Express v3.0 x16		1	1	
PCI x1 ¹			1	
SATA port		3	4	
DM SATA storage connector	1			
AiO SATA storage connector				1

NOTE: For Desktop Mini with M.2 Storage config, there will be no SATA drive bracket. If you plan to use or upgrade the storage with any 2.5" SATA drive, please select a DM SATA Drive Bracket (available as both factory configured and after market option).



HP ProDesk 600 G4 Business Desktops PCs

QuickSpecs



Bays	<u>DM</u>	<u>SFF</u>	<u>MT</u>	<u>AiO</u>
5.25" Half Height			14	
9mm Slim Optical Disc Drive (ODD)		1	14	12
SD Card Reader		1	1	1
2.5" Internal Storage Drive	1	23	24	1
3.5" Internal Storage Drive		1	14	

er Accessible Ports	<u>DM</u>	<u>SFF</u>	<u>MT</u>	<u>AiO</u>
USB 2.0		2 (front) 2 (rear)	2 (front) 2 (rear)	
USB Type-C 2.0				1 (side) ⁵
USB 3.1 Gen 1	1 (front) 2 (rear)	2 (rear)	2 (rear)	2 (side) ⁵ 2 (rear)
USB 3.1 Gen 2	1 (front) 2 (rear)	2 (front) 2 (rear)	2 (front) 2 (rear)	
USB Type-C 3.1 Gen 2	1 (front) 1 (rear) (optional)	1 (front) 1 (rear) (optional)	1 (front) 1 (rear) (optional)	
Video	2 DisplayPort™ 1.2 (rear) 1 Optional configurable video port (rear) (Choice of DisplayPort™ 1.2, HDMI™ 2.0, VGA, or USB Type-C™ with display output)	2 DisplayPort™ 1.2 (rear) 1 Optional configurable video port (rear) (Choice of DisplayPort™ 1.2, HDMI™ 2.0, VGA, or USB Type-C™ with display output)	2 DisplayPort™ 1.2 (rear) 1 Optional configurable video port (rear) (Choice of DisplayPort™ 1.2, HDMI™ 2.0, VGA, or USB Type-C™ with display output)	1 DisplayPort™ 1.2 (rear) 1 Optional configurable video port (rear) (Choice of DisplayPort™ 1.2 or HDMI™ 2.0)
Audio	1 Headphone (front) 1 Universal Audio Jack with CTIA headset support (front)	Front: 1 Headset Rear: 1 Audio-out 1 Audio-in	Front: 1 Headset Rear: 1 Audio-out 1 Audio-in	1 Universal Audio Jack with CTIA headset support (side)
Network Interface	RJ45	RJ45	RJ45	RJ45
Serial (RS-232)	1 (rear) (optional)	2 (rear) (optional)	2 (rear) (optional)	1 (rear) (optional)

^{1.} On certain models, it would be (1) PCI Express x1 and (1) PCI x1. Maximum total of 4 PCI/PCIe slots supported on MT.



^{2.} Must be configured at time of purchase

^{3.} SFF can be configured with either (1) 3.5" or (2) 2.5" internal storage drive (2.5-inch drive needs adapter)

^{4.} Configuration options will be (1) 5.25" internal half-height drive bay or (2) 2.5" internal storage drive bays, (1) 3.5" internal storage drive bay, (1) 9.5mm internal optical drive bay

^{5.} Upgradeable to USB 3.1 Gen 2 port (10 Gbits/s data speed) if configured with additional video port and/or Intel® vPro™

Standard Features and Configurable Components (availability may vary by country)

SOFTWARE COMPONENTS AND APPLICATIONS WITH WINDOWS

Preinstalled Software

HP BIOSphere Gen4¹⁷ HP DriveLock & Automatic DriveLock BIOS Update via Network

Master Boot Record Security

Power On Authentication Absolute Persistence Module¹⁹ Pre-boot Authentication HP Wireless Wakeup Software

HP Native Miracast Support¹⁵

HP Velocity³⁸

HP ePrint Driver + JetAdvantage²⁰

HP Hotkey Support

HP Recovery Manager

HP Jumpstart

HP Support Assistant²¹

HP Noise Cancellation Software

HP PhoneWise²⁹

Buy Office (sold separately)

Manageability Features

HP Driver Packs²²

HP System Software Manager (SSM)

HP BIOS Config Utility (BCU)

HP Client Catalog

HP Manageability Integration Kit Gen2²³ Ivanti Management Suite²⁴

Client Security Software

HP Client Security Manager Gen4²⁵ including: HP Security Manager²⁶ (including Credential Manager, HP Password Manager, HP Spare Key) HP Device Access Manager HP Power On Authentication Microsoft Defender²⁷

Security Management

HP Secure Erase¹⁸
RAID configurations³³
USB enable/disable (via BIOS)
Power-on password (via BIOS)
Setup password (via BIOS)
Support for chassis padlocks and cable lock devices
Integrated hood sensor
HP Sure Click³⁷
HP Sure Start Gen4³⁰

^{18.} Secure Erase for the methods outlined in the National Institute of Standards and Technology Special Publication 800-88.



^{15.} Miracast is a wireless technology your PC can use to project your screen to TVs, projectors, and streaming

^{17.} HP BIOSphere Gen4 features may vary depending on the PC platform and configurations requires 8th Gen Intel® processors.

Standard Features and Configurable Components (availability may vary by country)

- 19. Absolute agent is shipped turned off, and will be activated when customers activate a purchased subscription. Subscriptions can be purchased for terms ranging multiple years. Service is limited, check with Absolute for availability outside the U.S. The Absolute Recovery Guarantee is a limited warranty. Certain conditions apply. For full details visit: http://www.absolute.com/company/legal/agreements/computrace-agreement. Data Delete is an optional service provided by Absolute Software. If utilized, the Recovery Guarantee is null and void. In order to use the Data Delete service, customers must first sign a Pre-Authorization Agreement and either obtain a PIN or purchase one or more RSA SecurID tokens from Absolute Software.
- 20. HP ePrint Driver requires an Internet connection to HP web-enabled printer and HP ePrint account registration (for a list of eligible printers, supported documents and image types and other HP ePrint details, see www.hp.com/go/eprintcenter). Print times and connection speeds may vary.
- 21. HP Support Assistant requires Windows and Internet access.
- 22. HP Driver Packs not preinstalled, however available for download at http://www.hp.com/go/clientmanagement.
- 23. HP Manageability Integration Kit can be downloaded from http://www8.hp.com/us/en/ads/clientmanagement/overview.html
- 24. Ivanti Management Suite subscription required.
- 25. HP Client Security Suite Gen 4 requires Windows and Intel® or AMD 8th generation processors.
- 26. HP Password Manager requires Internet Explorer or Chrome or FireFox. Some websites and applications may not be supported. User may need to enable or allow the add-on / extension in the internet browser.
- 27. Microsoft Defender Opt in and internet connection required for updates.
- 29. HP PhoneWise Client may not be available with HP Workwise. For supported platforms and HP PhoneWise system requirements see http://www.hp.com/go/HPPhoneWise.
- 30. HP Sure Start Gen4 is available on HP ProDesk & ProOne products equipped with Intel® 8th generation processors
- 33. RAID configuration is optional and does require a second hard drive.
- 37. HP Sure Click is available on select HP platforms and supports Microsoft® Internet Explorer and Chromium™. Check

http://h20195.www2.hp.com/v2/GetDocument.aspx?docname=4AA7-0922ENW for all compatible platforms as they become available 38. Availability may vary by country



Standard Features and Configurable Components (availability may vary by country)

ENVIRONMENTAL & INDUSTRY

HP Prodesk 600 G4 Desktop Mini Business PC	HP	Prodesk	600 G4	Desktor	Mini	Business P	
--	----	----------------	--------	---------	------	-------------------	--

HP Prodesk 600 G4 Deski				falls, don annual transfer of		
Eco-Label Certifications		This product has received or is in the process of being certified to the following approvals and may be				
& declarations	labeled with one or more of these	marks:				
	• IT ECO declaration					
	US ENERGY STAR®					
	 EPEAT® Gold registered in the United States. See http://www.epeat.net for registration status in your country. Search keyword generator on HP's 3rd party option store for solar generator accessories at http://www.hp.com/go/options. TCO Certified 					
System Configuration	The configuration used for the Ene Notebook model is based on a Typi			ise Emissions data for the		
Energy Consumption	,	<u> </u>				
(in accordance with US						
ENERGY STAR® test						
method)	115VAC, 60Hz	230VAC,	50Hz	100VAC, 60Hz		
Normal Operation	4.81 W	4.90		4.67 W		
(Short idle)	4.01 W	7.30	VV	4.07 W		
	4.37 W	4.20	\ \ \ \ \ \ \ \ \ \ \ \ \ \ \ \ \ \ \	4.20.14		
Normal Operation	4.37 W	4.39) VV	4.29 W		
(Long idle)						
Sleep	0.56 W	0.60		0.55 W		
Off	0.52 W	0.55		0.52 W		
	NOTE: Energy efficiency data listed					
	model family. HP computers marke	ed with the ENERG	Y STAR® Logo ar	e compliant with the applicable		
	U.S. Environmental Protection Age	ncy (EPA) ENERGY	STAR® specifica	tions for computers. If a model		
	family does not offer ENERGY STAF	R® compliant confid	gurations, then	energy efficiency data listed is		
	for a typically configured PC featur					
	Microsoft Windows® operating sys		· · · · · · · · · · · · · · · · · · ·			
Heat Dissipation*	115VAC, 60Hz	230VAC,	50Hz	100VAC, 60Hz		
Normal Operation	16 BTU/hr	17 BTU		16 BTU/hr		
(Short idle)	10 21 0/111	17 51	2,111	10 51 6/111		
Normal Operation	15 BTU/hr	15 BT	I/br	15 BTU/hr		
(Long idle)	13 610/111	יוטכו	U/111	13 610/111		
	2 DTU/b*	2 DTU	/	2 DTU/b::		
Sleep	2 BTU/hr	2 BTU		2 BTU/hr		
Off	2 BTU/hr	2 BTU		2 BTU/hr		
	NOTE: Heat dissipation is calculate attained for one hour.	d based on the me	asured watts, a	ssuming the service level is		
Dadawa d Nata	Sound Power			C		
Declared Noise				Sound Pressure		
Emissions	(L _{WAd} , bels)			(L _{pAm} , decibels)		
(in accordance with						
ISO 7779 and ISO 9296)						
Typically Configured –	3.1			19		
Idle						
Fixed Disk – Random	3.1			20		
writes						
Longevity and Upgrading	This product can be upgraded, pos	sibly extending its	useful life by se	veral years. Upgradeable		
	features and/or components conta					
	• 3 USB ports	•	-			
	• 1 PC card slot (type I/II)					
	• 1 ExpressCard/54 slot					
	• 1 IEEE 1394 Port					
	• 2 SODIMM memory slots					
	Optional expansion base docking station					
	- optional expansion base docking	Station				



	• 1 multi-hay	Il storage port			
	• Interchangeable HDD				
	Spare parts are available throughout the warranty period and or for up to "5" years after the end of production.				
Batteries		This battery(s) in this product comply with EU Directive 2006/66/EC			
		Batteries used in the product do not contain: Mercury greater than 1ppm by weight			
		rater than 20ppm by weight			
	- Cuarmani gre	acci than Loppin by weight			
		CR2032 (coin cell)			
	Battery type:		(5.115)		
Additional Information		t is in compliance with the Restrictions of Hazardous Sub	stances (RoHS) directive -		
	2011/65/EC.	duct is designed to comply with the Waste Electrical and I	Flectronic Equipment (WEFF)		
	Directive – 20		teeti onie Equipment (WEEE)		
		t is in compliance with California Proposition 65 (State of	California; Safe Drinking Water		
		forcement Act of 1986).			
		it is in compliance with the IEEE 1680 (EPEAT) standard at			
		epeat.net for registration status by country. Search keywo for solar generator accessories at http://www.hp.com/go			
		ts weighing over 25 grams used in the product are marke			
		t contains 0% post-consumer recycled plastic (by wt.)	•		
		t is 95.1% recycle-able when properly disposed of at end	I		
Packaging Materials	External:	PAPER/Corrugated	322 g		
	Internal:	PLASTIC/Polyethylene Expanded - EPE	33 g		
		PLASTIC/Polyethylene low density - LDPE	5 g		
Material Usage		does not contain any of the following substances in exces	ss of regulatory limits (refer to		
		al Specification for the Environment at	16).		
	• Asbestos	np.com/hpinfo/globalcitizenship/environment/pdf/gse.pd	11).		
	Certain Azo	Colorants			
	• Certain Bro	minated Flame Retardants – may not be used as flame re	tardants in plastics		
	• Cadmium				
	Chlorinated Chlorinated	Hydrocarbons			
	• Formaldehy				
		d Diphenyl Methanes			
	• Lead carbo	nates and sulfates			
		ead compounds			
		ide Batteries shes must not be used on the external surface designed t	a ha fraguently bandled or		
	carried by the	-	o be frequently flandled of		
	_	eting Substances			
		ated Biphenyls (PBBs)			
		ated Biphenyl Ethers (PBBEs)			
		ated Biphenyl Oxides (PBBOs) ated Biphenyl (PCB)			
		ated Diphenyt (1 CB) ated Terphenyls (PCT)			
		nloride (PVC) – except for wires and cables, and certain re	tail packaging has been		
	voluntarily re	emoved from most applications.	-		
	Radioactive				
	• Tributyl Tin	(TBT), Triphenyl Tin (TPT), Tributyl Tin Oxide (TBTO)			



Standard Features and Configurable Components (availability may vary by country)

Packaging Usage	HP follows these guidelines to decrease the environmental impact of product packaging: • Eliminate the use of heavy metals such as lead, chromium, mercury and cadmium in packaging materials. • Eliminate the use of ozone-depleting substances (ODS) in packaging materials. • Design packaging materials for ease of disassembly. • Maximize the use of post-consumer recycled content materials in packaging materials. • Use readily recyclable packaging materials such as paper and corrugated materials. • Reduce size and weight of packages to improve transportation fuel efficiency. • Plastic packaging materials are marked according to ISO 11469 and DIN 6120 standards.
End-of-life Management	HP Inc. offers end-of-life HP product return and recycling programs in many geographic areas. To recycle your product, please go to: http://www.hp.com/go/reuse-recycle or contact your nearest HP
and Recycling	sales office. Products returned to HP will be recycled, recovered or disposed of in a responsible manner.
	The EU WEEE directive (2002/95/EC) requires manufacturers to provide treatment information for each product type for use by treatment facilities. This information (product disassembly instructions) is posted on the Hewlett Packard web site at: http://www.hp.com/go/recyclers. These instructions may be used by recyclers and other WEEE treatment facilities as well as HP 0EM customers who integrate and re-sell HP equipment.
	Global Citizenship Report http://www.hp.com/hpinfo/globalcitizenship/gcreport/index.html
	Eco-label certifications http://www8.hp.com/us/en/hp-information/environment/ecolabels.html
	ISO 14001 certificates:
	http://www.hp.com/hpinfo/globalcitizenship/environment/pdf/PC_GBU_Product_Design_ISO_14K_ Certificate.pdf

HP ProDesk 600 G4 Small Form Factor Business PC

Eco-Label Certifications		This product has received or is in the process of being certified to the following approvals and may be				
& declarations	labeled with one or more of these marks:					
	 IT ECO declaration 	• IT ECO declaration				
	• US ENERGY STAR®					
	• EPEAT® Gold registered in the Ur	nited States. See http://www.epeat	.net for registration status in			
	your country. Search keyword gen	erator on HP's 3rd party option sto	re for solar generator			
	accessories at http://www.hp.com/go/options.					
	TCO Certified	• TCO Certified				
System Configuration	The configuration used for the Energy Consumption and Declared Noise Emissions data for the					
	Notebook model is based on a Typ	oically Configured Notebook.				
Energy Consumption						
(in accordance with US						
ENERGY STAR® test						
method)	115VAC, 60Hz	230VAC, 50Hz	100VAC, 60Hz			
Normal Operation	13.16 W	12.72 W	12.86 W			
(Short idle)						
Normal Operation	11.89 W	11.86 W	11.93 W			
(Long idle)						
Sleep	1.04 W	1.05W	1.03 W			
Off	0.91 W	0.92 W	0.91 W			

http://www.hp.com/hpinfo/globalcitizenship/environment/pdf/cert.pdf

	NOTE: Energy efficiency data listed is for an ENERGY STAR® compliant product if offered within the model family. HP computers marked with the ENERGY STAR® Logo are compliant with the applicable U.S. Environmental Protection Agency (EPA) ENERGY STAR® specifications for computers. If a model family does not offer ENERGY STAR® compliant configurations, then energy efficiency data listed is for a typically configured PC featuring a hard disk drive, a high efficiency power supply, and a Microsoft Windows® operating system.			
Heat Dissipation*	115VAC, 60Hz	230VAC, 50Hz	100VAC, 60Hz	
Normal Operation (Short idle)	45 BTU/hr	43 BTU/hr	44 BTU/hr	
Normal Operation (Long idle)	41 BTU/hr	40 BTU/hr	41 BTU/hr	
Sleep	3 BTU/hr	3 BTU/hr	3 BTU/hr	
Off	3 BTU/hr NOTE: Heat dissipation is calculat attained for one hour.	3 BTU/hr ed based on the measured wa		
Declared Noise Emissions (in accordance with ISO 7779 and ISO 9296)	Sound Power (L _{WAd} , bels)		Sound Pressure (L _{pAm} , decibels)	
Typically Configured – Idle	3.2		22	
Fixed Disk – Random writes	3.2		22	
Longevity and Upgrading Batteries	This product can be upgraded, possibly extending its useful life by several years. Upgradeable features and/or components contained in the product may include: • 3 USB ports • 1 PC card slot (type I/II) • 1 ExpressCard/54 slot • 1 IEEE 1394 Port • 2 SODIMM memory slots • Optional expansion base docking station • 1 multi-bay II storage port • Interchangeable HDD Spare parts are available throughout the warranty period and or for up to 5 years after the end of production.			
	This battery(s) in this product comply with EU Directive 2006/66/EC Batteries used in the product do not contain: Mercury greater than 1ppm by weight Cadmium greater than 20ppm by weight Battery size: CR2032 (coin cell) Battery type: Lithium			
Additional Information	Directive – 2002/96/EC. This product is in compliance with and Toxic Enforcement Act of 198 This product is in compliance with http://www.epeat.net for registra option store for solar generator a	omply with the Waste Electrica th California Proposition 65 (St 66). th the IEEE 1680 (EPEAT) stanc ation status by country. Search ccessories at http://www.hp.c grams used in the product are	al and Electronic Equipment (WEEE) tate of California; Safe Drinking Water dard at the <gold> level, See keyword generator on HP's 3rd party om/go/options. marked per ISO11469 and ISO1043.</gold>	

	• This product is 95.1% recycle-able when properly disposed of at end of life.			
Packaging Materials	External: PAPER/Corrugated 1170 g		1170 g	
	Internal:	PAPER/Paper	17 g	
		PLASTIC/Polyethylene low density - LDPE	378 g	
Material Usage	the HP Generative Asbestos Certain Azo Certain Bro Cadmium Chlorinate Chlorinate Formalder Halogenat Lead carbo Lead and L Mercuric O Nickel – fir carried by th Ozone Dep Polybromi Polybromi Polybromi Polychlorior Polychlorior Polyvinyl Covoluntarily r Radioactiv	PLASTIC/Polyethylene low density - LDPE 378 g This product does not contain any of the following substances in excess of regulatory limits (refer to the HP General Specification for the Environment at http://www.hp.com/hpinfo/globalcitizenship/environment/pdf/gse.pdf): • Asbestos • Certain Azo Colorants • Certain Brominated Flame Retardants – may not be used as flame retardants in plastics		
Packaging Usage	 Eliminate t materials. Eliminate t Design pac Maximize t Use readily Reduce siz 	 Tributyl Tin (TBT), Triphenyl Tin (TPT), Tributyl Tin Oxide (TBTO) HP follows these guidelines to decrease the environmental impact of product packaging: Eliminate the use of heavy metals such as lead, chromium, mercury and cadmium in packaging materials. Eliminate the use of ozone-depleting substances (ODS) in packaging materials. Design packaging materials for ease of disassembly. Maximize the use of post-consumer recycled content materials in packaging materials. Use readily recyclable packaging materials such as paper and corrugated materials. Reduce size and weight of packages to improve transportation fuel efficiency. Plastic packaging materials are marked according to ISO 11469 and DIN 6120 standards. 		
End-of-life Managemen and Recycling	recycle your sales office. manner. The EU WEE each productinstructions instructions	s end-of-life HP product return and recycling progress product, please go to: http://www.hp.com/go/reus Products returned to HP will be recycled, recovered to type for use by treatment facilities. This informate is posted on the Hewlett Packard web site at: http may be used by recyclers and other WEEE treatment integrate and re-sell HP equipment.	se-recycle or contact your nearest HP d or disposed of in a responsible oprovide treatment information for tion (product disassembly o://www.hp.com/go/recyclers. These	



Standard Features and Configurable Components (availability may vary by country)

Global Citizenship Report
http://www.hp.com/hpinfo/globalcitizenship/gcreport/index.html
Eco-label certifications
http://www8.hp.com/us/en/hp-information/environment/ecolabels.html
ISO 14001 certificates:
http://www.hp.com/hpinfo/globalcitizenship/environment/pdf/PC_GBU_Product_Design_ISO_14K_
Certificate.pdf
and
http://www.hp.com/hpinfo/globalcitizenship/environment/pdf/cert.pdf

HP ProDesk 600 MicroTower G4 series

Eco-Label Certifications	This product has provided as is in the property of heir contified to the following provided and march					
	This product has received or is in the process of being certified to the following approvals and may be					
& declarations	 labeled with one or more of these marks: IT ECO declaration US ENERGY STAR® EPEAT® Gold registered in the United States. See http://www.epeat.net for registration status in your country. Search keyword generator on HP's 3rd party option store for solar generator 					
	accessories at http://www.hp.com/o	go/options.	-			
	TCO Certified					
System Configuration	The configuration used for the Energ	gy Consumption and Declared No	ise Emissions data for the			
	Desktop model is based on a "Typica		ise Emissions data for the			
Energy Consumption	Besitop modet is based on a Typic	atty configured Desktop :				
(in accordance with US						
ENERGY STAR® test						
	445446 604-	220446 FOUL	1001105 5011-			
method)	115VAC, 60Hz	230VAC, 50Hz	100VAC, 50Hz			
Normal Operation	13.599	13.514	13.099			
(Short idle)						
Normal Operation	12.211	11.765 12.367				
(Long idle)						
Sleep	1.318	1.312	1.322			
Off	0.616	0.618	0.618			
	NOTE: Energy efficiency data listed is for an ENERGY STAR® compliant product if offered within the					
	U.S. Environmental Protection Agen family does not offer ENERGY STAR' for a typically configured PC featurin Microsoft Windows® operating syste	© compliant configurations, then ng a hard disk drive, a high efficie	energy efficiency data listed is			
Heat Dissipation*	115VAC, 60Hz	230VAC, 50Hz	100VAC, 50Hz			
Normal Operation (Short idle)	46.3726	46.0827	44.6676			
Normal Operation	41.6395	40.1187	42.1715			
(Long idle)						
Sleep	4.4944	4.4739	4.508			
Off	2.1006	2.1074	2.1074			
		NOTE: Heat dissipation is calculated based on the measured watts, assuming the service level is				
Declared Noise	Sound Power		Sound Pressure			
Emissions	(L _{WAd} , bels) (L _{pAm} , decibels)					
(in accordance with ISO 7779 and ISO 9296)	(LWAU, DCIS)		(Ерип, Сестосту)			
Typically Configured – Idle	4		29			
Fixed Disk – Random	4.4		33			



writes

Longevity and Upgrading		can be upgraded, possibly extending its useful life by seve for components contained in the product may include:	eral years. Upgradeable	
	Spare parts a production.	re available throughout the warranty period and or for up	to "5" years after the end of	
Batteries	This battery(s) in this product comply with EU Directive 2006/66/EC			
		d in the product do not contain: ter than 1ppm by weight		
		ater than 20ppm by weight		
	caaag.c	atel than 20ppin by weight		
	-	CR2032 (coin cell)		
Additional Information	Battery type:		tanasa (DallC) diyastiya	
Additional Information	• This product 2011/65/EC.	t is in compliance with the Restrictions of Hazardous Subs	tances (RoHS) directive -	
		duct is designed to comply with the Waste Electrical and E	lectronic Equipment (WEEE)	
	Directive – 20		,	
		t is in compliance with California Proposition 65 (State of (California; Safe Drinking Water	
		orcement Act of 1986).		
		t is in compliance with the IEEE 1680 (EPEAT) standard at		
		epeat.net for registration status by country. Search keywo for solar generator accessories at http://www.hp.com/go/		
	option store	or solar generator accessories at http://www.np.com/go/	options.	
	• Plastics par	ts weighing over 25 grams used in the product are marked	per IS011469 and IS01043.	
		t contains 0% post-consumer recycled plastic (by wt.)		
		t is 95.1% recycle-able when properly disposed of at end	of life.	
Packaging Materials	External:	PAPER/Corrugated		
	Internal:	PLASTIC/EPE (Expanded Polyethylene)		
		PLASTIC/Polyethylene low density		
Material Usage	the HP Gener	does not contain any of the following substances in exces al Specification for the Environment at		
		np.com/hpinfo/globalcitizenship/environment/pdf/gse.pd	f):	
	• Asbestos • Certain Azo	Colorante		
		ninated Flame Retardants – may not be used as flame ret	ardants in plastics	
	• Cadmium	initiated realistic rectardances and more decaded as realistic rec	ardants in prastics	
		Hydrocarbons		
	Chlorinated			
	Formaldehy Halogopato			
	Halogenated Diphenyl Methanes Lead carbonates and sulfates			
	• Lead and Lead compounds			
	Mercuric Oxide Batteries			
		shes must not be used on the external surface designed to	be frequently handled or	
	carried by the			
		eting Substances ated Biphenyls (PBBs)		
	_	ated Biphenyl Ethers (PBBEs)		
		ated Biphenyl Oxides (PBBOs)		
	 Polychlorin 	ated Biphenyl (PCB)		
		ated Terphenyls (PCT)		
		nloride (PVC) – except for wires and cables, and certain ret	ail packaging has been	
	voluntarily reRadioactive	emoved from most applications.		
		(TBT), Triphenyl Tin (TPT), Tributyl Tin Oxide (TBTO)		
	i - moutyt illi	(151), Implicitly: Till (171), Impuly: Till Oxide (1510)		



Standard Features and Configurable Components (availability may vary by country)

Packaging Usage	HP follows these guidelines to decrease the environmental impact of product packaging:			
	• Eliminate the use of heavy metals such as lead, chromium, mercury and cadmium in packaging materials.			
	• Eliminate the use of ozone-depleting substances (ODS) in packaging materials.			
	Design packaging materials for ease of disassembly.			
	Maximize the use of post-consumer recycled content materials in packaging materials.			
	se readily recyclable packaging materials such as paper and corrugated materials.			
	Reduce size and weight of packages to improve transportation fuel efficiency.			
	Plastic packaging materials are marked according to ISO 11469 and DIN 6120 standards.			
- 1 4 114 - 1				
End-of-life Management and Recycling	HP Inc. offers end-of-life HP product return and recycling programs in many geographic areas. To recycle your product, please go to: http://www.hp.com/go/reuse-recycle or contact your nearest HP sales office. Products returned to HP will be recycled, recovered or disposed of in a responsible manner.			
	The EU WEEE directive (2002/95/EC) requires manufacturers to provide treatment information for each product type for use by treatment facilities. This information (product disassembly instructions) is posted on the Hewlett Packard web site at: http://www.hp.com/go/recyclers. These instructions may be used by recyclers and other WEEE treatment facilities as well as HP OEM customers who integrate and re-sell HP equipment.			
	Global Citizenship Report			
	http://www.hp.com/hpinfo/globalcitizenship/gcreport/index.html			
	Eco-label certifications http://www8.hp.com/us/en/hp-information/environment/ecolabels.html			
	ISO 14001 certificates:			
	http://www.hp.com/hpinfo/globalcitizenship/environment/pdf/PC_GBU_Product_Design_ISO_14K_			
	Certificate.pdf			
	and			
	http://www.hp.com/hpinfo/globalcitizenship/environment/pdf/cert.pdf			

HP ProDesk 600 All-in-One G4 series

Eco-Label Certifications	This product has received or is in the		following approvals and may be		
& declarations	labeled with one or more of these marks:				
	IT ECO declaration				
	• US ENERGY STAR®				
	• EPEAT® Gold registered in the Unit	the state of the s	_		
	your country. Search keyword generator on HP's 3rd party option store for solar generator accessories at http://www.hp.com/go/options.				
	TCO Certified				
System Configuration	The configuration used for the Energ	gy Consumption and Declared No	oise Emissions data for the		
	Desktop model is based on a "Typically Configured Desktop".				
Energy Consumption					
(in accordance with US					
ENERGY STAR® test					
method)	115VAC, 60Hz 230VAC, 50Hz 100VAC, 50Hz				
Normal Operation					
(Short idle)					
Normal Operation					
(Long idle)					
Sleep					
Off					



	model family U.S. Environi family does	y. HP computers man mental Protection Ac not offer ENERGY ST	ked with the ENERGY gency (EPA) ENERGY AR® compliant config	Y STAR® Logo are STAR® specificati gurations, then er	product if offered within the compliant with the applicable ons for computers. If a model nergy efficiency data listed is
	for a typically configured PC featuring a hard disk drive, a high efficiency power supply, and a				
Heat Dissipation*		Microsoft Windows® operating system. 115VAC, 60Hz 230VAC, 50Hz 100VAC, 50			100VAC, 50Hz
Normal Operation	113	THE, COILE		30112	1000112
(Short idle)					
Normal Operation					
(Long idle)					
Sleep					
Off					
	NOTE: Heat of attained for	one hour.	ted based on the me		suming the service level is
Declared Noise		Sound Power			Sound Pressure
Emissions		(L _{WAd} , bels)			(L _{pAm} , decibels)
(in accordance with					
ISO 7779 and ISO 9296) Typically Configured –		4.3			32
Idle		4.3			32
Fixed Disk – Random		4.4			33
writes	7.7				
Longevity and Upgrading	This product can be upgraded, possibly extending its useful life by several years. Upgradeable features and/or components contained in the product may include: Spare parts are available throughout the warranty period and or for up to "5" years after the end of				
	production.	ire available triroagi	loat the warranty pe	inou unu or ror up	years after the end of
Batteries		s) in this product co	mply with EU Directiv	re 2006/66/EC	
	Batteries used in the product do not contain: Mercury greater than 1ppm by weight Cadmium greater than 20ppm by weight Battery size: CR2032 (coin cell) Battery type: Lithium				
Additional Information			ith the Restrictions o	f Hazardous Subs	stances (RoHS) directive -
	2011/65/EC.				
	• This HP product is designed to comply with the Waste Electrical and Electronic Equipment (WEEE)				
	Directive – 2002/96/EC. • This product is in compliance with California Proposition 65 (State of California; Safe Drinking Water				
		forcement Act of 19		ition 65 (State of	California, Safe Drinking Water
			•	PEAT) standard at	the <gold> level, see</gold>
	http://www.			,	
			grams used in the p	roduct are marke	d per IS011469 and IS01043.
	This product contains 0% post-consumer recycled plastic (by wt.)				
			ble when properly di	isposed of at end	of life.
Packaging Materials	External:	PAPER/Corrugate	d		
	Internal:	PLASTIC/EPE (Exp	anded Polyethylene)	
		PLASTIC/Polyethy			
Material Usage	This product			bstances in exces	ss of regulatory limits (refer to
-	the HP General Specification for the Environment at				
	http://www.hp.com/hpinfo/globalcitizenship/environment/pdf/gse.pdf):				
	 Asbestos 				



	Certain Azo Colorants
	Certain Brominated Flame Retardants – may not be used as flame retardants in plastics
	• Cadmium
	Chlorinated Hydrocarbons
	Chlorinated Paraffins
	• Formaldehyde
	Halogenated Diphenyl Methanes
	Lead carbonates and sulfates
	• Lead and Lead compounds
	Mercuric Oxide Batteries
	Nickel – finishes must not be used on the external surface designed to be frequently handled or
	carried by the user.
	Ozone Depleting Substances
	Polybrominated Biphenyls (PBBs)
	Polybrominated Biphenyl Ethers (PBBEs)
	Polybrominated Biphenyl Oxides (PBBOs)
	Polychlorinated Biphenyl (PCB)
	Polychlorinated Terphenyls (PCT)
	Polyvinyl Chloride (PVC) — except for wires and cables, and certain retail packaging has been
	voluntarily removed from most applications.
	Radioactive Substances
	• Tributyl Tin (TBT), Triphenyl Tin (TPT), Tributyl Tin Oxide (TBTO)
Packaging Usage	HP follows these guidelines to decrease the environmental impact of product packaging:
	Eliminate the use of heavy metals such as lead, chromium, mercury and cadmium in packaging
	materials.
	• Eliminate the use of ozone-depleting substances (ODS) in packaging materials.
	Design packaging materials for ease of disassembly.
	Maximize the use of post-consumer recycled content materials in packaging materials.
	Use readily recyclable packaging materials such as paper and corrugated materials.
	Reduce size and weight of packages to improve transportation fuel efficiency.
	Plastic packaging materials are marked according to ISO 11469 and DIN 6120 standards.
End-of-life Management	HP Inc. offers end-of-life HP product return and recycling programs in many geographic areas. To
and Recycling	recycle your product, please go to: http://www.hp.com/go/reuse-recycle or contact your nearest HP
and necycling	sales office. Products returned to HP will be recycled, recovered or disposed of in a responsible
	manner.
	manner.
	The EU WEEE directive (2002/95/EC) requires manufacturers to provide treatment information for
	each product type for use by treatment facilities. This information (product disassembly
	instructions) is posted on the Hewlett Packard web site at: http://www.hp.com/go/recyclers. These
	instructions may be used by recyclers and other WEEE treatment facilities as well as HP OEM
	customers who integrate and re-sell HP equipment.
	Global Citizenship Report
	http://www.hp.com/hpinfo/globalcitizenship/gcreport/index.html
	Eco-label certifications
	http://www8.hp.com/us/en/hp-information/environment/ecolabels.html
	ISO 14001 certificates:
	http://www.hp.com/hpinfo/globalcitizenship/environment/pdf/PC_GBU_Product_Design_ISO_14K_
	Certificate.pdf
	and
	http://www.hp.com/hpinfo/globalcitizenship/environment/pdf/cert.pdf
	nccp.//www.np.com/npinro/globalcidzensnip/environment/pui/tert.pui

Standard Features and Configurable Components (availability may vary by country)

SERVICE AND SUPPORT

On-site Warranty¹: Three-year (3-3-3) limited warranty delivers three years of on-site, next business day² service for parts and labor and includes free support 24 x 7³. Three-year onsite and labor are not available in all countries. Service offers terms up to 5 years by choosing an optional HP Care Pack. To choose the right level of service for your HP product, visit HP Care Pack Central: http://www.hp.com/go/cpc.⁴

- 1. Terms and conditions may vary by country. Certain restrictions and exclusions apply. Other warranty variations may be offered in your region.
- 2. On-site service may be provided pursuant to a service contract between HP and an authorized HP third-party provider, and is not available in certain countries. Global service response times are based on commercially reasonable best effort and may vary by country.
- 3. Technical telephone support applies only to HP-configured and third-party HP qualified hardware and software. Toll-free calling and 24 x 7 support may not be available in some countries.
- 4. Service levels and response times for HP Care Packs may vary depending on your geographic location. Service starts on date of hardware purchase. Restrictions and limitations apply. For details, visit www.hp.com/go/cpc. HP services are governed by the applicable HP terms and conditions of service provided or indicated to Customer at the time of purchase. Customer may have additional statutory rights according to applicable local laws, and such rights are not in any way affected by the HP terms and conditions of service or the HP Limited Warranty provided with your HP Product.



Standard Features and Configurable Components (availability may vary by country)

PROCESSORS

Intel® 8th Generation Core™ Processors

All HP ProDesk & ProOne 600 G4 Business PC models featuring this technology include processors that are part of the Intel® Stable Image Platform Program (SIPP) designed to ensure the stability promise inherent in the value proposition of the HP ProDesk and ProOne 600 G4 Business PC.

Intel® Advanced Management Technology (AMT) v12¹ – An advanced set of remote management features and functionality which provides network administrators the latest and most effective tools to remotely discover, heal, and protect networked client systems regardless of the system's health or power state. AMT 12 includes the following advanced management functions:

- Support for configuration of Intel AMT 12.0 new capabilities
- No reset after provisioning
- Support changes to BIOS table 130
- Support for Microsoft Windows Server 2012 R2
- Support for New Microsoft SQL Server Versions including Standard and Enterprise editions
- Support for Intel SSD Prop 2500 Series
- Support for Intel Enterprise Digital Fence
- The Platform Discovery Utility can now discover these additional Intel products:
- Intel SSD Pro 2500 Series; Enterprise Digital Fence
- Intel Identity Protection Technology with One Time Password; Public Key Infrastructure; Multi Factor Authentication
- Intel Identity Protection Technology with Intel WiGig
- New Profile Editor and Profile Editor Plugin Interface
- New Required Permissions for Solutions Framework



^{1.} Intel® Active Management Technology requires an Intel® AMT-enabled chipset, network hardware and software, as well as connection with a power source and a corporate network connection. Setup requires configuration by the purchaser and may require scripting with the management console or further integration into existing security frameworks to enable certain functionality. It may also require modifications of implementation of new business processes.

Standard Features and Configurable Components (availability may vary by country)

DISPLAY PANEL SPECIFICATIONS¹

HP ProOne 600 G4 AIO

21.5" diagonal IPS widescreen WLED backlit anti-glare LCD (1920 x 1080)

Non-touch or optional touch

Projected Capacitive Touch supports up to 10 touch-points

Type IPS WLED Backlit LCD Active area (mm) 476.064 x 267.786

Native Resolution (HxV) 1920 x 1080

Refresh Rate 60 Hz @ 1920 x 1080

Aspect ratio 16:9

Pixel pitch (HxV)(mm) 0.24795 x 0.24795

Contrast ratio (typical) 1000:1

Brightness (typical) 250nits

Viewing angle (typical) (HxV) 178° x 178°

Backlight lamp life (to half

brightness) Color support

Up to 16.7 million colors with the use of FRC technology

Color gamut (typical) NTSC 72%

Anti-glare Yes

Default color temperature Warm (6500K)

30,000 hours minimum



^{1.} All specifications represent the typical specifications provided by HP's component manufacturers; actual performance may vary either higher or lower.

Standard Features and Configurable Components (availability may vary by country)

GRAPHICS

Memory

Intel® UHD Graphics (integrated)

Graphics Controller

Multimode capable; supports HDCP, Display Port Audio (2 streams), HBR2 link rates and Multi-DisplayPort™

Stream Technology for a maximum of 3 displays connected to any output controlled by Intel®

Graphics

Supports HDMI 2.0a features

HDMI Supports HDCP 2.2

Supports audio over HDMI

VGA VGA output

USB-C™ DP Alt Mode DisplayPort™ over the USB-C™ module

The actual amount of maximum graphics memory can be >4GB. System memory is allocated for

graphics as needed using Intel's Dynamic Video Memory Technology (DVMT), to provide an

optimal balance between graphics and system memory use.

Maximum Color Depth up to 10 bits/color

HEVC 10b Enc/Dec HW

VP9 10b Dec HW

Graphics/Video API Support HDR

Rec. 2020 DX12

AMD® Radeon™ R7 430 2 GB DP+VGA

Engine Clock 780 MHz **Memory Clock** 1100 MHz Memory Size(width) 2 GB (128-bit) **Memory Type** 128M x 32 GDDR5 Max. Resolution (VGA) 2048x1536

Max. Resolution(DP) 4096x2160@60Hz

Multi Display Support 2 displays **HDCP Compliance** Yes Rear I/O connectors(bracket) VGA+DP

Cooling(active/passive) Active fan-sink (Active cooling with dynamic speed)

Total power consumption(W) <50W

PCB form-factor with bracket LP PCB with FH/LP bracket

AMD® Radeon™ R7 430 2 GB 2DP

Engine Clock 780 MHz **Memory Clock** 1100 MHz 2 GB(128-bit) Memory Size(width) **Memory Type** 128M x 32 GDDR5 4096x2160@60Hz Max. Resolution(DP)

Multi Display Support 2 displays **HDCP Compliance** Yes



Standard Features and Configurable Components (availability may vary by country)

Rear I/O connectors(bracket) 2DP

Cooling(active/passive) Active fan-sink (Active cooling with dynamic speed)

Total power consumption(W) <50W

PCB form-factor with bracket LP PCB with FH/LP bracket

NVIDIA® GeForce® GTX1060 3 GB FH DVI-D+HDMI+3DP

 Engine Clock
 1506 MHz

 Memory Clock
 4004 MHz

 Memory Size(width)
 3 GB(192-bit)

 Memory Type
 128M x 32 GDDR5

 Max. Resolution(DVI)
 2560x1600@60Hz

 Max. Resolution(HDMI)
 4096x2160@60Hz

 Max. Resolution(DP)
 5120x3200@60Hz

Multi Display Support 4 displays

HDCP Compliance Yes

Rear I/O connectors(bracket) DVI-D+HDMI+3DP

Cooling(active/passive) Active fan-sink (Active cooling with dynamic speed)

Total power consumption(W) <120W

PCB form-factor with bracket ATX (Full height) PCB with ATX dual slot bracket

AMD® Radeon™ RX550 4GB FH 2DP+HDMI

Engine Clock 1183MHz **Memory Clock** 7 Gbps

Memory Size(width) 4 GB(128-bit)

Memory Type GDDR5

 Max. Resolution(HDMI)
 4096x2160 @ 60Hz

 Max. Resolution(DP)
 5120x2880 @ 60Hz

Multi Display Support 3 displays

HDCP Compliance Yes

Rear I/O connectors(bracket) 2DP+HDMI

Cooling(active/passive) Active fan-sink (Active cooling with dynamic speed)

Total power consumption(W) <62W

PCB form-factor with bracket ATX (Full height) PCB with ATX single slot bracket



Standard Features and Configurable Components (availability may vary by country)

AMD® Radeon™ RX580 4 GB FH 3DP+HDMI

 Engine Clock
 1266 MHz

 Memory Clock
 8 Gbps

 Memory Size(width)
 4 GB(256-bit)

 Memory Type
 128M x 32 GDDR5

 Max. Resolution(HDMI)
 4096x2160@60Hz

 Max. Resolution(DP)
 5120x3200@60Hz

Multi Display Support 4 displays

HDCP Compliance Yes

Rear I/O connectors(bracket) 3DP+HDMI

Cooling(active/passive) Active fan-sink (Active cooling with dynamic speed)

Total power consumption(W) <150W

PCB form-factor with bracket ATX (Full height) PCB with ATX dual slot bracket

AMD Radeon™ 530 with 2 GB GDDR5

Memory 2 GB 128-bit wide frame buffer operating at 1125MHz.

Controller Clock Speed AMD Radeon™ 530 GPU operating at 1024 MHz

Architecture Hybrid Graphics

AMD GPU uses Intel graphics controller for display control

Bus Connection PCIE 3.0 x8

Graphics / API support DIRECTX 12, Open GL 4.5, Open CL2.0, UVD

Display support Same as for the Intel integrated graphics solution



Standard Features and Configurable Components (availability may vary by country)

HARD DISK AND SOLID STATE STORAGE

500GB 7200RPM 3.5in SATA HDD

Capacity500 GBRotational Speed7,200 rpmInterfaceSATA 6.0 Gb/sBuffer Size16 MB

 Logical Blocks
 976,773,168

 Seek Time
 11 ms (Average)

 Height
 1 in/2.54 cm

Media diameter: 3.5 in/8.89 cm

Width Physical size: 4 in/10.2 cm
Operating Temperature 41° to 131° F (5° to 55° C)

1 TB 7200RPM 3.5in SATA HDD

Capacity 1 TB

Rotational Speed 7,200 rpm Interface SATA 6.0 Gb/s

Buffer Size 32 MB

 Logical Blocks
 1,953,525,168

 Seek Time
 11 ms (Average)

 Height
 1 in/2.54 cm

Media diameter: 3.5 in/8.89 cm

Width Physical size: 4 in/10.2 cm
Operating Temperature 41° to 131° F (5° to 55° C)

NOTE: For hard drives and solid state drives, GB = 1 billion bytes. TB = 1 trillion bytes. Actual formatted capacity is less. Up to 36 GB (for Windows 10) of system disk is reserved for the system recovery software.

2 TB 7200RPM 3.5in SATA HDD

Capacity2 TBRotational Speed7,200 rpmInterfaceSATA 6.0 Gb/s

Buffer Size 64 MB

 Seek Time
 11 ms (Average)

 Height
 1.028 in/26.11 mm

 Width
 4.0 in/101.6 mm

Operating Temperature 41° to 131° F (5° to 55° C)



Standard Features and Configurable Components (availability may vary by country)

500 GB 7200RPM 2.5in SATA HDD

Capacity 500GB

Rotational Speed 7,200 rpm

Interface SATA 6 Gb/s

Buffer Size 16 MB

Logical Blocks 976.773.168

Logical Blocks 976,773,168 **Seek Time** 12 ms (Average)

 Height
 0.267 in/6.8 mm (nominal)

 Width
 2.75 in/70 mm (nominal)

 Operating Temperature
 41° to 131° F (5° to 55° C)

NOTE: For hard drives and solid state drives, GB = 1 billion bytes. TB = 1 trillion bytes. Actual formatted capacity is less. Up to 36 GB (for Windows 10) of system disk is reserved for the system recovery software.

1 TB 7200RPM 2.5in SATA HDD

Capacity 1 TB

Rotational Speed 7,200 rpm Interface SATA 6 Gb/s **Buffer Size** 32 MB

Logical Blocks 1,953,525,168 **Seek Time** 12 ms (Average)

 Height
 0.374 in/9.5 mm (nominal)

 Width
 2.75 in/70 mm (nominal)

 Operating Temperature
 41° to 131° F (5° to 55° C)

NOTE: For hard drives and solid state drives, GB = 1 billion bytes. TB = 1 trillion bytes. Actual formatted capacity is less. Up to 36 GB (for Windows 10) of system disk is reserved for the system recovery software.

2 TB 5400RPM 2.5in SATA HDD

Capacity 2 TB

Rotational Speed 5,400 rpm **Interface** SATA 6 Gb/s **Buffer Size** 128MB

Logical Blocks 3,907,050,336 **Seek Time** 12 ms (Average)

 Height
 0.374 in/9.5 mm (nominal)

 Width
 2.75 in/70 mm (nominal)

 Operating Temperature
 41° to 131° F (5° to 55° C)



Standard Features and Configurable Components (availability may vary by country)

500 GB 7200RPM 2.5in Self Encrypted OPAL2 SATA HDD

Capacity 500 GB

Rotational Speed Self-Encrypting (SED) Solid State Drive with SATA interface

Interface SATA 6 Gb/s
Buffer Size 32 MB

Logical Blocks 976,773,168 **Seek Time** 12 ms (Average)

 Height
 0.267 in/6.8 mm (nominal)

 Width
 2.75 in/70 mm (nominal)

 Operating Temperature
 41° to 131° F (5° to 55° C)

NOTE: For hard drives and solid state drives, GB = 1 billion bytes. TB = 1 trillion bytes. Actual formatted capacity is less. Up to 36 GB (for Windows 10) of system disk is reserved for the system recovery software.

500 GB 7200RPM 2.5in Self Encrypted Federal Information Processing Standard SATA HDD

Capacity 500 GB

Rotational Speed Self-Encrypting (SED) Solid State Drive with SATA interface

InterfaceSATA 6 Gb/sBuffer Size32 MBLogical Blocks976,773,168

Logical Blocks 976,773,168 **Seek Time** 12 ms (Average)

 Height
 0.267 in/6.8 mm (nominal)

 Width
 2.75 in/70 mm (nominal)

 Operating Temperature
 41° to 131° F (5° to 55° C)



Standard Features and Configurable Components (availability may vary by country)

500 GB 5400RPM 2.5in SATA SSHD

Capacity 500 GB
Rotational Speed 5,400 rpm

Drive Type Solid State Hybrid Drive (SSHD) technology with NAND Flash

Interface SATA 6 Gb/s
Buffer Size 64 MB
NAND Flash 8GB

Seek Time 12 ms (Average)

 Height
 0.267 in/6.8 mm (nominal)

 Width
 2.75 in/70 mm (nominal)

 Operating Temperature
 41° to 131° F (5° to 55° C)

NOTE: For hard drives and solid state drives, GB = 1 billion bytes. TB = 1 trillion bytes. Actual formatted capacity is less. Up to 36 GB (for Windows 10) of system disk is reserved for the system recovery software.

1 TB 5400RPM 2.5in SATA SSHD

Capacity 1 TB

Rotational Speed 5,400 rpm

Drive Type Solid State Hybrid Drive (SSHD) technology with NAND Flash

InterfaceSATA 6 Gb/sBuffer Size64 MBNAND Flash8GB

Seek Time 12 ms (Average)

 Height
 0.374 in/9.5 mm (nominal)

 Width
 2.75 in/70 mm (nominal)

 Operating Temperature
 41° to 131° F (5° to 55° C)



Standard Features and Configurable Components (availability may vary by country)

2 TB 5400RPM 2.5in SATA SSHD

Capacity

Rotational Speed 5,400 rpm

Drive Type Solid State Hybrid Drive (SSHD) technology with NAND Flash

Interface SATA 6 Gb/s **Buffer Size** 128 MB **NAND Flash** 8GB

Seek Time 12 ms (Average)

Height 0.374 in/9.5 mm (nominal) Width 2.75 in/70 mm (nominal) 41° to 131° F (5° to 55° C) **Operating Temperature**

NOTE: For hard drives and solid state drives, GB = 1 billion bytes. TB = 1 trillion bytes. Actual formatted capacity is less. Up to 36 GB (for Windows 10) of system disk is reserved for the system recovery software.

128 GB 2.5in SATA Three Layer Cell SSD

Drive Weight <50q Capacity 128 GB Height 7mm 100.45mm Length Width 69.85mm Interface

SATA 3.0 (6Gb/s)

Performance Up to Random Read/Write = 70K/40K IOPS

Maximum Sequential Read Up to 530MB/s **Maximum Sequential Write** Up to 380MB/s **Logical Blocks** 250,069,680

Operating Temperature 0° to 70°C (32° to 158°F) [ambient temp]

Features DIPM: TRIM



Standard Features and Configurable Components (availability may vary by country)

256 GB 2.5in SATA Three Layer Cell SSD

Drive Weight<62g</td>Capacity256 GBHeight7mmLength100.45mmWidth69.85mmInterfaceSATA 3.0 (6Gb/s)

Performance Up to Random Read/Write = 55K/68K IOPS

Maximum Sequential ReadUp to 530MB/sMaximum Sequential WriteUp to 450MB/sLogical Blocks500,118,192

Operating Temperature 0° to 70°C (32° to 158°F) [ambient temp]

Features DIPM; TRIM

NOTE: For hard drives and solid state drives, GB = 1 billion bytes. TB = 1 trillion bytes. Actual formatted capacity is less. Up to 36 GB (for Windows 10) of system disk is reserved for the system recovery software.

512 GB 2.5in SATA Three Layer Cell SSD

Drive Weight<50g</td>Capacity512 GBHeight7mmLength100.45mmWidth69.85mmInterfaceSATA 3.0 (6Gb/s)

Performance Up to Random Read/Write = 92K/83K IOPS

Maximum Sequential ReadUp to 530MB/sMaximum Sequential WriteUp to 500MB/sLogical Blocks1,000,215,216

Operating Temperature 0° to 70°C (32° to 158°F) [ambient temp]

Features DIPM; TRIM



Standard Features and Configurable Components (availability may vary by country)

256 GB 2.5in SATA Self Encrypted OPAL2 Three Layer Cell SSD

 Drive Weight
 <50g</td>

 Capacity
 256 GB

 Height
 7mm

 Length
 100.45mm

 Width
 69.85mm

 Interface
 SATA 3.0 (6Gb/s)

Performance Up to Random Read/Write = 55K/80K IOPS

Maximum Sequential ReadUp to 530MB/sMaximum Sequential WriteUp to 500MB/sLogical Blocks500,118,192

Operating Temperature0° to 70°C (32° to 158°F) [ambient temp] **Features**DIPM; TRIM; TCG-OPAL2.0 security

NOTE: For hard drives and solid state drives, GB = 1 billion bytes. TB = 1 trillion bytes. Actual formatted capacity is less. Up to 36 GB (for Windows 10) of system disk is reserved for the system recovery software.

512 GB 2.5in SATA Self Encrypted OPAL2 Three Layer Cell SSD

Drive Weight<50g</td>Capacity512 GBHeight7mmLength100.45mmWidth69.85mmInterfaceSATA 3.0 (6Gb/s)

Performance Up to Random Read/Write = 92K/83K IOPS

Maximum Sequential ReadUp to 530MB/sMaximum Sequential WriteUp to 500MB/sLogical Blocks1,000,215,216

Operating Temperature 0° to 70°C (32° to 158°F) [ambient temp] **Features** DIPM; TRIM; TCG-OPAL2.0 security



Standard Features and Configurable Components (availability may vary by country)

256 GB 2.5in SATA Self Encrypted Federal Information Processing Standard SSD

 Drive Weight
 <40g</td>

 Capacity
 256 GB

 Height
 7mm

 Length
 100.45mm

 Width
 69.85mm

 Interface
 SATA 3.0 (6Gb/s)

Performance Up to Random Read/Write = 55K/83K IOPS

Maximum Sequential ReadUp to 530MB/sMaximum Sequential WriteUp to 500MB/sLogical Blocks500,118,192

Operating Temperature 0° to 70°C (32° to 158°F) [ambient temp]

Features DIPM; TRIM; FIPS 140-2 security

NOTE: For hard drives and solid state drives, GB = 1 billion bytes. TB = 1 trillion bytes. Actual formatted capacity is less. Up to 36 GB (for Windows 10) of system disk is reserved for the system recovery software.

512 GB 2.5in SATA Self Encrypted Federal Information Processing Standard SSD

Drive Weight<45g</td>Capacity512 GBHeight7mmLength100.45mmWidth69.85mmInterfaceSATA 3.0 (6Gb/s)

Performance Up to Random Read/Write = 92K/83K IOPS

Maximum Sequential ReadUp to 530MB/sMaximum Sequential WriteUp to 500MB/sLogical Blocks1,000,215,216

Operating Temperature 0° to 70°C (32° to 158°F) [ambient temp]

Features DIPM; TRIM; FIPS 140-2 security



Standard Features and Configurable Components (availability may vary by country)

128 GB M.2 2280 PCIe NVMe SSD

Drive Weight< 10g</td>Capacity128 GBHeight2.38mmLength80mmWidth22mmInterfacePCIE Gen3

Performance Up to Random Read/Write = 60K/50K IOPS

Maximum Sequential ReadUp to 1400MB/sMaximum Sequential WriteUp to 395MB/sLogical Blocks250,069,680

Operating Temperature0° to 70°C (32° to 158°F) [ambient temp] **Features**APST; ASPM L1.2; NVME spec 1.2

NOTE: For hard drives and solid state drives, GB = 1 billion bytes. TB = 1 trillion bytes. Actual formatted capacity is less. Up to 36 GB (for Windows 10) of system disk is reserved for the system recovery software.

256 GB M.2 2280 PCIe NVMe SSD

Drive Weight < 10g
Capacity 256 GB
Height 2.38mm
Length 80mm
Width 22mm
Interface PCIE Gen3

Performance Up to Random Read/Write = 120K/170K IOPS

Maximum Sequential ReadUp to 1600MB/sMaximum Sequential WriteUp to 780MB/sLogical Blocks500,118,192

Operating Temperature 0° to 70°C (32° to 158°F) [ambient temp]

Features APST; ASPM L1.2; NVME spec 1.2



Standard Features and Configurable Components (availability may vary by country)

512 GB M.2 2280 PCIe NVMe SSD

Drive Weight< 10g</td>Capacity512 GBHeight2.38mmLength80mmWidth22mmInterfacePCIE Gen3

Performance Up to Random Read/Write = 200K/180K IOPS

Maximum Sequential ReadUp to 1600MB/sMaximum Sequential WriteUp to 860MB/sLogical Blocks1,000,215,216

Operating Temperature0° to 70°C (32° to 158°F) [ambient temp] **Features**APST; ASPM L1.2; NVME spec 1.2

NOTE: For hard drives and solid state drives, GB = 1 billion bytes. TB = 1 trillion bytes. Actual formatted capacity is less. Up to 36 GB (for Windows 10) of system disk is reserved for the system recovery software.

128 GB M.2 2280 PCIe NVMe Three Layer Cell SSD

Drive Weight < 10g
Capacity 128 GB
Height 2.38mm
Length 80mm
Width 22mm
Interface PCIE Gen3

Performance Up to Random Read/Write = 140K/40K IOPS

Maximum Sequential ReadUp to 2800MB/sMaximum Sequential WriteUp to 600MB/sLogical Blocks250,069,680

Operating Temperature 0° to 70°C (32° to 158°F) [ambient temp]

Features APST; ASPM L1.2; NVME spec 1.2



Standard Features and Configurable Components (availability may vary by country)

256 GB M.2 2280 PCIe NVMe Three Layer Cell SSD

Drive Weight< 10g</td>Capacity256 GBHeight2.38mmLength80mmWidth22mmInterfacePCIE Gen3

Performance Up to Random Read/Write = 150K/180K IOPS

Maximum Sequential ReadUp to 2700MB/sMaximum Sequential WriteUp to 1000MB/sLogical Blocks500,118,192

Operating Temperature0° to 70°C (32° to 158°F) [ambient temp] **Features**APST; ASPM L1.2; NVME spec 1.2

NOTE: For hard drives and solid state drives, GB = 1 billion bytes. TB = 1 trillion bytes. Actual formatted capacity is less. Up to 36 GB (for Windows 10) of system disk is reserved for the system recovery software.

512 GB M.2 2280 PCIe NVMe Three Layer Cell SSD

Drive Weight < 10g
Capacity 512 GB
Height 2.38mm
Length 80mm
Width 22mm
Interface PCIE Gen3

Performance Up to Random Read/Write = 270K/235K IOPS

Maximum Sequential ReadUp to 2900MB/sMaximum Sequential WriteUp to 1100MB/sLogical Blocks1,000,215,216

Operating Temperature 0° to 70°C (32° to 158°F) [ambient temp]

Features APST; ASPM L1.2; NVME spec 1.2



Standard Features and Configurable Components (availability may vary by country)

1 TB M.2 2280 PCIe NVMe Three Layer Cell SSD

Drive Weight< 10g</th>Capacity1 TBHeight2.38mmLength80mmWidth22mmInterfacePCIE Gen3

Performance Up to Random Read/Write = 290K/240K IOPS

Maximum Sequential ReadUp to 2900MB/sMaximum Sequential WriteUp to 2100MB/sLogical Blocks2,000,409,264

Operating Temperature 0° to 70°C (32° to 158°F) [ambient temp] **Features** APST; ASPM L1.2; NVME spec 1.2

36 GB (for Windows 10) of system disk is reserved for the system recovery software.

NOTE: For hard drives and solid state drives, GB = 1 billion bytes. TB = 1 trillion bytes. Actual formatted capacity is less. Up to

256 GB M.2 2280 PCIe NVMe Self Encrypted OPAL2 Three Layer Cell SSD

Drive Weight < 10g
Capacity 256 GB
Height 2.38mm
Length 80mm
Width 22mm
Interface PCIE Gen3

Performance Up to Random Read/Write = 150K/180K IOPS

Maximum Sequential ReadUp to 2700MB/sMaximum Sequential WriteUp to 1000MB/sLogical Blocks500,118,192

Operating Temperature 0° to 70°C (32° to 158°F) [ambient temp]

Features APST; ASPM L1.2; NVME spec 1.2; TCG-OPAL2 security



Standard Features and Configurable Components (availability may vary by country)

512 GB M.2 2280 PCIe NVMe Self Encrypted OPAL2 Three Layer Cell SSD

Drive Weight < 10a Capacity 512 GB Height 2.38mm Length 80mm Width 22mm Interface PCIE Gen3

Performance Up to Random Read/Write = 270K/235K IOPS

Maximum Sequential Read Up to 2900MB/s **Maximum Sequential Write** Up to 1100MB/s **Logical Blocks** 1.000.215.216

Operating Temperature 0° to 70°C (32° to 158°F) [ambient temp]

Features APST; ASPM L1.2; NVME spec 1.2; TCG-OPAL2 security

NOTE: For hard drives and solid state drives, GB = 1 billion bytes. TB = 1 trillion bytes. Actual formatted capacity is less. Up to 36 GB (for Windows 10) of system disk is reserved for the system recovery software.

HP 9.5mm Slim DVD-ROM Drive

Height 9.5 mm height

Orientation Either horizontal or vertical

Interface type SATA/ATAPI

Dimensions (W x H x D) 5.04 x 0.37 x 5.0 in (128 x 9.5 x 127 mm) without bezel

Weight (max) Up to 0.31 lb (140g) without bezel

Read Speeds DVD+R/-R/+RW/

> -RW/+R DL /-R DL Up to 8X DVD-ROM Up to 8X CD-ROM, CD-R Up to 24X

CD-RW Up to 24X

Access time

(typical reads, including Random: DVD-ROM: 170 ms (typical), CD-ROM: 170 ms (typical) Full stroke: DVD-ROM: 320 ms (typical), CD-ROM: 320 ms (typical) settling)

Power Source Slimline SATA DC power receptacle

> DC Power Requirement 5 VDC ± 5%-100 mV ripple p-p DC Current 5 VDC (< 1000 mA typical, 1600 mA maximum)

Environmental conditions Temperature 41° to 122° F (5° to 50° C)

Relative Humidity 10% to 80% (operating - non-condensing)

Maximum Wet Bulb Temperature 84° F (29° C)



Standard Features and Configurable Components (availability may vary by country)

HP 9.5mm Slim DVD Writer Drive

Height 9.5 mm height

Orientation Either horizontal or vertical

Interface type SATA/ATAPI

Disc recording capacity Up to 8.5 GB DL or 4.7 GB standard

Dimensions (W x H x D) 5.04 x 0.37 x 5.0 in (128 x 9.5 x 127 mm) without bezel

 Weight (max)
 0.31 lb (140 g)

 Read Speeds
 DVD-R DL - Up to 6X

 DVD+R - Up to 8X

DVD+RW - Up to 8X DVD+R DL - Up to 6X DVD-R - Up to 8X DVD-RW - Up to 6X CD-R - Up to 24X CD-RW - Up to 10X

DVD-RW, DVD+RW - Up to 8X DVD-R DL, DVD+R DL - Up to 8X DVD+R, DVD-R - Up to 8X

DVD-ROM DL, DVD-ROM - Up to 8X

CD-ROM, CD-R - Up to 24X

CD-RW - Up to 24X

Access time

(typical reads, including

settling) Stop Time 6 seconds (typical)

Power Source Slimline SATA DC power receptacle

DC Power Requirement 5 VDC ± 5%-100 mV ripple p-p DC Current 5 VDC (< 1000 mA typical, 1600 mA maximum)

Random DVD-ROM: 170 ms (typical), CD-ROM: 170 ms (typical)

Full Stroke DVD-ROM: 320 ms (typical), CD-ROM: 320 ms (typical)

Environmental conditions Temperature 41° to 122° F (5° to 50° C)

(operating - non-condensing) Relative Humidity 10% to 80%

Maximum Wet Bulb Temperature 84° F (29° C)



Standard Features and Configurable Components (availability may vary by country)

HP 9.5mm Slim Blu-Ray Writer Drive

9.5 mm height Height

Orientation Either horizontal or vertical

Interface type SATA/ATAPI

Disc recording capacity Up to 128 GB QL, 100 GB TL, 50 GB DL or 25 GB standard SL 5.04 x 0.37 x 5.0 in (128 x 9.5 x 127 mm) without bezel Dimensions (W x H x D)

Weight (max) 0.29 lb (132 g) **Write Speeds** BD-R Up to 4X BD-RE Up to 2X

> BD-R Up to 6X BD-RE Up to 2X DVD-R Up to 8X DVD-RW Up to 6X DVD+R Up to 8X DVD+RW Up to 8X DVD-RAM Up to 5X CD-R Up to 24X CD-RW Up to 10X

Read Speeds BD-R Up to 6X

> BD-RE Up to 4X BD-ROM Up to 6X BD-R Up to 6X BD-RE Up to 6X DVD-ROM Up to 8X DVD-R Up to 8X DVD-RW Up to 8X DVD+R Up to 8X DVD+RW Up to 8X **BDMV (AACS Compliant**

Disc)

Up to 6x/2x (Read/Play) DVD-RAM Up to 5x DVD-Video (CSS Compliant Disc)

Up to 8x/4x (Read/Plav) CD-R/RW/ROM Up to 24x

CD-DA (DAE) Up to 24X/10X (Read/Play)

Random BD-ROM: 205 ms (typical), DVD-ROM: 185 ms (typical),

Access time CD-ROM: 165 ms (typical)

(typical reads, including Full Stroke BD-ROM: 350 ms (typical), DVD-ROM: 345 ms (typical),

settling)

CD-ROM: 340 ms (typical)

Source Slimline SATA DC power receptacle

DC Power Requirement 5 VDC ± 5%-100 mV ripple p-p DC Current 5 VDC -1200 mA typical, 2000 mA maximum

Temperature 41° to 122° F (5° to 50° C)

Environmental conditions Relative Humidity 10% to 80%

(operating - non-condensing) Maximum Wet Bulb Temperature 84° F (29° C)



Power

Standard Features and Configurable Components (availability may vary by country)

NETWORKING AND COMMUNICATIONS

Intel® I219-LM Gigabit Netwo	rk Connection (standard)
Connector	RJ-45
System Interface	PCI (Intel proprietary) + SMBus
Data rates supported	10 Mbit/s operation (10BASE-T; IEEE 802.3i; IEEE 802.3 clauses 13-14)
	100 Mbit/s operation (100BASE-TX; IEEE 802.3u; IEEE 802.3 clauses 21-30)
	1000 Mbit/s operation (1000BASE-T; IEEE 802.3ab; IEEE 802.3 clauses 40)
	Auto-Negotiation (Automatic Speed Selection)
	Full Duplex Operation at all Speeds, Half Duplex operation at 10 and 100 Mbit/s
IEEE Compliance	IEEE 802.1p QoS (Quality of Service) Support
	IEEE 802.1q VLAN support
	IEEE 802.3x Flow Control (IEEE 802.3 clauses 31-32; configurable)
	IEEE 802.3az EEE (Energy Efficient Ethernet)
Performance	TCP/IP/UDP Checksum Offload (configurable)
	Protocol Offload (ARP & NS)
	Large send offload and Giant send offload
	Receiving Side Scaling
	Jumbo Frame 9K
Power consumption	Cable Disconnection: 25mW
	100Mbps Full Run: 450mW
	1000bp Full Run: 1000mW
	WoL Enable(S3/S4/S5): 50mW
	WoL Disable(S3/S4/S5): 25mW
Power	ACPI compliant – multiple power modes
Management	Situation-sensitive features reduce power consumption
	Advanced link down power saving for reducing link down power consumption
Management Interface	Auto MDI/MDIX Crossover cable detection
IT Manageability	Wake-on-LAN from standby and hibernation (Magic Packet and Microsoft Wake-Up Frame);
	Wake-on-LAN from off (Magic Packet only)
	PXE 2.1 Remote Boot
	Statistics Gathering (SNMP MIB II, Ethernet-like MIB, Ethernet MIB (802.3x, clause 30))
	Comprehensive diagnostic and configuration software suite
	Virtual Cable Doctor for Ethernet cable status
Security & Manageability	Intel® vPro™ support with appropriate Intel® chipset components

Intel® I210-T1 PCIe x1 Gigabi	t Network Interface Card (optional)
Connector	RJ-45
System Interface	PCI (Intel proprietary) + SMBus
Data rates supported	10 Mbit/s operation (10BASE-T; IEEE 802.3i; IEEE 802.3 clauses 13-14)
	100 Mbit/s operation (100BASE-TX; IEEE 802.3u; IEEE 802.3 clauses 21-30)
	1000 Mbit/s operation (1000BASE-T; IEEE 802.3ab; IEEE 802.3 clauses 40)
	Auto-Negotiation (Automatic Speed Selection)
	Full Duplex Operation at all Speeds, Half Duplex operation at 10 and 100 Mbit/s
IEEE Compliance	IEEE 802.1p QoS (Quality of Service) Support
	IEEE 802.1q VLAN support
	IEEE 802.3x Flow Control (IEEE 802.3 clauses 31-32; configurable)
	IEEE 802.3az EEE (Energy Efficient Ethernet)
Performance	TCP/IP/UDP Checksum Offload (configurable)
	Protocol Offload (ARP & NS)
	Large send offload and Giant send offload
	Receiving Side Scaling
	Jumbo Frame 9K



Power consumption	Cable Disconnetion: 25mW
•	100Mbps Full Run: 450mW
	1000bp Full Run: 1000mW
	WoL Enable(\$3/\$4/\$5): 50mW
	WoL Disable(S3/S4/S5): 25mW
Power	ACPI compliant – multiple power modes
Management	Situation-sensitive features reduce power consumption
-	Advanced link down power saving for reducing link down power consumption
Management Interface	Auto MDI/MDIX Crossover cable detection
IT Manageability	Wake-on-LAN from standby and hibernation (Magic Packet and Microsoft Wake-Up Frame);
	Wake-on-LAN from off (Magic Packet only)
	PXE 2.1 Remote Boot
	Statistics Gathering (SNMP MIB II, Ethernet-like MIB, Ethernet MIB (802.3x, clause 30))
	Comprehensive diagnostic and configuration software suite
	Virtual Cable Doctor for Ethernet cable status
Security & Manageability	Intel® vPro™ support with appropriate Intel® chipset components

Intel® 9560 802.11ac 2x2 with Bluetooth® M.2 Combo Card vPro™		
Wireless LAN Standards	IEEE 802.11a	
	IEEE 802.11b	
	IEEE 802.11g	
	IEEE 802.11n	
	IEEE 802.11ac	
Interoperability	Wi-Fi certified	
Frequency Band	802.11b/g/n	
	• 2.402 – 2.482 GHz	
	802.11a/n	
	• 4.9 – 4.95 GHz (Japan)	
	• 5.15 – 5.25 GHz	
	• 5.25 – 5.35 GHz	
	• 5.47 – 5.725 GHz	
	• 5.825 – 5.850 GHz	
Data Rates	• 802.11b: 1, 2, 5.5, 11 Mbps	
	• 802.11g: 6, 9, 12, 18, 24, 36, 48, 54 Mbps	
	• 802.11a: 6, 9, 12, 18, 24, 36, 48, 54 Mbps	
	• 802.11n: MCS 0 ~ MCS 15, (20MHz, and 40MHz)	
	• 802.11ac: MCS0 ~ MCS9, (1SS, and 2SS) (20MHz, 40MHz, ,80MHz & 160MHz)	
Modulation	Direct Sequence Spread Spectrum	
	BPSK, QPSK, CCK, 16-QAM, 64-QAM, 256-QAM	
Security	• IEEE and WiFi compliant 64 / 128 bit WEP encryption for a/b/g mode only	
	AES-CCMP: 128 bit in hardware	
	802.1x authentication	
	• WPA, WPA2: 802.1x. WPA-PSK, WPA2-PSK, TKIP, and AES.	
	WPA2 certification	
	• IEEE 802.11i	
	 Cisco Certified Extensions, all versions through CCX4 and CCX Lite 	
	• WAPI	
Network Architecture	Ad-hoc (Peer to Peer)	
Models	Infrastructure (Access Point Required)	
Roaming	IEEE 802.11 compliant roaming between access points	
Output Power	• 802.11b: +18.5dBm minimum	
	• 802.11g : +17.5dBm minimum	
	• 802.11a: +18.5dBm minimum	
	• 802.11n HT20(2.4GHz): +15.5dBm minimum	



	• 802.11n HT40(2.	.4GHz): +14.5dBm minimum	
	• 802.11n HT20(5GHz): +15.5dBm minimum		
	• 802.11n HT40(5GHz): +14.5dBm minimum		
	• 802.11ac VHT80	(5GHz): +11.5dBm minimum	
	• 802.11ac VHT16	O(5GHz): +11.5dBm minimum	
Power Consumption	Transmit mode 2	2.0 W	
•	Receive mode 1.	6 W	
	• Idle mode (PSP)	180 mW (WLAN Associated)	
	• Idle mode 50 mV	V (WLAN unassociated)	
	Connected Stand		
	• Radio disabled 8		
Power Management	ACPI and PCI Expre	ess compliant power management	
	802.11 compliant	power saving mode	
Receiver Sensitivity	802.11b, 1Mbps:	-93.5dBm maximum	
	802.11b, 11Mbps	: -84dBm maximum	
	802.11a/g, 6Mbps	: -86dBm maximum	
	802.11a/g, 54Mbp	os : -72dBm maximum	
	802.11n, MCS07:	-67dBm maximum	
	802.11n, MCS15:	-64dBm maximum	
	802.11ac, MCS0:-	-84dBm maximum	
	802.11ac, MCS9:-		
Antenna type	High efficiency antenna with spatial diversity, mounted in the display enclosure		
	Two embedded du	ial hand 2 4/5 GHz antennas are provided to the card to support WI AN	
	Two embedded dual band 2.4/5 GHz antennas are provided to the card to support WLAN MIMO communications and Bluetooth communications		
Form Factor	PCI-Express M.2 MiniCard		
Dimensions			
Weight	Type 2230 : 2.3 x 22.0 x 30.0 mm		
Operating Voltage	Type 2230 : 2.8g 3.3v +/- 9%		
Temperature	Operating	14° to 158° F (–10° to 70° C)	
remperature	Non-operating	-40° to 176° F (-40° to 80° C)	
Humidity		10% to 90% (non-condensing)	
numicity	Operating	5% to 95% (non-condensing)	
Altitude	Non-operating Operating	0 to 10,000 ft (3,048 m)	
Attitude			
LED Activity	Non-operating	0 to 50,000 ft (15,240 m)	
LED Activity		o OFF; LED White – Radio ON	
HP Integrated Module with Blueto		3	
Bluetooth® Specification	4.0/4.1/4.2/5.0 Coi	mpliant	
Frequency Band	2402 to 2480 MHz		
Number of Available Channels	Legacy : 0~79 (1 MI	Hz/CH)	
	BLE: 0~39 (2 MHz/	CH)	
Data Rates and Throughput	Legacy : 3 Mbps dat	ta rate; throughput up to 2.17 Mbps	
	BLE : 1 Mbps data rate; throughput up to 0.2 Mbps		
	Legacy: Synchronous Connection Oriented links up to 3, 64 kbps, voice channels		
	Legacy: Asynchronous Connection Less links 2178.1 kbps/177.1 kbps asymmetric (3-DH5) or 864 kbps symmetric (3-EV5)		
- · · · · · · · · · · · · · · · · · · ·			
Transmit Power		mponent shall operate as a Class II Bluetooth® device with a maximum +4 dBm for BR and EDR.	
Power Consumption	Peak (Tx) 330 mW		
•	Peak (Rx) 230 mW		
	Selective Suspend	17 mW	



Bluetooth® Software Supported Link Topology	Microsoft Windows Bluetooth® Software
Power Management	Microsoft Windows ACPI, and USB Bus Support
Certifications	FCC (47 CFR) Part 15C, Section 15.247 & 15.249
	ETS 300 328, ETS 300 826
	Low Voltage Directive IEC950
	UL, CSA, and CE Mark
Bluetooth Profiles Supported	BT4.1-ESR 5/6/7 Compliance
	LE Link Layer Ping
	LE Dual Mode
	LE Link Layer
	LE Low Duty Cycle Directed Advertising
	LE L2CAP Connection Oriented Channels
	Train Nudging & Interlaced Scan
	BT4.2 ESR08 Compliance
	LE Secure Connection- Basic/Full
	LE Privacy 1.2 –Link Layer Privacy
	LE Privacy 1.2 –Extended Scanner Filter Policies
	LE Data Packet Length Extension
	FAX Profile (FAX)
	Basic Imaging Profile (BIP)2
	Headset Profile (HSP)
	Hands Free Profile (HFP)
	Advanced Audio Distribution Profile (A2DP)
Security & Manageability	Intel® vPro™ support with appropriate Intel® chipset components

	Bluetooth® M.2 Combo Card non-vPro™
Wireless LAN Standards	IEEE 802.11a
	IEEE 802.11b
	IEEE 802.11g
	IEEE 802.11n
	IEEE 802.11ac
Interoperability	Wi-Fi certified
Frequency Band	802.11b/g/n
	• 2.402 – 2.482 GHz
	802.11a/n
	• 4.9 – 4.95 GHz (Japan)
	• 5.15 – 5.25 GHz
	• 5.25 – 5.35 GHz
	• 5.47 – 5.725 GHz
	• 5.825 – 5.850 GHz
Data Rates	• 802.11b: 1, 2, 5.5, 11 Mbps
	• 802.11g: 6, 9, 12, 18, 24, 36, 48, 54 Mbps
	• 802.11a: 6, 9, 12, 18, 24, 36, 48, 54 Mbps
	• 802.11n: MCS 0 ~ MCS 15, (20MHz, and 40MHz)
	• 802.11ac : MCS0 ~ MCS9, (1SS, and 2SS) (20MHz, 40MHz, , 80MHz & 160MHz)
Modulation	Direct Sequence Spread Spectrum
	BPSK, QPSK, CCK, 16-QAM, 64-QAM, 256-QAM
Security	• IEEE and WiFi compliant 64 / 128 bit WEP encryption for a/b/g mode only
	AES-CCMP: 128 bit in hardware
	• 802.1x authentication
	• WPA, WPA2: 802.1x. WPA-PSK, WPA2-PSK, TKIP, and AES.
	WPA2 certification



	• IEEE 802.11i		
	Cisco Certified Extensions, all versions through CCX4 and CCX Lite		
	• WAPI		
Network Architecture	Ad-hoc (Peer to Peer)		
Models	Infrastructure (Access Point Required)		
Roaming	IEEE 802.11 compliant roaming between access points		
Output Power	• 802.11b : +18.50		
output rowei	• 802.11g: +17.5c		
	• 802.11a: +18.50		
		.4GHz) : +15.5dBm minimum	
		.4GHz): +14.5dBm minimum	
	• 802.11n HT20(5GHz) : +15.5dBm minimum		
		GHz) : +14.5dBm minimum	
		(5GHz): +11.5dBm minimum	
		O(5GHz): +11.5dBm minimum	
Power Consumption	Transmit mode2		
• • • • • • • • • • • • • • • • • • • •	Receive mode		
		180 mW (WLAN Associated)	
	• Idle mode 50 mV	V (WLAN unassociated)	
	Connected Stand	lby 10mW	
	• Radio disabled 8		
Power Management	ACPI and PCI Expre	ess compliant power management	
-	802.11 compliant	power saving mode	
Receiver Sensitivity	802.11b, 1Mbps : -93.5dBm maximum		
-	802.11b, 11Mbps	: -84dBm maximum	
	802.11a/g, 6Mbps	:-86dBm maximum	
	802.11a/g, 54Mbp	os : -72dBm maximum	
	802.11n, MCS07:	-67dBm maximum	
	802.11n, MCS15 : -64dBm maximum 802.11ac, MCS0 : -84dBm maximum		
		-59dBm maximum	
Antenna type	High efficiency antenna with spatial diversity, mounted in the display enclosure		
		ial band 2.4/5 GHz antennas are provided to the card to support WLAN	
		MIMO communications and Bluetooth communications	
Form Factor	PCI-Express M.2 M		
Dimensions	Type 2230: 2.3 x 2	22.0 x 30.0 mm	
Weight	Type 2230: 2.8g		
Operating Voltage	3.3v +/- 9%		
Temperature	Operating	14° to 158° F (–10° to 70° C)	
	Non-operating	-40° to 176° F (-40° to 80° C)	
Humidity	Operating	10% to 90% (non-condensing)	
	Non-operating	5% to 95% (non-condensing)	
Altitude	Operating	0 to 10,000 ft (3,048 m)	
	Non-operating	0 to 50,000 ft (15,240 m)	
LED Activity		LED Amber – Radio OFF; LED White – Radio ON	
HP Integrated Module with Bluet	ooth® 4.0/4.1/4.2/5.0 \	Wireless Technology	
Bluetooth® Specification	4.0/4.1/4.2/5.0 Cor	mpliant	
Frequency Band	2402 to 2480 MHz	·	
Number of Available Channels	Legacy : 0~79 (1 MHz/CH)		
namber of Available Clialities	BLE : 0~39 (2 MHz/		
Data Dates and Three-share			
Data Rates and Throughput		ta rate; throughput up to 2.17 Mbps	
	BLE : 1 Mbps data rate; throughput up to 0.2 Mbps		
	Legacy : Synchrono	ous Connection Oriented links up to 3, 64 kbps, voice channels	



	Legacy : Asynchronous Connection Less links 2178.1 kbps/177.1 kbps asymmetric (3-DH5)
	or 864 kbps symmetric (3-EV5)
Transmit Power	The Bluetooth® component shall operate as a Class II Bluetooth® device with a maximum transmit power of +4 dBm for BR and EDR.
Power Consumption	Peak (Tx) 330 mW
	Peak (Rx) 230 mW
	Selective Suspend 17 mW
Bluetooth® Software Supported Link Topology	Microsoft Windows Bluetooth® Software
Power Management	Microsoft Windows ACPI, and USB Bus Support
Certifications	FCC (47 CFR) Part 15C, Section 15.247 & 15.249
	ETS 300 328, ETS 300 826
	Low Voltage Directive IEC950
	UL, CSA, and CE Mark
Bluetooth Profiles Supported	BT4.1-ESR 5/6/7 Compliance
	LE Link Layer Ping
	LE Dual Mode
	LE Link Layer
	LE Low Duty Cycle Directed Advertising
	LE L2CAP Connection Oriented Channels
	Train Nudging & Interlaced Scan
	BT4.2 ESR08 Compliance
	LE Secure Connection- Basic/Full
	LE Privacy 1.2 –Link Layer Privacy
	LE Privacy 1.2 –Extended Scanner Filter Policies
	LE Data Packet Length Extension
	FAX Profile (FAX)
	Basic Imaging Profile (BIP)2
	Headset Profile (HSP)
	Hands Free Profile (HFP)
	Advanced Audio Distribution Profile (A2DP)

Realtek RTL8822BE 802.11ac 2x2 with Bluetooth® M.2 Combo Card		
Wireless LAN Standards	IEEE 802.11a	
	IEEE 802.11b	
	IEEE 802.11g	
	IEEE 802.11n	
	IEEE 802.11ac	
Interoperability	Wi-Fi certified	
Frequency Band	802.11b/g/n	
	• 2.402 – 2.482 GHz	
	802.11a/n	
	• 4.9 – 4.95 GHz (Japan)	
	• 5.15 – 5.25 GHz	
	• 5.25 – 5.35 GHz	
	• 5.47 – 5.725 GHz	
	• 5.825 – 5.850 GHz	
Data Rates	• 802.11b: 1, 2, 5.5, 11 Mbps	
	• 802.11g: 6, 9, 12, 18, 24, 36, 48, 54 Mbps	
	• 802.11a: 6, 9, 12, 18, 24, 36, 48, 54 Mbps	
	• 802.11n: MCS 0 ~ MCS 15, (20MHz, and 40MHz)	
	• 802.11ac : MCS0 ~ MCS9, (1SS, and 2SS) (20MHz, 40MHz & 80MHz)	
Modulation	Direct Sequence Spread Spectrum	
	BPSK, QPSK, CCK, 16-QAM, 64-QAM, 256-QAM	



Security	• IEEE and WiFi compliant 64 / 128 bit WEP encryption for a/b/g mode only	
•	• AES-CCMP: 128 bit in hardware	
	802.1x authentication	
	• WPA, WPA2: 802.1x. WPA-PSK, WPA2-PSK, TKIP, and AES.	
	WPA2 certification	
	• IEEE 802.11i	
	Cisco Certified Extensions, all versions through CCX4 and CCX Lite	
	• WAPI	
Network Architecture	Ad-hoc (Peer to Peer)	
Models	Infrastructure (Access Point Required)	
Roaming	IEEE 802.11 compliant roaming between access points	
Output Power	• 802.11b: +18.5dBm minimum	
	• 802.11g: +17.5dBm minimum	
	• 802.11a: +18.5dBm minimum	
	• 802.11n HT20(2.4GHz) : +15.5dBm minimum	
	• 802.11n HT40(2.4GHz) : +14.5dBm minimum	
	• 802.11n HT20(5GHz): +15.5dBm minimum	
	• 802.11n HT40(5GHz): +14.5dBm minimum	
	• 802.11ac VHT80(5GHz) : +11.5dBm minimum	
	• 802.11ac VHT160(5GHz) : +11.5dBm minimum	
Power Consumption	• Transmit mode2.0 W	
	• Receive mode 1.6 W	
	• Idle mode (PSP) 180 mW (WLAN Associated)	
	• Idle mode 50 mW (WLAN unassociated)	
	Connected Standby 10mW	
	Radio disabled 8 mW	
Power Management	ACPI and PCI Express compliant power management	
	802.11 compliant power saving mode	
Receiver Sensitivity	802.11b, 1Mbps : -93.5dBm maximum	
	802.11b, 11Mbps : -84dBm maximum	
	802.11a/g, 6Mbps : -86dBm maximum	
	802.11a/g, 54Mbps : -72dBm maximum	
	802.11n, MCS07 : -67dBm maximum 802.11n, MCS15 : -64dBm maximum 802.11ac, MCS0 : -84dBm maximum 802.11ac, MCS9 : -59dBm maximum	
Antenna type	High efficiency antenna with spatial diversity, mounted in the display enclosure	
Antenna type	High efficiency afferina with spatial diversity, modified in the display efficiosure	
	Two embedded dual band 2.4/5 GHz antennas are provided to the card to support WLAN	
	MIMO communications and Bluetooth communications	
Form Factor	PCI-Express M.2 MiniCard	
Dimensions	Type 2230: 2.3 x 22.0 x 30.0 mm	
Weight	Type 2230: 2.8g	
Operating Voltage	3.3v +/- 9%	
Temperature	Operating 14° to 158° F (–10° to 70° C)	
i cilipei acai e	Non-operating -40° to 176° F (-40° to 80° C)	
Humidity	Operating 10% to 90% (non-condensing)	
	Non-operating 5% to 95% (non-condensing)	
Altitude	Operating 5% to 95% (non-condensing) Operating 0 to 10,000 ft (3,048 m)	
nutuue	Non-operating	
LED Activity	LED Amber – Radio OFF; LED White – Radio ON	
	·	
<u> </u>	etooth 4.0/4.1/4.2 Wireless Technology	
Bluetooth® Specification	4.0/4.1/4.2 Compliant	
Frequency Band	2402 to 2480 MHz	



Number of Available Channels	Legacy : 0~79 (1 MHz/CH) BLE : 0~39 (2 MHz/CH)
Data Rates and Throughput	Legacy : 3 Mbps data rate; throughput up to 2.17 Mbps
	BLE : 1 Mbps data rate; throughput up to 0.2 Mbps
	Legacy : Synchronous Connection Oriented links up to 3, 64 kbps, voice channels. Legacy : Asynchronous Connection Less links 2178.1 kbps/177.1 kbps asymmetric (3-DH5) or 864 kbps symmetric (3-EV5)
Transmit Power	The Bluetooth component shall operate as a Class II Bluetooth device with a maximum transmit power of + 4 dBm for BR and EDR.
Power Consumption	Peak (Tx) 330 mW Peak (Rx) 230 mW Selective Suspend 17 mW
Electrical Interface	USB 2.0 compliant
Bluetooth® Software Supported Link Topology	Microsoft Windows Bluetooth® Software
Power Management	Microsoft Windows ACPI, and USB Bus Support
Certifications	FCC (47 CFR) Part 15C, Section 15.247 & 15.249 ETS 300 328, ETS 300 826 Low Voltage Directive IEC950 UL, CSA, and CE Mark
Bluetooth Profiles Supported	BT4.1-ESR 5/6/7 Compliance LE Link Layer Ping LE Dual Mode LE Link Layer LE Low Duty Cycle Directed Advertising LE L2CAP Connection Oriented Channels Train Nudging & Interlaced Scan BT4.2 ESR08 Compliance LE Secure Connection- Basic/Full LE Privacy 1.2 –Link Layer Privacy LE Privacy 1.2 –Extended Scanner Filter Policies LE Data Packet Length Extension FAX Profile (FAX) Basic Imaging Profile (BIP)2 Headset Profile (HSP) Hands Free Profile (HFP) Advanced Audio Distribution Profile (A2DP)

Realtek RTL8821CE 802.11ac 1	Realtek RTL8821CE 802.11ac 1x1 with Bluetooth® M.2 Combo Card		
Wireless LAN Standards	IEEE 802.11a		
	IEEE 802.11b		
	IEEE 802.11g		
	IEEE 802.11n		
	IEEE 802.11ac		
Interoperability	Wi-Fi certified		
Frequency Band	802.11b/g/n		
	• 2.402 – 2.482 GHz		
	802.11a/n		
	• 4.9 – 4.95 GHz (Japan)		
	• 5.15 – 5.25 GHz		
	• 5.25 – 5.35 GHz		
	• 5.47 – 5.725 GHz		
	• 5.825 – 5.850 GHz		
Data Rates	• 802.11b: 1, 2, 5.5, 11 Mbps		
	• 802.11g: 6, 9, 12, 18, 24, 36, 48, 54 Mbps		



	T		
	• 802.11a: 6, 9, 12, 18, 24, 36, 48, 54 Mbps		
	• 802.11n: MCS 0 ~ MCS 15, (20MHz, and 40MHz)		
	• 802.11ac : MCS0 ~ MCS9, (1SS, and 2SS) (20MHz, 40MHz, and 80MHz) Direct Sequence Spread Spectrum		
Modulation		•	
		6-QAM, 64-QAM, 256-QAM	
Security		npliant 64 / 128 bit WEP encryption for a/b/g mode only	
	• AES-CCMP: 128 bi		
	802.1x authentications		
	-	.1x. WPA-PSK, WPA2-PSK, TKIP, and AES.	
	WPA2 certification		
	• IEEE 802.11i		
		tensions, all versions through CCX4 and CCX Lite	
	• WAPI		
Network Architecture	Ad-hoc (Peer to Pe	•	
Models	1	ess Point Required)	
Roaming		iant roaming between access points	
Output Power	• 802.11b: +14dBr		
	• 802.11g: +12dBn		
	• 802.11a: +12dBn		
	The second secon	4GHz): +12dBm minimum	
	The second secon	4GHz): +12dBm minimum	
	The second secon	GHz): +10dBm minimum	
	·	GHz): +10dBm minimum	
		5GHz): +10dBm minimum	
Power Consumption	• Transmit mode2.		
	 Receive mode 1.6 W Idle mode (PSP) 180 mW (WLAN Associated) Idle mode 50 mW (WLAN unassociated) Connected Standby 10mW 		
	• Radio disabled 8 mW		
Power Management	ACPI and PCI Express compliant power management		
	802.11 compliant power saving mode		
Receiver Sensitivity	802.11b, 1Mbps : -93.5dBm maximum		
		-84dBm maximum	
	802.11a/g, 6Mbps : -86dBm maximum		
	802.11a/g, 54Mbps : -72dBm maximum		
	802.11n, MCS07 : -67dBm maximum		
	802.11n, MCS15: -		
	802.11ac, MCS0: -84dBm maximum		
	802.11ac, MCS9: -59dBm maximum		
Antenna type	High efficiency anto		
	One embedded dual band 2.4/5 GHz antenna is provided to the card to support WLAN		
Form Fostor	communications and Bluetooth communications		
Form Factor	PCI-Express M.2 MiniCard		
Dimensions	Type 2230 : 2.3 x 22.0 x 30.0 mm		
Weight	Type 2230: 2.8g		
Operating Voltage	3.3v +/- 9%	140 +- 1500 5 (100 +- 700 5)	
Temperature	Operating	14° to 158° F (-10° to 70° C)	
	Non-operating —40° to 176° F (–40° to 80° C)		
Humidity	Operating 10% to 90% (non-condensing)		
A1.0. 1	Non-operating	5% to 95% (non-condensing)	
Altitude	Operating	0 to 10,000 ft (3,048 m)	
	Non-operating 0 to 50,000 ft (15,240 m)		
LED Activity		o OFF; LED White – Radio ON	
HP Integrated Module with Bluetoot	h® 4.0/4.1/4.2 Wirel	less Technology	



T	
4.0/4.1/4.2 Compliant	
2402 to 2480 MHz	
Legacy : 0~79 (1 MHz/CH)	
BLE: 0~39 (2 MHz/CH)	
Legacy : 3 Mbps data rate; throughput up to 2.17 Mbps	
BLE : 1 Mbps data rate; throughput up to 0.2 Mbps	
Legacy: Synchronous Connection Oriented links up to 3, 64 kbps, voice channels Legacy: Asynchronous Connection Less links 2178.1 kbps/177.1 kbps asymmetric (3-DH5) or 864 kbps symmetric (3-EV5)	
The Bluetooth® component shall operate as a Class II Bluetooth® device with a maximum transmit power of +4 dBm for BR and EDR.	
Peak (Tx) 330 mW	
Peak (Rx) 230 mW	
Selective Suspend 17 mW	
USB 2.0 compliant	
Microsoft Windows Bluetooth® Software	
Microsoft Windows ACPI, and USB Bus Support	
ETS 300 328, ETS 300 826	
Low Voltage Directive IEC950	
UL, CSA, and CE Mark	
BT4.1-ESR 5/6/7 Compliance	
LE Link Layer Ping	
LE Dual Mode	
LE Link Layer	
LE Low Duty Cycle Directed Advertising	
LE L2CAP Connection Oriented Channels	
Train Nudging & Interlaced Scan	
BT4.2 ESR08 Compliance	
LE Secure Connection- Basic/Full	
LE Privacy 1.2 –Link Layer Privacy LE Privacy 1.2 –Extended Scanner Filter Policies	
LE Data Packet Length Extension	
FAX Profile (FAX)	
Basic Imaging Profile (BIP)2	
Headset Profile (HSP)	
Hands Free Profile (HFP)	
Advanced Audio Distribution Profile (A2DP)	



Standard Features and Configurable Components (availability may vary by country)

I/O DEVICES

HP USB Business Slim Standalone Wired Keyboard			
Physical Characteristics	Keys	104, 105, 106, 107, 109 layout (depending upon country)	
	Dimensions (L x W x H)	171.97 x 68.35 x 8.27 in (436.8± 1.5 x 137.6± 1.0 x 21.0± 1.0 cm)	
	Weight	1.32 lb (0.6± 0.08 kg)	
	Operating voltage	4.4-5.25VDC	
	Power consumption	50-mA maximum (with 5 VDC power supplied and three LEDs ON)	
Electrical	System interface	USB or PS/2	
	ESD	Contact Discharge: 2, 4,6,8KV Air Discharge: 2, 4, 8,10,12.5KV	
	EMI - RFI	Conforms to FCC rules for a Class B computing device	
	Keycaps	Low-profile design	
	Switch actuation	60±12.5g nominal peak force with tactile feedback	
Mechanical	Switch life	10 million keystrokes (Life tester)	
mechanicat	Switch type	Contamination-resistant switch membrane	
	Key-leveling mechanisms	For all double-wide and greater-length keys	
	Cable length	6 ft (1.8 m)	
	Acoustics	43-dBA maximum sound pressure level	
	Operating temperature	50° to 122° F (10° to 50° C)	
	Non-operating temperature	Minus 30 degrees to 60 degrees Celsius	
	Operating humidity	10% to 90% (non-condensing at ambient)	
	Non-operating humidity	20% to 80% (non-condensing at ambient)	
Environmental	Operating shock	40 g, six surfaces	
	Non-operating shock	80 g, six surfaces	
	Operating vibration	2-g peak acceleration	
	Non-operating vibration	4-g peak acceleration	
	Drop (out of box)	26 in (66 cm) on carpet, six-drop sequence	
	Drop (in box)	30 in (76.2 cm) on concrete, 16-drop sequence	
Approvals	UL, FCC, CE Mark, TUV GS, VCCI	UL, FCC, CE Mark, TUV GS, VCCI, BSMI, C-Tick, KC	
Ergonomic compliance	ANSI HFS 100, ISO 9241-4, and	ITUVGS	



iii oob basiiicss siiii	n Wired SmartCard CCID K	<u> </u>	
Physical Characteristics	Keys	104, 105, 109 layout (depending upon country)	
	Dimensions (L x W x H)	17.34 x 5.68 x 0.78in (440.6 x 144.5 x 1.98 cm)	
	Weight	1.32 lb (598g)	
	Operating voltage	5 VDC, +/-5%	
	Power consumption	100mA (All LED on)	
lectrical	System interface	USB Type A plug connector	
	ESD	Contact Discharge: 8 KV Air Discharge: 12.5 KV	
	EMI - RFI	Conforms to FCC rules for a Class B computing device	
	Keycaps	Low-profile design	
	Switch actuation	60±10g nominal peak force with tactile feedback	
Acchanical	Switch life	10 million keystrokes (Life tester)	
1echanical	Switch type	Contamination-resistant switch membrane	
	Key-leveling mechanisms	For all double-wide and greater-length keys	
	Cable length	6 ft (1.8 m)	
	Acoustics	43-dBA maximum sound pressure level	
	Operating temperature	50° to 122° F (10° to 50° C)	
	Non-operating temperature	-22° to 140° F (-30° to 60° C)	
	Operating humidity	10% to 90% (non-condensing at ambient)	
	Non-operating humidity	20% to 80% (non-condensing at ambient)	
invironmental	Operating shock	40 g, six surfaces	
	Non-operating shock	80 g, six surfaces	
	Operating vibration	2-g peak acceleration	
	Non-operating vibration	4-g peak acceleration	
	Drop (out of box)	26 in (66 cm) on carpet, six-drop sequence	
	Drop (in box)	30 in (76.2 cm) on concrete, 16-drop sequence	
Approvals	CE Marking, TUV, EAC, FCC, cUL	CE Marking, TUV, EAC, FCC, cULus/CSAus, ICES, RCM, VCCI, KCC, BSMI, KCC, EAC, ICES, RCM	
rgonomic compliance	ISO 9241-4, TUVGS	ISO 9241-4, TUVGS	



HP USB & PS/2 Wash	able Standalone Wired Ke	<u>-</u>	
Physical Characteristics	Keys	104, 105 layout (depending upon country)	
	Dimensions (L x W x H)	17.68 x 6.68 x 1.22 in (449.18 x 169.66 x31.2 mm)	
	Weight	1.57 lb (710g)	
	Operating voltage	5V +- 5%	
	Power consumption	50mA	
Electrical	System interface	USB Type A plug connector	
	ESD	Contact Discharge: 8 KV Air Discharge: 15 KV	
	EMI - RFI	Conforms to FCC rules for a Class B computing device	
	Keycaps	Low-profile design	
	Switch actuation	55±10g nominal peak force with tactile feedback	
Mechanical	Switch life	20 million keystrokes (Life tester)	
rieciiaiiicat	Switch type	Contamination-resistant switch membrane	
	Key-leveling mechanisms	For all double-wide and greater-length keys	
	Cable length	7.2 ft (2.2 m)	
	Acoustics	43-dBA maximum sound pressure level	
	Operating temperature	50° to 122° F (10° to 50° C)	
	Non-operating temperature	-4° to 149° F (-20° to 65° C)	
	Operating humidity	10% to 95% (non-condensing at ambient)	
	Non-operating humidity	0% to 95% (non-condensing at ambient)	
Environmental	Operating shock	40 g, six surfaces	
	Non-operating shock	80 g, six surfaces	
	Operating vibration	2-g peak acceleration	
	Non-operating vibration	4-g peak acceleration	
	Drop (out of box)	26 in (66 cm) on carpet, six-drop sequence	
	Drop (in box)	30 in (76.2 cm) on concrete, 16-drop sequence	
Approvals	UL, cUL, FCC, CE, TUV GS, VCCI,	UL, cUL, FCC, CE, TUV GS, VCCI, BSMI, C-Tick, KCC, USB-IF, WHQL, EN/IEC 60601-1, IP66/NEMA4X	
Ergonomic compliance	ANSI HFS 100, ISO 9241-4, and TUVGS		



HP Premium Standalo	one Wireless Keyboard		
Physical Characteristics	Keys	104, 105 layout (depending upon country)	
	Dimensions (L x W x H)	17.04 x 5.55 x 0.52 in (433 x 141 x13.2 mm)	
	Weight	1.54 lb (698g)	
	Operating voltage	5 VDC, +/-5%	
	Power consumption	35mA (All LED on)	
Electrical	System interface	USB Type A plug connector	
	ESD	Contact Discharge: 8 KV Air Discharge: 15 KV	
	EMI - RFI	Conforms to FCC rules for a Class B computing device	
	Keycaps	Low-profile design	
	Switch actuation	60±10g nominal peak force with tactile feedback	
aa	Switch life	10 million keystrokes (Life tester)	
Mechanical	Switch type	Contamination-resistant switch membrane	
	Key-leveling mechanisms	For all double-wide and greater-length keys	
	Cable length	6 ft (1.8 m)	
	Acoustics	43-dBA maximum sound pressure level	
	Operating temperature	50° to 122° F (10° to 50° C)	
	Non-operating temperature	-22° to 140° F (-30° to 60° C)	
	Operating humidity	10% to 90% (non-condensing at ambient)	
	Non-operating humidity	20% to 80% (non-condensing at ambient)	
Environmental	Operating shock	40 g, six surfaces	
	Non-operating shock	80 g, six surfaces	
	Operating vibration	2-g peak acceleration	
	Non-operating vibration	4-g peak acceleration	
	Drop (out of box)	26 in (66 cm) on carpet, six-drop sequence	
	Drop (in box)	30 in (76.2 cm) on concrete, 16-drop sequence	
Approvals	UL, FCC, CE Mark, TUV GS, VCCI	UL, FCC, CE Mark, TUV GS, VCCI, BSMI, C-Tick, KC	
Ergonomic compliance	TUVGS	TUVGS	



HP USB Premium Wire	ed Keyboard		
Physical Characteristics	Keys	104, 105 layout (depending upon country)	
	Dimensions (L x W x H)	17.04 x 5.55 x 0.52 in (433 x 141 x13.2 mm)	
	Weight	1.54 lb (698g)	
	Operating voltage	5 VDC, +/-5%	
	Power consumption	35mA (All LED on)	
Electrical	System interface	USB Type A plug connector	
	ESD	Contact Discharge: 8 KV Air Discharge: 15 KV	
	EMI - RFI	Conforms to FCC rules for a Class B computing device	
	Keycaps	Low-profile design	
	Switch actuation	60±10g nominal peak force with tactile feedback	
88 o altra militari	Switch life	10 million keystrokes (Life tester)	
Mechanical	Switch type	Contamination-resistant switch membrane	
	Key-leveling mechanisms	For all double-wide and greater-length keys	
	Cable length	6 ft (1.8 m)	
	Acoustics	43-dBA maximum sound pressure level	
	Operating temperature	50° to 122° F (10° to 50° C)	
	Non-operating temperature	-22° to 140° F (-30° to 60° C)	
	Operating humidity	10% to 90% (non-condensing at ambient)	
	Non-operating humidity	20% to 80% (non-condensing at ambient)	
Environmental	Operating shock	40 g, six surfaces	
	Non-operating shock	80 g, six surfaces	
	Operating vibration	2-g peak acceleration	
	Non-operating vibration	4-g peak acceleration	
	Drop (out of box)	26 in (66 cm) on carpet, six-drop sequence	
	Drop (in box)	30 in (76.2 cm) on concrete, 16-drop sequence	
Approvals	UL, FCC, CE Mark, TUV GS, VCCI,	UL, FCC, CE Mark, TUV GS, VCCI, BSMI, C-Tick, KC	
Ergonomic compliance	TUVGS	TUVGS	



HP Collaboration Wir	eless Keyboard		
Physical Characteristics	Keys	109,110 layout (depending upon country)	
	Dimensions (L x W x H)	17.04 x 5.55 x 0.52 in (433 x 141 x13.2 mm)	
	Weight	1.54lb (700g)	
	Operating voltage	4.2VDC, +/-5%	
	Power consumption	70mA (All LED on)	
Electrical	System interface	USB Type A plug connector	
	ESD	Contact Discharge: 8 KV Air Discharge: 15 KV	
	EMI - RFI	Conforms to FCC rules for a Class B computing device	
	Keycaps	Low-profile design	
	Switch actuation	60±10g nominal peak force with tactile feedback	
Manhautaal	Switch life	10 million keystrokes (Life tester)	
Mechanical	Switch type	Contamination-resistant switch membrane	
	Key-leveling mechanisms	For all double-wide and greater-length keys	
	Cable length	6 ft (1.8 m)	
	Acoustics	43-dBA maximum sound pressure level	
	Operating temperature	50° to 122° F (10° to 50° C)	
	Non-operating temperature	-22° to 140° F (-30° to 60° C)	
	Operating humidity	10% to 85% (non-condensing at ambient)	
	Non-operating humidity	20% to 80% (non-condensing at ambient)	
Environmental	Operating shock	40 g, six surfaces	
	Non-operating shock	80 g, six surfaces	
	Operating vibration	2-g peak acceleration	
	Non-operating vibration	4-g peak acceleration	
	Drop (out of box)	26 in (66 cm) on carpet, six-drop sequence	
	Drop (in box)	30 in (76.2 cm) on concrete, 16-drop sequence	
Approvals	UL, FCC, CE Mark, VCCI, BSMI, K	UL, FCC, CE Mark, VCCI, BSMI, KCC, EAC, ICES, RCM, EMC	
Ergonomic compliance	TUVGS		

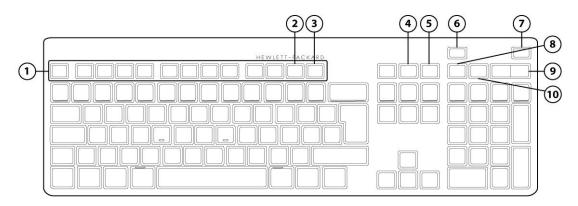


HP USB Collaboration	Wired Keyboard		
Physical Characteristics	Keys	109,110 layout (depending upon country)	
	Dimensions (L x W x H)	17.04 x 5.55 x 0.52 in (433 x 141 x13.2 mm)	
	Weight	1.48 lb (670g)	
	Operating voltage	5 VDC, +/-5%	
	Power consumption	70mA (All LED on)	
Electrical	System interface	USB Type A plug connector	
	ESD	Contact Discharge: 8 KV Air Discharge: 15 KV	
	EMI - RFI	Conforms to FCC rules for a Class B computing device	
	Keycaps	Low-profile design	
	Switch actuation	60±10g nominal peak force with tactile feedback	
88 o altra militari	Switch life	10 million keystrokes (Life tester)	
Mechanical	Switch type	Contamination-resistant switch membrane	
	Key-leveling mechanisms	For all double-wide and greater-length keys	
	Cable length	6 ft (1.8 m)	
	Acoustics	43-dBA maximum sound pressure level	
	Operating temperature	50° to 122° F (10° to 50° C)	
	Non-operating temperature	-22° to 140° F (-30° to 60° C)	
	Operating humidity	10% to 85% (non-condensing at ambient)	
	Non-operating humidity	20% to 80% (non-condensing at ambient)	
Environmental	Operating shock	40 g, six surfaces	
	Non-operating shock	80 g, six surfaces	
	Operating vibration	2-g peak acceleration	
	Non-operating vibration	4-g peak acceleration	
	Drop (out of box)	26 in (66 cm) on carpet, six-drop sequence	
	Drop (in box)	30 in (76.2 cm) on concrete, 16-drop sequence	
Approvals	UL, FCC, CE Mark, VCCI, BSMI, K	UL, FCC, CE Mark, VCCI, BSMI, KCC, EAC, ICES, RCM, EMC	
Ergonomic compliance	TUVGS	TUVGS	



Standard Features and Configurable Components (availability may vary by country)

HP USB Conferencing Wired Keyboard



- 1. Function Keys
- 2. F11 Lync or Skype for Business Contact list¹
- 3. F12 Lync or Skype for Business Calendar²
- 4. Share Screen
- 5. Stop Webcam

- 6. End/Decline a Call
- 7. Answer a Call
- 8. Microphone Mute
- 9. Volume Up/Down
- 10. Audio Mute
- 1. Microsoft Lync 2013, or Skype for Business, or Microsoft Outlook 2013 Contact list
- 2. Microsoft Lync 2013, or Skype for Business, or Microsoft Outlook 2013 Calendar

HP USB Wired Keyboa	ard	
	Keys	104, 105, 106, 108, 109 layouts
Physical Characteristics	Dimensions (L x W x H)	18.12 x 6.47 x 1.10 in (460.28 x 164.31 x 27.88 mm)
	Weight	1.98 lb (900g) min
	Operating voltage	5 VDC, +/-5%
	Power consumption	50mA Max (All LED on)
Electrical	System interface	USB Type A plug connector
	ESD	Contact Discharge: 8 KV Air Discharge: 15 KV
	EMI - RFI	Conforms to FCC rules for a Class B computing device
	Keycaps	Low-profile design
	Switch actuation	60±14g nominal peak force with tactile feedback
Machaniaal	Switch life	20 million keystrokes (Life tester)
Mechanical	Switch type	Contamination-resistant switch membrane
	Key-leveling mechanisms	For all double-wide and greater-length keys
	Cable length	6 ft (1.8 m)
	Acoustics	43-dBA maximum sound pressure level
	Operating temperature	50° to 122° F (10° to 50° C)
	Non-operating temperature	-22° to 140° F (-30° to 60° C)
	Operating humidity	10% to 90% (non-condensing at ambient)
	Non-operating humidity	20% to 80% (non-condensing at ambient)
Environmental	Operating shock	40 g, six surfaces
	Non-operating shock	80 g, six surfaces
	Operating vibration	2-g peak acceleration
	Non-operating vibration	4-g peak acceleration
	Drop (out of box)	26 in (66 cm) on carpet, six-drop sequence
	Drop (in box)	30 in (76.2 cm) on concrete, 16-drop sequence
Approvals	CUL, FCC, CE Mark, TUV GS, VCC	CI, BSMI, RCM, KCC, EAC
Ergonomic compliance	TUVGS	



Standalone Wired Ke	yboard Value	
	Keys	104, 105 layout (depending upon country)
Physical Characteristics	Dimensions (L x W x H)	18.15 x 6.02 x 1.08 in (461 x 153 x 27.4 mm)
	Weight	1.32 lb (600g) min
	Operating voltage	5 VDC, +/-5%
	Power consumption	50mA Max (All LED on)
Electrical	System interface	USB Type A plug connector
	ESD	Contact Discharge: 8 KV Air Discharge: 15 KV
	EMI - RFI	Conforms to FCC rules for a Class B computing device
	Keycaps	Mid-profile design
	Switch actuation	60±10g nominal peak force with tactile feedback
Mechanical	Switch life	10 million keystrokes (Life tester)
Mechanicat	Switch type	Contamination-resistant switch membrane
	Key-leveling mechanisms	For all double-wide and greater-length keys
	Cable length	6 ft (1.8 m)
	Acoustics	43-dBA maximum sound pressure level
	Operating temperature	50° to 122° F (10° to 50° C)
	Non-operating temperature	-22° to 140° F (-30° to 60° C)
	Operating humidity	10% to 90% (non-condensing at ambient)
	Non-operating humidity	20% to 80% (non-condensing at ambient)
Environmental	Operating shock	40 g, six surfaces
	Non-operating shock	80 g, six surfaces
	Operating vibration	2-g peak acceleration
	Non-operating vibration	4-g peak acceleration
	Drop (out of box)	26 in (66 cm) on carpet, six-drop sequence
	Drop (in box)	30 in (76.2 cm) on concrete, 16-drop sequence
Approvals	UL, FCC, CE Mark, TUV GS, VCCI	, BSMI, RCM, KCC, EAC
Ergonomic compliance	TUVGS	



HP USB Keyboard He	althcare Edition	
	Keys	98 (US Layout), 99(EU Layout)
Physical Characteristics	Dimensions (L x W x H)	13.6x4.5x1.0 in (345x115x25 mm) (L x W x H)
	Weight	0.7 lbs (307 g)
	Operating voltage	4.75 to 5.25VDC
	Power consumption	100-mA maximum
Electrical	System interface	USB Type A plug connector
	ESD	Contact Discharge: ±4 KV Air Discharge: ±8KV
	EMI - RFI	Conforms to FCC rules for a Class B computing device
	Keycaps	Low-profile design
Mechanical	Switch actuation	55±10g nominal peak force with tactile feedback
	Switch life	8 million keystrokes (Life tester)
	Switch type	Membrane switch
	Key-leveling mechanisms	N/A
	Cable length	1820+30/-20mm 6 ft (1.8 m)
	Acoustics	<40-dBA maximum sound pressure level
	Operating temperature	32° to 122° F (0° to 50° C)
	Non-operating temperature	23° to 131° F (-5° to 55° C)
	Operating humidity	10% to 90% (non-condensing at ambient)
	Non-operating humidity	20% to 90% (non-condensing at ambient)
Environmental	Operating shock	NA
	Non-operating shock	NA
	Operating vibration	NA
	Non-operating vibration	NA
	Drop (out of box)	30 in (76 cm) on carpet, six-drop sequence
	Drop (in box)	30 in (76 cm) on steel, 10-drop sequence
Approvals	FCC, CE Mark, C-Tick, ICES-003	and IP65.
Ergonomic compliance	N/A	

HP USB Universal W	ired Mouse				
Dimensions (H x L x W)	4.53 x 2.50 x 1.40 in (115 x 63.46 x 35.48 mmm)				
Weight	0.18lb (80g)				
Environmental	Operating temperature	50° to 122° F (10° to 50° C)			
	Non-operating temperature	-22° to 140° F (-30° to 60° C)			
	Operating humidity	10% to 90% (non-condensing at ambient)			
	Non-operating humidity	20% to 80% (non-condensing at ambient)			
	Operating shock	40 g, six surfaces			
	Non-operating shock	80 g, six surfaces			
	Operating vibration	2-g peak acceleration			
	Non-operating vibration	4-g peak acceleration			
Electrical	Operating voltage	5 VDC, +/-5%			
	Power consumption (typical)	50mA Max			
	Resolution	1,000 DPI			
	Sensor	Pixart PAN3606DL			
	Tracking speed	30 inch/sec (max)			
	Tracking acceleration	9G(max), 1G=9.8m/s2			
Mechanical	Connector	USB 2.0			
	Cable length	6 ft (1.8 m)			
	Color	Jack Black			
Regulatory approvals	Compliant	UL, FCC, CE Mark, TUV GS, VCCI, BSMI, RCM, KCC, EAC			



HP USB Optical Mou	se					
Dimensions (H x L x W)	4.53 x 2.48 x1.46 in (115.2x 63 x37 mm)					
Weight	0.22lb (101.6g)	0.22lb (101.6g)				
Environmental	Operating temperature	41° to 122° F (5° to 50° C)				
	Non-operating temperature	(-4° to 140° F)(-20° to 60° C)				
	Operating humidity	10% to 85% (non-condensing at ambient)				
	Non-operating humidity	5% to 95% (non-condensing at ambient)				
	Operating shock	40 g, six surfaces				
	Non-operating shock	80 g, six surfaces				
	Operating vibration	2-g peak acceleration				
	Non-operating vibration	4-g peak acceleration				
Electrical	Tracking speed	30 inch/sec (max)				
	Tracking acceleration	8G(max), 1G=9.8m/s2				
	System interface	USB or PS/2				
Mechanical	Switch actuation	60±15g nominal peak force with tactile feedback				
	Switch life	3 million keystrokes (Life tester)				
	Switch type	Contamination-resistant switch membrane				
	Key-leveling mechanisms	For all double-wide and greater-length keys				
	Cable length	6 ft (1.8 m)				
	Color	Jack Black				
Regulatory approvals	Compliant	UL, FCC, CE Mark, TUV GS, VCCI, BSMI, C-Tick, KC				



HP USB 1000dpi Las	er Mouse				
Dimensions (H x L x W)	115 * 62.9 * 37 mm (L * W * H)				
Weight	0.22lb (101.6g)				
Environmental	Operating temperature	50° to 122° F (10° to 50° C)			
	Non-operating temperature	-22° to 140° F (-30° to 60° C)			
	Operating humidity	10% to 90% (non-condensing at ambient)			
	Non-operating humidity	20% to 80% (non-condensing at ambient)			
	Operating shock	40 g, six surfaces			
	Non-operating shock	80 g, six surfaces			
	Operating vibration	2-g peak acceleration			
	Non-operating vibration	4-g peak acceleration			
Electrical	Operating voltage	5 VDC, +/-5%			
	Power consumption (typical)	100mA			
	Resolution	1,000 DPI			
	Sensor	PixArt vendor Laser USB mouse sensor			
	Tracking speed	30 inch/sec (max)			
	Tracking acceleration	8G(max), 1G=9.8m/s2			
Mechanical	Connector	USB 2.0			
	Cable length	6 ft (1.8 m)			
	Color	Jack Black			
Regulatory approvals	Compliant	UL, FCC, CE Mark, TUV GS, VCCI, BSMI, RCM, KCC, EAC			



Standard Features and Configurable Components (availability may vary by country)

Dimensions (H x L x W)	4.21 x 2.64 x 1.52 in (107 x 67 x 38.7 mmm)				
Weight	0.19lb (90g)				
Environmental	Operating temperature	50° to 122°F (10° to 50° C)			
	Non-operating temperature	-22° to 140°F (-30° to 60° C)			
	Operating humidity	10% to 90% (non-condensing at ambient)			
	Non-operating humidity	20% to 80% (non-condensing at ambient)			
	Operating shock	50 g, 6 surfaces			
	Non-operating shock	80 g, 6 surfaces			
	Operating vibration	2 g peak acceleration			
	Non-operating vibration	4 g peak acceleration			
Electrical	Operating voltage	5 VDC, +/-5%			
	Power consumption (typical)	12mA			
	Resolution	800, 1200, 1600 DPI			
	Sensor	Pixart PAN3606DL			
	Tracking speed	30 inch/sec (max)			
	Tracking acceleration	8G(max), 1G=9.8m/s2			
Mechanical	Connector	USB 2.0			
	Cable length	6 ft (1.8 m)			
	Color	Jack Black			
Regulatory approvals	Compliant	UL, FCC, CE Mark, TUV GS, VCCI, BSMI, C-Tick, KC			

AUDIO/MULTIMEDIA

HP ProDesk 600 G4 Desktop Mini Business PC

Type Integrated

HD Stereo Codec Conexant CX20632

Front: 1 - Headset connector supports a CTIA style headset and is re-taskable as a Line-in, Line-

out, Microphone-in or Headphone-out port

1 - Headphone port

Audio I/O Ports All ports are 3.5mm and support stereo

Internal Speaker Amplifier 2W class D mono amplifier for the internal speaker only. External speakers must be powered

Playback multi-streaming can be enabled in the audio control panel to allow independent audio

Multi-streaming Capable streams to be sent to/from the front and rear jacks or integrated speaker.

Independent sampling rates for DAC's and ADC's; supports resolutions from 16 to 24-bit; 44.1 kHz

to 192 kHz for DAC and 44.1 kHz to 96 kHz for ADC

Wavetable Syntheses Yes - Uses OS soft wavetable

Analog Audio Yes

of Channels on Line-Out Stereo (Left & Right channels)

Internal Speaker Yes



Sampling

Standard Features and Configurable Components (availability may vary by country)

HP ProDesk 600 G4 Small Form Factor Business PC

Type Integrated

HD Stereo Codec Conexant CX20632

Front: 1 - Headset connector supports a CTIA style headset and is re-taskable as a Line-in, Line-

out, Microphone-in or Headphone-out port

1 - Headphone port Rear: Line-out

Audio I/O Ports Line-in All ports are 3.5mm and support stereo

Internal Speaker Amplifier 2W class D mono amplifier for the internal speaker only. External speakers must be powered

Playback multi-streaming can be enabled in the audio control panel to allow independent audio

Multi-streaming Capable streams to be sent to/from the front and rear jacks or integrated speaker.

Independent sampling rates for DAC's and ADC's; supports resolutions from 16 to 24-bit; 44.1 kHz

Sampling to 192 kHz for DAC and 44.1 kHz to 96 kHz for ADC

Wavetable Syntheses Yes - Uses OS soft wavetable

Analog Audio Yes

of Channels on Line-Out Stereo (Left & Right channels)

Internal Speaker Yes

HP ProDesk 600 G4 Microtower Business PC

Type Integrated

HD Stereo Codec Conexant CX20632

Front: 1 - Headset connector supports a CTIA style headset and is re-taskable as a Line-in, Line-

out, Microphone-in or Headphone-out port

Rear: Line-Out

Line-in which is retaskable as a Microphone Input

Audio I/O Ports All ports are 3.5mm and support stereo

Internal Speaker Amplifier 2W class D mono amplifier for the internal speaker only. External speakers must be powered

Playback multi-streaming allows independent audio streams to be sent to/from the front and

Multi-streaming Capable rear jacks or integrated speaker.

Independent sampling rates for DAC's and ADC's; supports resolutions from 16 to 24-bit; 44.1 kHz

to 192 kHz for DAC and 44.1 kHz to 96 kHz for ADC

Wavetable Syntheses Yes - Uses OS soft wavetable

Analog Audio Yes

Sampling

of Channels on Line-Out Stereo (Left & Right channels)

Internal Speaker Yes



Standard Features and Configurable Components (availability may vary by country)

HP ProOne 600 G4 AIO PC

Type Integrated

HD Stereo Codec Conexant CX3601

Side 3.5mm headset connector supports an OMTP or CTIA style headset and is re-taskable as a

Audio I/O Ports Line-in, Line-out, Microphone-in or Headphone-out port

Internal Speaker Amplifier 2W per channel class D stereo amplifier for the internal speakers only

Playback multi-streaming allows independent audio streams to be sent to/from the side jack and

Multi-streaming Capable integrated speakers.

Independent sampling rates for DAC's and ADC's; supports resolutions from 16 to 24-bit; 44.1 kHz

to 192 kHz for DAC and 44.1 kHz to 96 kHz for ADC

Wavetable Syntheses Yes - Uses OS soft wavetable

Analog Audio Yes

Sampling

of Channels on Line-Out Stereo (Left & Right channels)

Internal Speaker Yes - Stereo

INTEGRATED WEBCAM AND MICROPHONE

Optional integrated 1 MP HD RGB webcam & microphone; maximum resolution of 1280 x 720
Optional integrated 2 MP Full HD RGB webcam & microphone; maximum resolution of 1920 x 1080
Optional integrated 2 MP Full HD RGB webcam with IR sensor & microphone; maximum resolution of 1920 x 1080



Standard Features and Configurable Components (availability may vary by country)

POWER

HP ProDesk 600 G4 Desktop Mini Business PC UNIT ENVIRONMENT AND OPERATING CONDITIONS

General Unit Operating Guidelines

- Keep the computer away from excessive moisture, direct moisture and the extremes of heat and cold, to ensure that unit
 is operated within the specified operating range.
- Leave a 10.2 cm (4 in) clearance on all vented sides of the computer to permit the required airflow.
- Never restrict airflow into the computer by blocking any vents or air intakes.
- Do not stack computers on top of each other or place computers so near each other that they are subject to each other's re-circulated or preheated air.
- Occasionally clean the air vents on the front, back, and any other vented side of the computer. Lint, dust and other foreign matter can block the vents and limit the airflow.
- If the computer is to be operated within a separate enclosure, intake and exhaust ventilation must be provided on the enclosure, and the same operating guidelines listed above will still apply.

Temperature Range Operating: 5°C ~35°C

Non-Operating: -40°C ~66°C

Relative Humidity Operating 5% to 90% relative humidity at max inlet temperature

Non Operating 5% to 90% relative humidity at max inlet temperature

Maximum Altitude Operating: 5000m

(unpressurized) Non-operating: 50000ft (15240 m)

HP ProDesk 600 G4 Small Form Factor Business PC

Unit Environment and Operating Conditions

General Unit Operating Guidelines

- Keep the computer away from excessive moisture, direct moisture and the extremes of heat and cold, to ensure that unit is operated within the specified operating range.
- Leave a 10.2 cm (4 in) clearance on all vented sides of the computer to permit the required airflow.
- Never restrict airflow into the computer by blocking any vents or air intakes.
- Do not stack computers on top of each other or place computers so near each other that they are subject to each other's re-circulated or preheated air.
- Occasionally clean the air vents on the front, back, and any other vented side of the computer. Lint, dust and other foreign matter can block the vents and limit the airflow.
- If the computer is to be operated within a separate enclosure, intake and exhaust ventilation must be provided on the enclosure, and the same operating quidelines listed above will still apply.

Temperature Range Operating: 5°C ~50°C

Non-Operating: -40°C ~66°C

Relative Humidity Operating 5% to 90% relative humidity at max inlet temperature

Non Operating 5% to 90% relative humidity at max inlet temperature

Maximum Operating: 5000m

Altitude (unpressurized) Non-operating: 50,000 ft (15240 m)



Standard Features and Configurable Components (availability may vary by country)

HP ProDesk 600 G4 Microtower Business PC UNIT ENVIRONMENT AND OPERATING CONDITIONS

General Unit Operating Guidelines

- Keep the computer away from excessive moisture, direct moisture and the extremes of heat and cold, to ensure that unit is operated within the specified operating range.
- Leave a 10.2 cm (4 in) clearance on all vented sides of the computer to permit the required airflow.
- Never restrict airflow into the computer by blocking any vents or air intakes.
- Do not stack computers on top of each other or place computers so near each other that they are subject to each other's re-circulated or preheated air.
- Occasionally clean the air vents on the front, back, and any other vented side of the computer. Lint, dust and other foreign matter can block the vents and limit the airflow.
- If the computer is to be operated within a separate enclosure, intake and exhaust ventilation must be provided on the enclosure, and the same operating guidelines listed above will still apply.

Temperature Range Operating: 5°C ~45°C

Non-Operating: -40°C ~66°C

Relative Humidity Operating 5% to 90% relative humidity at max inlet temperature

Non Operating 5% to 90% relative humidity at max inlet temperature

Maximum Altitude Operating: 5000m

(unpressurized) Non-operating: 50,000 ft (15240 m)

HP ProOne 600 G4 AIO PC

UNIT ENVIRONMENT AND OPERATING CONDITIONS

General Unit Operating Guidelines

- Keep the computer away from excessive moisture, direct moisture and the extremes of heat and cold, to ensure that unit
 is operated within the specified operating range.
- Leave a 10.2 cm (4 in) clearance on all vented sides of the computer to permit the required airflow.
- Never restrict airflow into the computer by blocking any vents or air intakes.
- Do not stack computers on top of each other or place computers so near each other that they are subject to each other's re-circulated or preheated air.
- Occasionally clean the air vents on the front, back, and any other vented side of the computer. Lint, dust and other foreign matter can block the vents and limit the airflow.
- If the computer is to be operated within a separate enclosure, intake and exhaust ventilation must be provided on the enclosure, and the same operating guidelines listed above will still apply.

Temperature Range Operating: 5°C ~35°C

Non-Operating: -40°C ~66°C

Relative Humidity Operating 5% to 90% relative humidity at max inlet temperature

Non Operating 5% to 90% relative humidity at max inlet temperature

Maximum Altitude Operating: 5000m

(unpressurized) Non-operating: 50,000 ft (15240 m)



	<u>DM</u>	<u>SFF</u>	<u>MT</u>	<u>AiO</u>	
External Power Supplies	65W EPS, 89% average efficiency at 115V & 230Vac	N/A	N/A	90W EPS, 89% average efficiency at 115V & 230Vac 120W EPS, 89% average efficiency at 115V & 230Vac	
80 PLUS Platinum	N/A	180W active PFC 90/92/89% efficient at 20/50/100% load (115V) 91/93/90% efficient at 20/50/100% load (230V) 91/93/90% efficient at 20/50/100% load (115V) 91/93/90% efficient at 20/50/100% load (230V)		N/A	
Operating Voltage Range	90Vac~264Vac	90Vac~264Vac	90Vac~264Vac	90Vac~264Vac	
Rated Voltage Range	100Vac~240Vac	100Vac~240Vac	100Vac~240Vac	100Vac~240Vac	
Rated Line Frequency	50HZ~60HZ	50HZ~60HZ	50HZ~60HZ	50HZ~60HZ	
Operating Line Frequency	47HZ~63HZ	47HZ~63HZ	47HZ~63HZ	47HZ~63HZ	
Rated Input Current	≦1.6A	⊉.3A	250W≦3A 400W≦5.2A	90W≦1.2A 120W≦2.2A	
Rated Input Current with Energy Efficient* Power Supply	≦1.6A	字.3A	250W≦3A 400W≦5.2A	90W≦1.2A 120W≦2.2A	
DC Output	+19.5V	+12V	+12V	+19.5V	



	<u>DM</u>	<u>SFF</u>	<u>MT</u>	<u>AiO</u>
Current Leakage (NFPA 99: 2102)		microamps of leakage current at 264 Vac with the ground wire disconnected, as required for Nonpatient Electrical Appliances and Equipment used in a patient care facility or that contact patients in normal use. Per section 10.3.5.1. Less than 100 microamps of leakage current at 264 Vac with the ground wire intact with normal polarity, as required for Nonpatient Electrical Appliances and Equipment used in a patient care facility or that contact patients in normal use. Per section	Less than 500 microamps of leakage current at 264 Vac with the ground wire disconnected, as required for Non- patient Electrical Appliances and Equipment used in a patient care facility or that contact patients in normal use. Per section 10.3.5.1. Less than 100 microamps of leakage current at 264 Vac with the ground wire intact with normal polarity, as required for Non- patient Electrical Appliances and Equipment used in a patient care facility or that contact patients in normal use. Per section 10.3.5.1.	Less than 500 microamps of leakage current at 264 Vac with the ground wire disconnected, as required for Non-patient Electrical Appliances and Equipment used in a patient care facility or that contact patients in normal use. Per section 10.3.5.1. Less than 100 microamps of leakage current at 264 Vac with the ground wire intact with normal polarity, as required for Non-patient Electrical Appliances and Equipment used in a patient care facility or that contact patients in normal use. Per section 10.3.5.1.
Power Supply Fan	N/A	50mm variable speed	70mm variable speed	N/A
Power cord length	6.0 ft. (1.83 m)	6.0 ft. (1.83 m)	6.0 ft. (1.83 m)	6.0 ft. (1.83 m)
Dimensions	113.5mm x 55mm x 30mm	200mm x 85mm x 53mm	165mm x 95mm x 73mm	90W: 132mm x 57mm x 30mm 120W: 148mm x 75.5mm x 25.4mm



Standard Features and Configurable Components (availability may vary by country)

WEIGHTS & DIMENSIONS

	<u>DM</u>	<u>SFF</u>	<u>MT</u>
Chassis (W x D x H) Not including	6.97 x 6.89 x 1.35 in	3.74 x 10.6 x 11.7 in	6.69 x 10.79 x 13.3 in
bezel	177 x 175 x 34.2 mm	95 x 270 x 296 mm	170 x 274 x 338 mm
System Volume	64 cu in	463 cu in	960 cu in
	1.05 L	7.6 L	15.74 L
System Weight ¹	2.74 lbs	9.98 lbs	15.77 lbs
	1.25 kg	4.54 kg	7.14 kg
Max Supported Weight	N/A	77 lb	77 lb
(desktop orientation)		35 kg	35 kg
Packaging (W x D x H)	19.57 x 5.04 x 8.78 in	15.71 x 9.06 x 19.65 in	15.35 x 11.73 x 19.65 in
	497 x 128 x 223 mm	399 x 230 x 499 mm	390 x 298 x 499 mm
Shipping Weight	6.52 lbs	16.12 lbs	22.64 lbs
	2.97 kg	7.32 kg	10.28kg
Palletization Profile	18-units per layer 5 or 6 layers max depending on details of air freight 90 or 108 units per pallet depending on details of air freight 45.354 x 39.13 x 75.551 in, 1152 x 994 x 1919 mm (include pallet)	6-units per layer 10 layer max 60 per pallet 47.24 x 39.37 x 95.95 in, 1200 x 1000 x 2438 mm (including pallet)	6-units per layer 7 layer max 42 per pallet 47.24 x 39.37 x 87.79 in, 1200 x 1000 x 2230 mm (including pallet)



Standard Features and Configurable Components (availability may vary by country)

All in One Dimensions

Weight

21.5 Non-Touch Product Weight (Unboxed)

Without Stand: 8.61 ~ 10.36 lbs, 3.91 ~ 4.7 kg Cantilever Stand: 10.93 ~ 12.68 lbs, 4.96 ~ 5.75 lbs Height Adjustable Stand: 12.74 ~ 14.48 lbs, 5.78 ~ 6.57 kg

21.5 Touch Product Weight

(Unboxed)

Without Stand: 8.64 ~ 10.19 lbs, 3.92 ~ 4.62 kg Cantilever Stand: 10.96 ~ 12.5 lbs, 4.97 ~ 5.67 kg

Height Adjustable Stand: 12.76 ~ 14.31 lbs, 5.79 ~ 6.49 kg

21.5 Shipping Weight (Boxed)

Without Stand: 16.17 ~ 20.0 lbs, 7.34 ~ 9.08 kg Cantilever Stand: 18.85 ~ 22.69 lbs, 8.55 ~ 10.29 kg Height Adjustable Stand: 20.66 ~ 24.67 lbs, 9.37 ~ 11.19 kg

21.5 Shipping Weight (Pallet) -

Air Ship Container

Without Stand: 485.2 ~ 605.44 lbs, 220.08 ~ 274.62kg Cantilever Stand: 452.5 ~ 548.69 lbs, 205.25 ~ 248.88 kg Height Adjustable Stand: 495.49 ~ 591.61 lbs, 224.93 ~ 268.56

Dimensions (W x D x H)

21.5 System Dimensions (including Touch, Non-Touch) Without Stand: 19.26 x 2.04 x 12.64 in, 489.1 x 51.9 x 321 mm Cantilever Stand: 19.26 x 5.9 x 14.35 in, 489.1 x 149.97 x 364.4 mm Height Adjustable Stand: 19.26 x 8.21 x 14.32 in. 489.1 x 208.47 x 363.69 mm

21.5 Shipping Dimensions (Boxed)

Without Stand: 24.88 x 7.17 x 18.31 in, 632 x 182 x 465 mm Cantilever Stand: 23.46 x 9.69 x 18.43 in, 596 x 246 x 468 mm Height Adjustable Stand: 23.46 x 9.69 x 18.43 in, 596 x 246 x 468 mm

21.5 Shipping Dimensions (Pallet) - Air Ship Container Without Stand: 47.24 x 39.37 x 60.59 in, 1200 x 1000 x 1539 mm Cantilever Stand: 47.24 x 39.37 x 60.94 in, 1200 x 1000 x 1548 mm Height Adjustable Stand: 47.24 x 39.37 x 60.94 in, 1200 x 1000 x 1548 mm

Without Stand: 30 21.5 Pallet Quantity (including Cantilever Stand: 24

Touch, Non-Touch)

Height Adjustable Stand: 24



Technical Specifications – Miscellaneous Features

MISCELLANEOUS FEATURES

Management Features

- Advanced Configuration and Power Management Interface (ACPI). Allows the system to wake from a low power mode.
 Controls system power consumption, making it possible to place individual cards and peripherals in a low-power or powered-off state without affecting other elements of the system.
- Intel® Wired for Management support; industry wide initiative to make Intel® architecture based PCs, servers and mobile computers more inherently manageable out-of-the-box and over the network
- Dual State Power Button; acts as both an on/off button and a suspend-to-sleep button

Serviceability Features

- Dual colored power LED on front of computer to indicate either normal or fault condition
- Diagnostic LED Explanation Table:
 - Power LED will blink red 2 to 5 times, then blink white 2 or more times, then repeat (with beep tones for each blink initially):
 - 2 red + 2 white User must provide file for BIOS recovery (USB storage typically)
 - 2 red + 3 white User must enter a key sequence to proceed with recovery by policy
 - 2 red + 4 white BIOS recovery is in progress
 - 3 red + 2 white Memory could not be initialized
 - 3 red + 3 white Graphics adaptor could not be found
 - 3 red + 4 white Power supply failure / not connected
 - 3 red + 5 white Processor not installed
 - 3 red + 6 white Current processor does not support an enabled feature
 - 4 red + 2 white Processor has exceeded its temperature threshold / system thermal shutdown
 - 4 red + 3 white System internal temperature has exceeded its threshold
 - 5 red + 2 white System controller firmware is not valid
 - 5 red + 3 white System controller detected BIOS is not executing
 - 5 red + 4 white BIOS could not complete initialization / PCA failure
 - 5 red + 5 white System controller rebooted the system after a health or recovery timer triggered
- HP PC Hardware Diagnostics UEFI:
 - This utility enables hardware level testing outside the operating system on many components. The diagnostics can be invoked by pressing F2 at POST, and is available as a download from HP Support
- System/Emergency ROM
- Flash ROM
- CMOS Battery Holder for easy replacement
- Flash Recovery with Video Configuration Record Software5
- 5 Aux Power LED on System PCA
- Processor ZIF Socket for easy Upgrade
- Over-Temp Warning on Screen (Requires IM Agents)
- Clear Password Jumper
- DIMM Connectors for easy Upgrade
- Clear CMOS Button
- NIC LEDs (integrated) (Green & Amber)
- Dual Color Power and HD LED To Indicate Normal Operations and Fault Conditions
- Color coordinated cables and connectors
- Tool-less Hood Removal
- Front power switch
- System memory can be upgraded without removing the system board or any internal components
- Tool-less Hard Drive, CD & Diskette Removal (For MT, SFF, and DM only)
- Green Pull Tabs, and Quick Release Latches for easy Identification



Technical Specifications – Miscellaneous Features

Additional Features

Tower Orientation Product can be oriented as either a desktop (horizontal) or a tower (vertical) for MT,

SFF, and DM only

Drive Protection SystemDPS Access through F10 Setup during Boot

A diagnostic hard drive self- test. It scans critical physical components and every sector of the hard drive for physical faults and then reports any faults to the user Running independently of the operating system, it can be accessed through a Windows-based diagnostics utility or through the computer's setup procedure. It produces an evaluation on whether the hard drive is the source of the problem and

needs to be replaced

The system expands on the Self-Monitoring, Analysis, and Reporting Technology (SMART), a continuously running systems diagnostic that alerts the user to certain

types of failures

SMART Technology (Self-Monitoring, Analysis and Reporting Technology) SMART I - Drive Failure Prediction Allows hard drives to monitor their own health and to raise flags if imminent failures were predicted

Predicts failures before they occur. Tracks fault prediction and failure indication

parameters such as re-allocated sector count, spin retry count, calibration retry count

SMART II - Off-Line Data Collection

By avoiding actual hard drive failures, SMART hard drives act as "insurance" against

unplanned user downtime and potential data loss from hard drive failure

SMART III - Off-Line Read Scanning with Defect Reallocation IOEDC: I/O Error Detection Circuitry

SMART IV - End-to-End CRC for hard drives

Detects errors in Read/Write buffers on HDD cache RAM



Technical Specifications – After Market Options

AFTER MARKET OPTIONS

Graphics Solutions	<u>DM</u>	<u>SFF</u>	MT	<u>AiO</u>	Part Number
AMD Radeon RX 550 4GB 2DP Card			X		3TK71AA
AMD Radeon R7 430 2GB 2DP Card		X	X		3MQ82AA
HP DisplayPort To HDMI True 4k Adapter	X	X	X	X	2JA63AA
HP DVI Cable Kit	Х	X	X	X	DC198A
HP HDMI Standard Cable Kit	X	X	X	X	T6F94AA
HP DisplayPort Cable Kit	Х	Х	Х	X	VN567AA
HP DisplayPort To VGA Adapter	X	X	X	X	AS615AA
HP DisplayPort To DVI-D Adapter	X	Х	Х	X	FH973AA

Desktop Mini Accessories	<u>DM</u>	<u>SFF</u>	<u>MT</u>	<u>AiO</u>	Part Number
HP Desktop Mini G3 Port Cover Kit	X				1ZE52AA
HP G4 Mini 2.5-inch SATA Drive Bay Kit	X				3TK91AA
HP Desktop Mini LockBox V2	X				3EJ57AA
HP Desktop Mini 500GB HDD/I/O Expansion Module					K9Q82AA
HP Desktop Mini DVD-Writer ODD Expansion Module	X (Either one)				K9Q83AA
HP Desktop Mini I/O Expansion Module					K9Q84AA
HP Desktop Mini Security/Dual VESA Sleeve v2	X				2JA32AA
HP Desktop Mini Vertical Chassis Stand	X				G1K23AA
HP DM VESA Power Supply Holder Kit	X (Must use in conjunction with Dual VESA Sleeve V2)				1RL87AA

Data Storage Drives	<u>DM</u>	<u>SFF</u>	<u>MT</u>	<u>AiO</u>	Part Number
HP 256GB SATA TLC Non-SED Solid State Drive	X	X	X	X	P1N68AA
HP PCIe NVME TLC 256GB SSD M.2 Drive	X	X	X	X	1CA51AA
HP PCIe NVME TLC 512GB SSD M.2 Drive	X	X	X	X	X8U75AA
HP PCIe NVME TLC 512GB SSD PCIe Drive		X	X		Z4L70AA
HP 500GB 7200PRM SATA 6.0Gb/s 3.5" Hard Drive		X	X		QK554AA
HP 1TB 7200rpm SATA 6Gb/s 3.5" Hard Drive		X	X		QK555AA
HP SATA SuperMulti JB Drive			X		QS208AA
HP 9.5mm Slim Removable SATA 500GB		X	X		T7G14AA
HP 9.5mm G3 8/6/4 SFF G4 400 SFF/MT DVD Writer		X			1CA53AA
HP 9.5mm G3 800/600 Tower DVD-Writer			X		1CA52AA



Technical Specifications – After Market Options

Input Devices	<u>DM</u>	<u>SFF</u>	<u>MT</u>	<u>AiO</u>	Part Number
HP USB Grey SmartCard CCID Keyboard (EMEA Only)		Х	Х		J7H70AA
HP USB Antimicrobial Business Slim Keyboard and Mouse (China Only)		Х	Х	Х	Z9H50AA
HP USB Business Slim CCID SmartCard Keyboard	Х	Х	Х	X	Z9H48AA
HP USB Business Slim (Grey) Keyboard (EMEA Only)	Х	Х	Х	Х	Z9H49AA
HP USB Business Slim Keyboard	Х	X	X	Х	N3R87AA
HP USB Business Slim Keyboard and Mouse and Mousepad		Х	Х	Х	T4E63AA
HP USB Collaboration Keyboard	Х	Х	Х		Z9N38AA
HP USB Conferencing Keyboard				Х	K8P74AA
HP USB Keyboard	Х	X	X	X	QY776AA
HP USB Keyboard and Mouse Healthcare Edition	Х	Х	Х	Х	1VD81AA
HP USB Premium Keyboard	Х	Х	Х	Х	Z9N40AA
HP USB PS/2 Washable Keyboard & Mouse	Х	X	Х	Х	BU207AA
HP Wireless Business Slim Keyboard and Mouse	Х	X	X	Х	N3R88AA
HP Wireless Collaboration Keyboard	Х	Х	Х		Z9N39AA
HP Wireless Premium Keyboard		Х	Х		Z9N41AA
HP PS/2 Business Slim Keyboard		Х	Х		N3R86AA
HP USB Grey v2 Mouse (EMEA only)	Х	Х	Х	Х	Z9H74AA
HP USB Premium Mouse	Х	Х	Х	Х	1JR32AA
HP PS/2 Mouse		X	Х		QY775AA
HP USB 1000dpi Laser Mouse	Х	Х	Х	Х	QY778AA
HP USB Hardened Mouse	Х	Х	Х	Х	P1N77AA
HP USB Mouse	Х	Х	Х	Х	QY777AA

Communication Devices	<u>DM</u>	<u>SFF</u>	<u>MT</u>	<u>AiO</u>	<u>Part Number</u>
Intel 9260 802.11ac non-vPro™ PCIe x1 Card		X	X		3TK89AA
Realtek 8822BE 802.11ac PCIe x1 Card		Х	X		3TK90AA

System Memory	<u>DM</u>	<u>SFF</u>	<u>MT</u>	<u>AiO</u>	<u>Part Number</u>
HP 4GB DDR4-2666 DIMM		Х	Х		3TK85AA
HP 8GB DDR4-2666 DIMM		Х	Х		3TK87AA
HP 16GB DDR4-2666 DIMM		Х	Х		3TK83AA
HP 4GB DDR4-2666 SODIMM	X			X	3TK86AA
HP 8GB DDR4-2666 SODIMM	X			X	3TK88AA
HP 16GB DDR4-2666 SODIMM	X			X	3TK84AA



Technical Specifications – After Market Options

Multimedia Devices	<u>DM</u>	<u>SFF</u>	<u>MT</u>	<u>AiO</u>	Part Number
HP Business Headset v2	Х	Х	Х	X	T4E61AA
HP USB Business Speakers v2	Х	Х	Х		N3R89AA

Security Devices	<u>DM</u>	<u>SFF</u>	<u>MT</u>	<u>AiO</u>	Part Number
HP Solenoid Lock & Hood Sensor (MT)			X		
HP Business PC Security Lock v3 Kit		X	X		3XJ17AA
HP Dual Head Keyed Cable Lock	X	X	X		T1A64AA
HP Keyed Cable Lock 10mm	X	Х	X	X	T1A62AA
HP Master Keyed Cable Lock 10mm	Х	Х	X	X	T1A63AA

Stands and Accessories	<u>DM</u>	<u>SFF</u>	<u>MT</u>	<u>AiO</u>	<u>Part Number</u>
HP B300 PC Mounting Bracket	X				2DW53AA
HP B500 PC Mounting Bracket	X				2DW52AA
HP Single Monitor Arm	X			X	BT861AA
HP ProOne 600/400 G4 VESA Plate				X	4CX33AA
HP ProOne G4 Height Adjustable Stand				X	4CX34AA

I/O Devices	<u>DM</u>	<u>SFF</u>	MT	<u>AiO</u>	Part Number
HP DisplayPort Port Flex IO	Х	Х	Х		3TK72AA
HP HDMI Port Flex IO (400/600/800)	Х	Х	X		3TK74AA
HP Type-C USB 3.1 Gen2 Port Flex IO	Х	Х	X		3TK78AA
HP VGA Port Flex IO	Х	Х	X		3TK80AA
HP Serial Port Flex IO	Х				3TK76AA
HP Internal Serial Port (400)		Х	X		3TK81AA
HP PCIe x1 Parallel Port Card		Х	X		N1M40AA
HP 800/600/400 G3 Serial/ PS/2 Adapter		X	X		1VD82AA

Intel Optane Memory	<u>DM</u>	<u>SFF</u>	MT	<u>AiO</u>	Part Number
Intel Optane Memory 16GB (Cache)	Х	Х	Х	Х	1WV97AA



© Copyright 2018 HP Development Company, L.P. All rights reserved.

The information contained herein is subject to change without notice. The only warranties for HP products are set forth in the express limited warranty statements accompanying such products. Nothing herein should be construed as constituting an additional warranty. HP shall not be liable for technical or editorial errors or omissions contained herein. Microsoft and Windows are registered trademarks or trademarks of Microsoft Corporation in the U.S. and/or other countries. Intel, Celeron, Core, Pentium are registered trademarks of Intel Corporation or its subsidiaries in the U.S. and/or other countries. Bluetooth® is a trademark of its proprietor, used by HP, Inc. under license. USB Type-C™ and USB-C™ are trademarks of USB Implementers Forum. NVIDIA, GeForce and NVS are trademarks and/or registered trademarks of NVIDIA Corporation in the U.S. and other countries. AMD and Radeon are trademarks of Advanced Micro Devices, Inc. ENERGY STAR is a registered trademark owned by the U.S. Environmental Protection Agency. DisplayPort™ and the DisplayPort™ logo are trademarks owned by the Video Electronics Standards Association (VESA®) in the United States and other countries.



Change Log

Date	Version History	Action	Description of Change
June 8, 2018	From v1 to v2	Update	At a glance, Ports, Environmental
June 12, 2018	From v2 to v3	Update	Ports
June 27, 2018	From v3 to v4	Update	HP 9.5mm Slim Removable SATA 500GB removed for AiO and Non internal bay disclaimer also removed from Bays section, disclaimers adjusted / Ports section note rearranged
July 2, 2018	From v4 to v5	Update	Adding PCI slot into the table on page 20 and HP Workwise removed from SOFTWARE COMPONENTS AND APPLICATIONS WITH WINDOWS
July 4, 2018	From v5 to v6	Update	Environmental tab
July 9, 2018	From v6 to v7	Update	Port Deployment for SFF and MT call outs.

