

# LT340C(NA)

LG Commercial Lite TVs are specially designed for hospitality and business. Your guests and customers will welcome the LT340C's user-friendly interfaces and superb image and video quality.



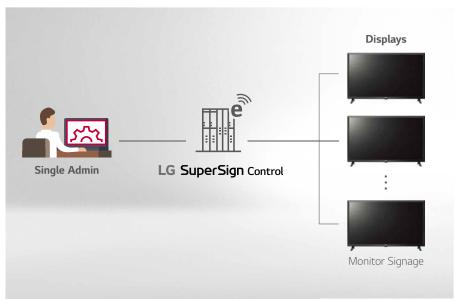


## LT340C(NA)

#### **VALUE-ADDED SOFTWARE SOLUTION**

### SuperSign Control

SuperSign Control is a basic control software. Up to 100 displays are controlled by one account with a single server. Essential factors such as power, volume, scheduling can be remotely adjusted, with firmware updates supported.



#### SIMPLE CONTENT MANAGEMENT

### **USB Data Cloning**

USB data cloning makes managing multiple displays more efficient for optimal operation, since users don't have to set up each display one by one. Once users copy data to a USB in one display, it will be easily distributed to others through a USB plug-in.



# LT340C(NA)

#### **EASIER MAINTENANCE**

### Real-Time Remote Monitoring

In case of malfunctions or errors, real-timeremote care is available. When an error occurs, a notification can be sent through the SNMP<sup>(Simple Network Management Protocol)</sup> protocol.

#### Power & Network in One Line

WOL<sup>(Wake-on-LAN)</sup> enables users to send a message through network to turn on displays. This greatly simplifies the installation and maintenance processes as only a single wire is required for power and network connection.



## LT340C(NA)

#### **BETTER USABILITY**

### Compatibility with AV Control Systems

This LG TV has Crestron Connected® Certification, a function that is dedicated to meeting room and that meets the growing need in corporate meeting space market.



## **DPM (Display Power Management)**

From now on, you can configure the DPM<sup>(Display Power Management)</sup> function by setting the function to on. When there is no signal, the TVs enters to DPM mode to manage power efficiently.



<sup>\*</sup> It is a network based control system.

Available AV control systems may differ by regions.

## LT340C(NA)

### **VALUE ADDED FEATURES**

#### Time Scheduler

Create your own time scheduler of your Commercial TV. Once you set opening / closing hours and holidays, the TV will turn on/off according to work schedule.

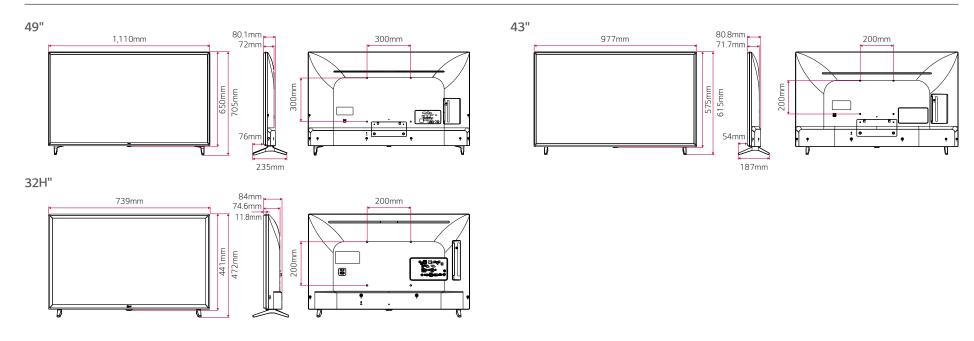


## External speaker out

Enhance the entertainment experience by adding an additional speaker. Guests listen to and control the TV audio from anywhere in the business areas, including restrooms.

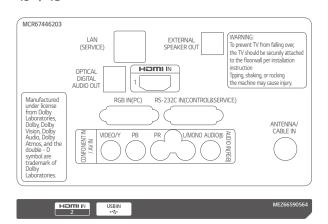


#### **DIMENSION**

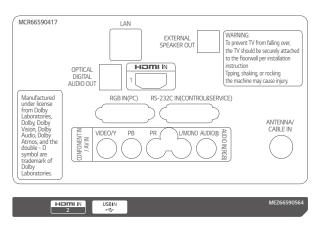


### **CONNECTIVITY**

49" / 43"



#### 32H"



<sup>\*</sup> Dimensions & Jack Panels (Read/Side) may differ from the above image, so please contact LG salesteam to verify before ordering.

### **SPECIFICATIONS**

		49LT340C	43LT340C	32LT340C
DESIGN	Stand Type	2 Pole	2 Pole	2 Pole
	Front Color	Ceramic BK	Ceramic BK	Ceramic BK
DISPLAY	Inch	49"	43"	32H"
	Resolution	1,920 x 1,080 (FHD)	1,920 x 1,080 (FHD)	1,366 x 768 (HD)
	Backlight Unit Type	Direct BLU	Direct BLU	Direct BLU
	Brightness (cd/m²)	400	400	240
BROADCASTING SYSTEM	Digital	• (ATSC / Clear QAM / VSB)	• (ATSC / Clear QAM / VSB)	• (ATSC / Clear QAM / VSB)
VIDEO	HDR / HDR Dolby Vision	-	-	-
AUDIO	Audio Output	10W + 10W	10W + 10W	5W + 5W
	Speaker System	2.0 ch	2.0 ch	2.0 ch
SUPERSIGN SW COMPATIBILITY		Control and Monitoring Software (Control)		
HOSPITALITY FEATURES		USB Cloning, WOL, SNMP, Diagnostics(USB), SI Compatible(TVLink Interactive), HTNG-CEC(1.4), HDMI-CEC(1.4), Multi IR Code, Hotel Mode / PDM / Installer Menu, Welcome Video / Screen, External Speaker Out, RJP Compatibility, Auto Off / Sleep Timer, Smart Energy Saving, Motion Eye Care, Chromecast Dongle Anti-theft Cover(optional), Crestron Connected® (Network Based Control), DPM, Time Scheduler		
JACK INTERFACE	Set Side	HDMI In (1.4), USB (2.0)		
	Set Rear	HDMI In (1.4), RF In, AV In, Digital Audio Out, PC Audio Input , RS-232C, RJ45, External Speaker Out		
DIMENSION (UNIT : mm)	Vesa	300 x 300	200 x 200	200 x 200
	W x H x D / Weight (with stand)	1,110 x 705 x 235 / 11.4	977 x 615 x 187 / 8.1	739 x 472 x 168 / 4.9
	W x H x D / Weight (without stand)	1,110 x 650 x 72 (81.1) / 11.3	977 x 575 x 71.7 (80.8) / 8	739 x 441 x 74.6 (84) / 4.85
	W x H x D / Weight (Shipping)	1,193 x 770 x 158 / 13.4	1,060 x 660 x 152 / 10.5	812 x 510 x 142 / 6.1
POWER (UNIT: WATTS)	Voltage, Hz	120, 50 / 60	120, 50 / 60	120, 50 / 60
	Typical	34.3	56	73
	Stand-by	41	34	24

 $<sup>\</sup>star$  Specifications are subject to change without notice, so please contact LG salesteam to verify before ordering.



www.lg.com/b2b

www.youtube.com/c/LGECommercialDisplay

www.facebook.com/LGInformationDisplay

mww.linkedin.com/company/LGInformationDisplay

LG may make changes to specifications and product descriptions without notice. Copyright @ 2019 LG Electronics Inc. All rights reserved. "LG Life's Good" is a registered trademark of LG Corp.

The names of products and brands mentioned here may be the trademarks of their respective owners.

