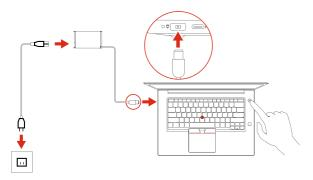
Think Pad P1 Gen 3/X1 Extreme Gen 3

Setup Guide

Initial Setup



Features



Easy control

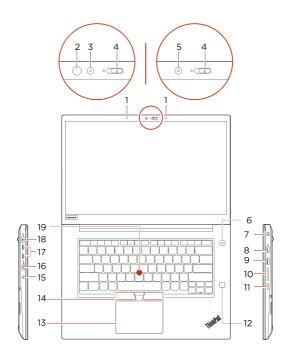


https://support.lenovo.com/us/en/videos/vid500145

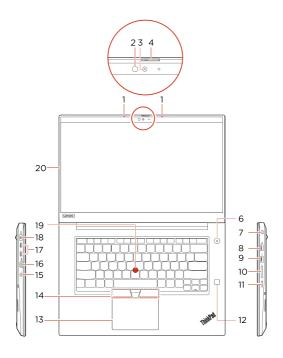


Overview

For non-touch model



For touch model



- 1. Microphones
- * 2. Infrared LED
- * 3. Camera with IR function
- * 4. ThinkShutter
- *5 Camera
 - 6. Power button
 - 7. Security-lock slot
 - 8. Always On USB 3.2 connector Gen 1
 - 9. USB 3.2 connector Gen 1

Warranty Guide for accessing the User Guide.

- 10. Media-card slot
- Read the statement on USB transfer rate in the User Guide. Refer to the Safety and

- * 11. Nano-SIM-card tray
 - 12. Fingerprint reader
- 13. Trackpad
- 14 TrackPoint® buttons
- 15. Audio connector
- 16. HDMI[™] connector
- 17. ThunderboltTM 3 connectors (USB- C^{TM})
- 18. Power connector
- 19. TrackPoint pointing stick
- 20. Multi-touch screen

^{*} For selected models I For visse modeller I Tietyissä malleissa I For utvalgte modeller I Vissa modeller

Additional information

Yderligere oplysninger I Lisätietoja I Ytterligere informasjon I Ytterligare information

Specific absorption rate (SAR)

YOUR DEVICE MEETS INTERNATIONAL GUIDELINES FOR EXPOSURE TO RADIO WAVES.

Your device is designed not to exceed the limits for exposure to radio waves (radio frequency electromagnetic fields) recommended by ICNIRP international guidelines.

Item	Body-worn SAR	Limb SAR
10g SAR limit	2 W/kg	4 W/kg
Maximum SAR with 0 mm separation distance	0.967 W/kg	2.512 W/kg

To limit exposure from radio waves, use the device under good radio signal conditions and keep the antennas furthest from your body and that of other people. Pregnant women should keep the antennas away from their stomach and adolescences away from their lower abdomen. Wearers of electronic implant devices (pacemakers, insulin pumps, neurostimulators, etc.) should maintain a distance greater than 15 centimeters between the radio device and the implant device. Obey all local restrictions when using your device in public areas, such as hospitals, airplanes, or schools.

For more information, go to https://support.lenovo.com/us/en/solutions/sar.

European Union — compliance with the Radio Equipment Directive

Hereby, Lenovo (Singapore) Pte. Ltd., declares that the radio equipment type ThinkPad P1 Gen 3 and

ThinkPad X1 Extreme Gen 3 are in compliance with Directive 2014/53/EU.

The full text of the system EU declaration of conformity is available at the following Internet address:

https://www.lenovo.com/us/en/compliance/eudoc

This radio equipment operates with the following frequency bands and maximum radio-frequency power:

Technology	Frequency band [MHz]	Maximum transmit power
WLAN 802.11b/g/n/ax	2400 - 2483.5	< 20 dBm
WLAN 802.11a/n/ac/ax	5150 - 5725	< 23 dBm
WLAN 802.11a/n/ac/ax	5725 - 5875	< 13.98 dBm
Bluetooth BR/EDR/LE	2400 - 2483.5	< 20 dBm
WWAN UMTS	1/8	< 24.5 dBm
WWAN LTE	1/3/7/8/20/28	< 24 dBm
WWAN LTE	38/40/42	< 24 dBm

Usage of all the radio devices is limited to indoor in the band 5150 MHz to 5350 MHz (channels 36, 40, 44, 48, 52, 56, 60, 64).



First Edition (August 2020)

© Copyright Lenovo 2020.

LIMITED AND RESTRICTED RIGHTS NOTICE: If data or software is delivered pursuant to a General Services Administration "GSA" contract, use, reproduction, or disclosure is subject to restrictions set forth in Contract No. GS-35F-05925.

Reduce I Reuse I Recycle

